

# Super Store Sales Dashboard



Central

East

South

West

Sales

1.6M

Quantity

22K

Profit

175K

Avg Delivery Days

10

Sales by Ship Mode

Standar...

0.33M

Second ...

0.11M

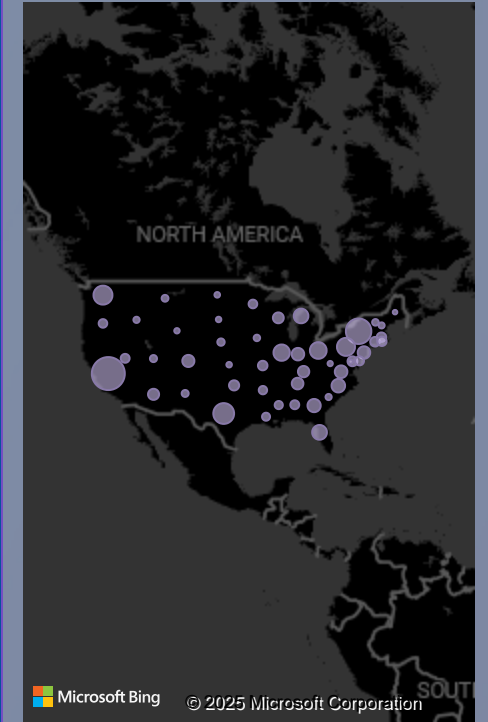
First Class

0.08M

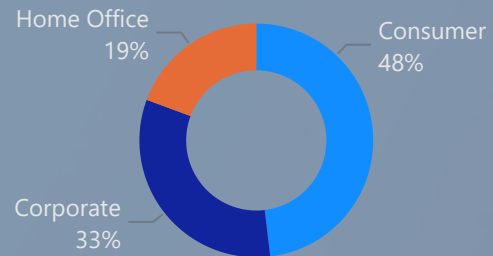
Same Day

0.03M

Sum of Sales and Sum of Profit by State

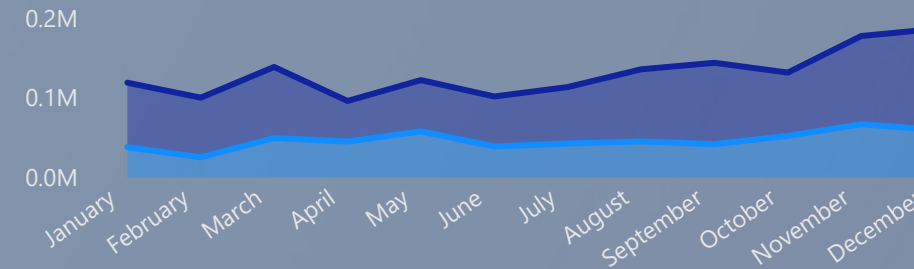


Sum of Sales by Segment

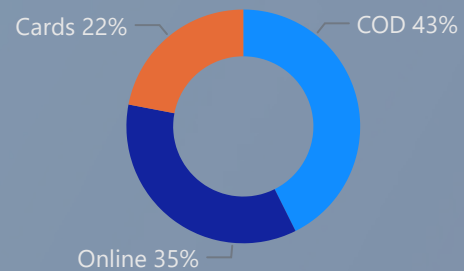


Monthly Sales By YoY

Year ● 2019 ● 2020

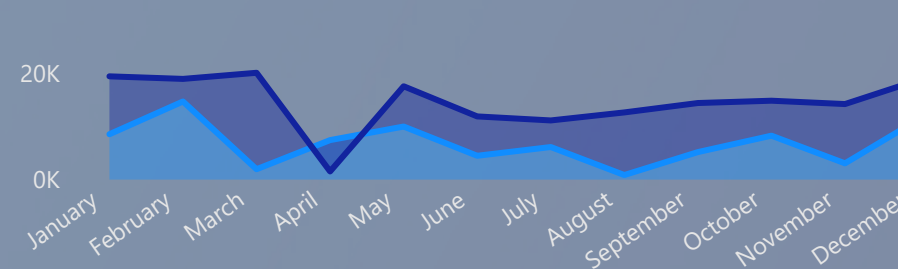


Sum of Sales by Payment Mode



Monthly Profit By YoY

Year ● 2019 ● 2020



Sales by Category

Office Su...

0.64M

Technolo...

0.47M

Furniture

0.45M

Sales by Sub Category

Phones

0.20M

Chairs

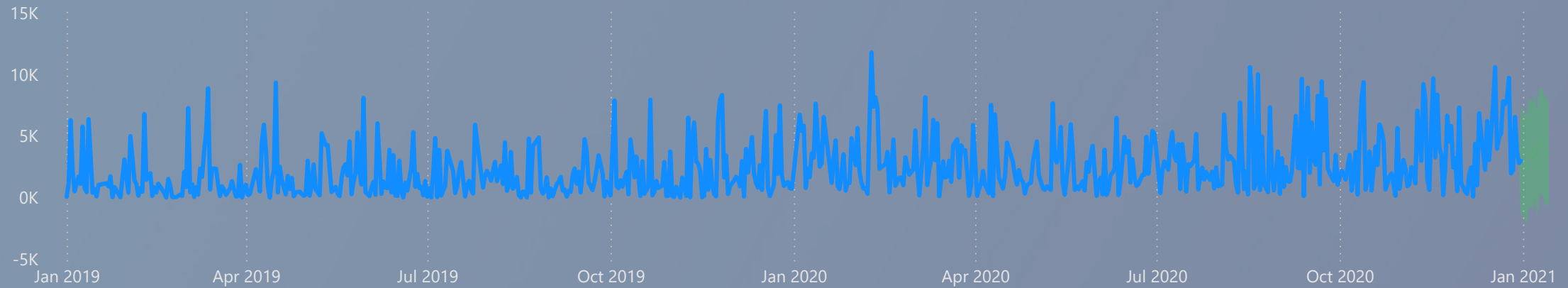
0.18M

Binders

0.17M

# Super Store Sales Forecasting

Sum of Sales by Order Date



Sum of Sales by Order Date

