

Super Store Sales Dashboard

Region

Central

East

South

West

341.0...

Sum of Sales

341.0...

Sum of Sales

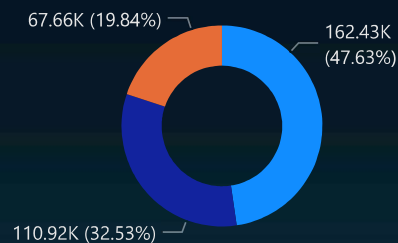
5239

Sum of Quantity

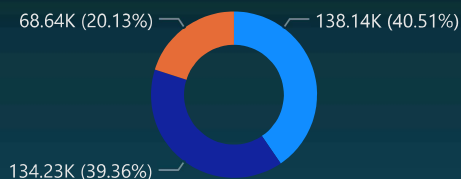
27.45K

Sum of Profit

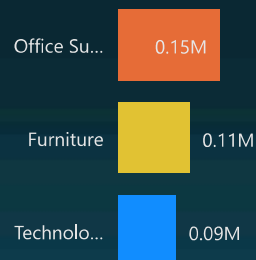
Sum of Sales by Segment



Sum of Sales by Payment Mode

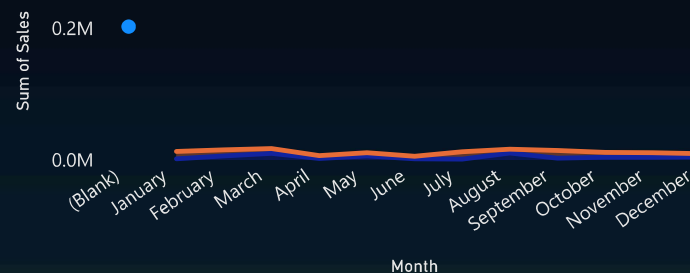


Sales by Category



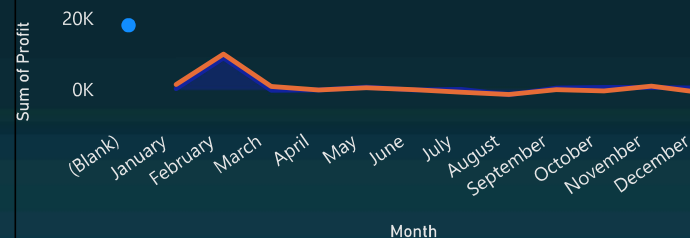
Sum of Sales by Month and Year

Year (Blank) 2019 2020



Sum of Profit by Month and Year

Year (Blank) 2019 2020



Sales by SubCategory



Sales by SubCategory

