





Mobile UI

LOGIN Form

10:07   23% 







Login to Continue

Enter Registered Mobile No.


Next

☒ I have read and agree to the [Terms of Use](#)



<  |||

10:08   23% 

Your Registered Mobile No is


8199040034  Modify

OTP sent to your registered Mobile No

 Get OTP on Call  Resend?

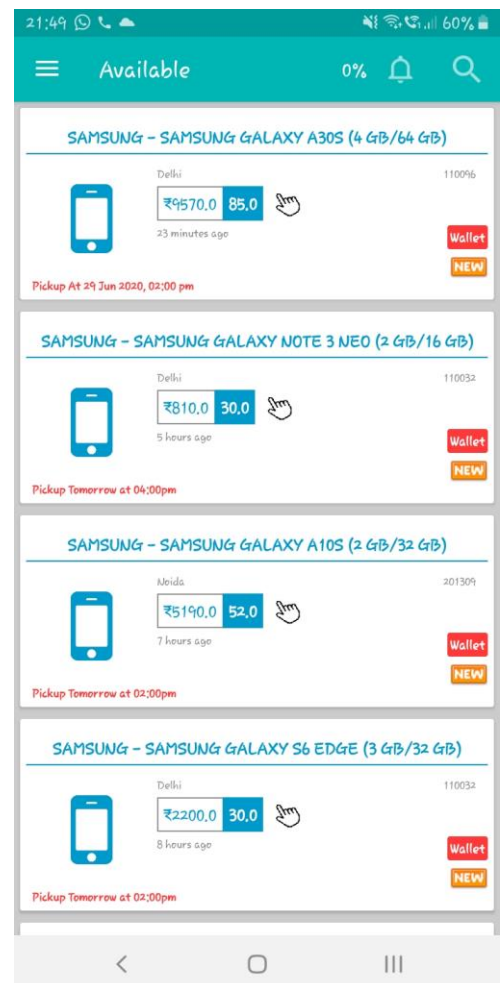
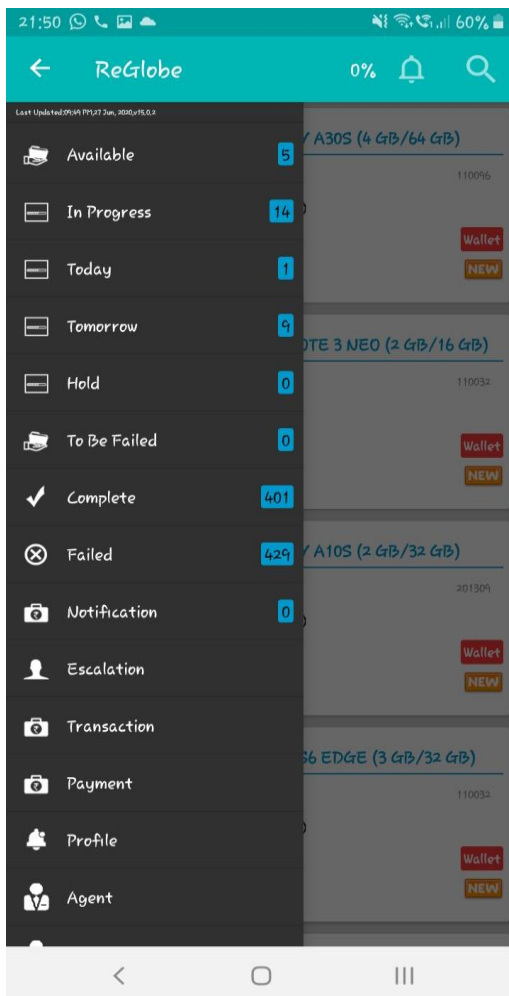
Enter OTP

Wait for - 00:08

<  |||

After the login the dashboard Contain This Navbar

Available



On the Dashboard First Component Is **Available**

> In Which All the Phone or Device List That is picked.

> A Particular Card Contains The Specific Detail Of Device.

After Click The Particular Device From Available


21:50

MPMLG2113559

×

Service No:MPMLG2113559

Samsung - Samsung Galaxy A30s (4 GB/64 GB)



CATEGORY
samsungapple_mobile
CONDITION
NA

₹9570.0

85.0

✎

Wallet

SUMMARY

LOCATION
NA - 110096
PICKUP TIME
29 Jun 2020, 02:00 pm

SCREEN CONDITION

Screen Touch Calibration	Working
Screen Display Spot	No Spot On Screen
Screen Display Lines	No Line On Screen
Screen Physical Condition	Excellent

FUNCTIONAL PROBLEMS

Front Camera	Front Camera Working
Back Camera	Back Camera Working
Wifi	Wifi Working
Volume Button	Volume Button Working

21:50

MPMLG2113559

×

Service No:MPMLG2113559

FUNCTIONAL PROBLEMS

Front Camera	Front Camera Working
Back Camera	Back Camera Working
Wifi	Wifi Working
Volume Button	Volume Button Working
Battery	Battery is Working Fine
Speaker	Speaker is Working Fine
Finger Touch Sensor	Finger Touch Sensor working
Charging Port	Charging Port Working
Power Button	Power Button Working
Face Sensor	Face Sensor Working
Audio IC	Audio IC Working

DO YOU HAVE THE FOLLOWING?

Earphones	Earphones not required/not available
Valid Bill	Valid Bill Available
Charger	Charger Available
Box	Box Available

MOBILE AGE

Mobile Age	3 to 6 Months
------------	---------------

> On Click Of The Particular Device the Screen Is open With All the Detail Of Device.

> In Bottom below in same Available detail Person Have to Accept The Deal TO use the captcha And Click On Accept Button.

21:50

60%

MPMLG2113559

×

Service No:MPMLG2113559

↺

Valid Bill	Valid Bill Available
Charger	Charger Available
Box	Box Available

MOBILE AGE

Mobile Age	3 to 6 Months
------------	---------------

IS YOUR MOBILE UNDER WARRANTY?

Mobile Warranty	Yes
-----------------	-----

PHONE'S OVERALL CONDITION

SIM (Network)	Sim Working
Physical Condition (Scratch)	No Scratches
Physical Condition (Dent)	No Dents
Physical Condition (Panel)	NO Defect in Panel
Physical Condition (Bent)	Phone not Bent

ACCEPT DEAL








Please enter following captcha to accept deal, Once you accept deal, 85 credits will be deducted from your account.

3 + 5 = _____

ACCEPT

In Progress

Second Component Is In Progress

21:50 R 60%	
In Progress 0% 🔔 🔍	
ONEPLUS - ONEPLUS 6 (6 GB/64 GB)	
	Sahil . NA 29 Jun 2020, 10:00 am Noida 201307
₹12800.0	85.0 
AGENT ASSIGNED: murari jha Voucher	
OPPO - OPPO F7 (6 GB/128 GB)	
	Shadab alam NA 28 Jun 2020, 02:00 pm Delhi 110051
₹5020.0	50.0 
AGENT ASSIGNED: murari jha Wallet	
APPLE IPHONE - APPLE IPHONE 6 (1 GB/32 GB)	
	Sushil . NA 28 Jun 2020, 12:00 pm Delhi 110096
₹6710.0	67.0 
AGENT ASSIGNED: murari jha Wallet	
REALME - REALME X (8 GB/128 GB)	
	Dipankar Rai NA 1 Jul 2020, 10:00 am Delhi 110096

.....

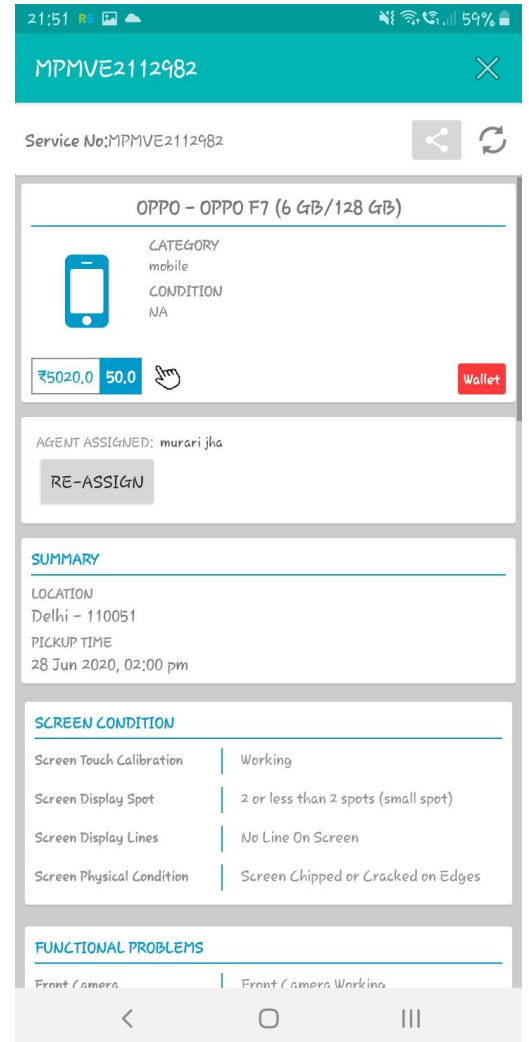

.....

.....

.....

Today


Third Component Is Today



- > In this detail the device is shown of particular which they have to pick.
- > All the detail of Device is shown same as previous component show.

Hold


Fourth Component Is **Hold**.



> In This The show the device which is on hold Not complete the task on particular assign

To Be Failed

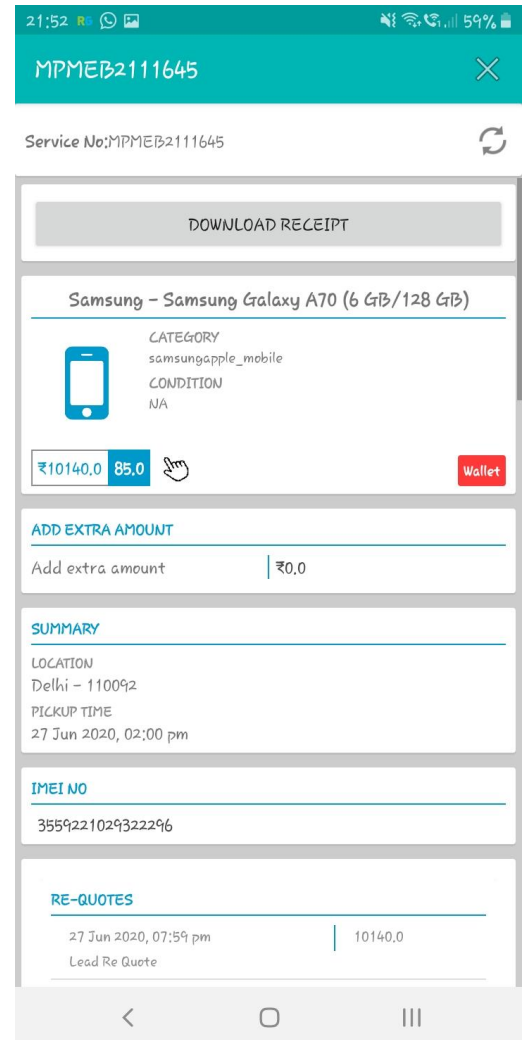
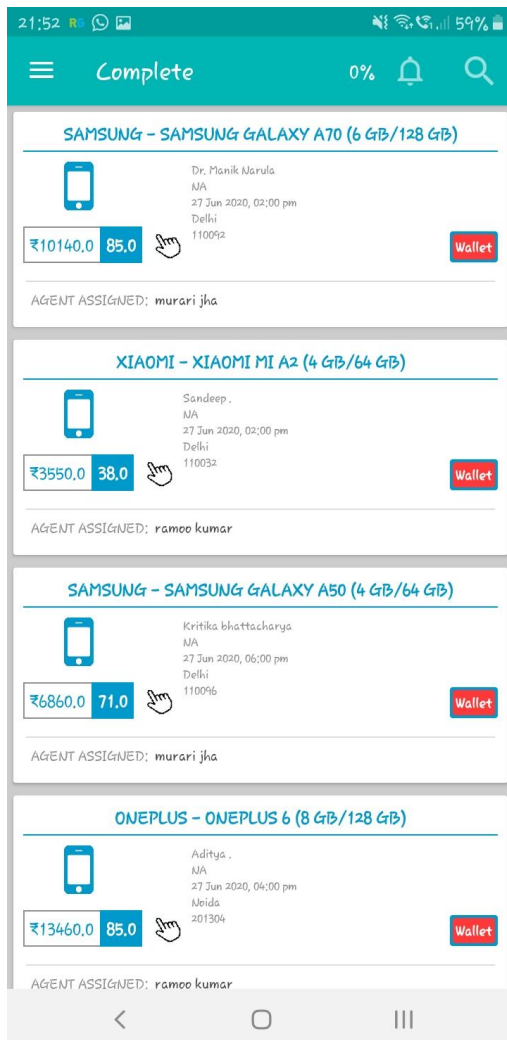
Fifth Component Is **To Be Failed**.



> In this Component Those Device or Task Is included which is failed

Complete


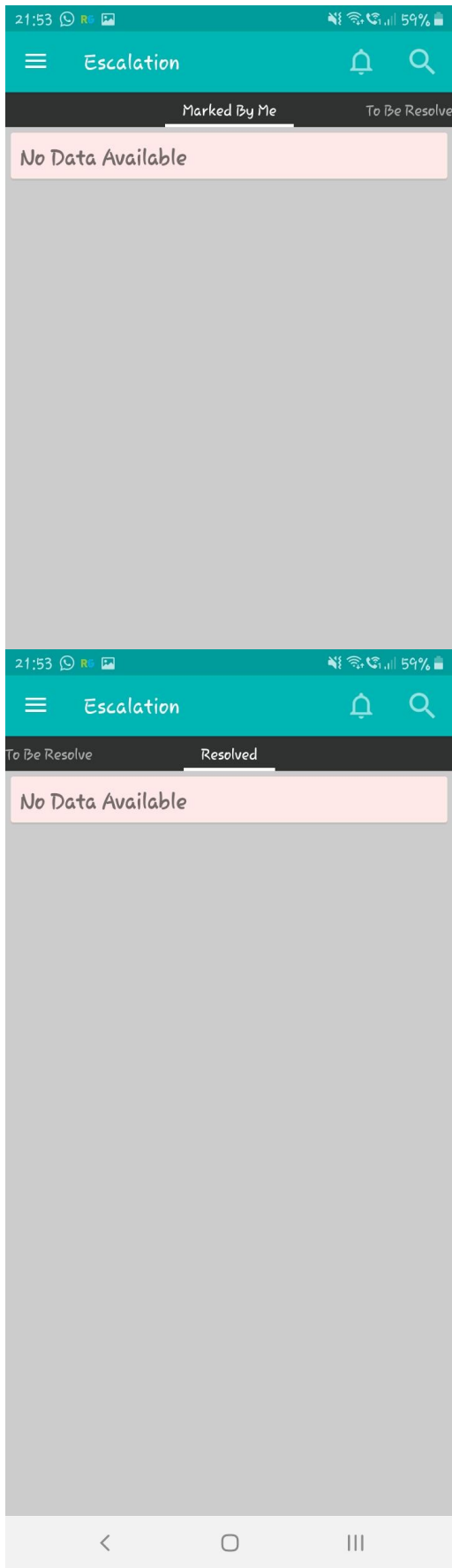
Sixth Component Is **Complete**.



>In This The Person Can View their complete Task in cards form Of particular Device.
>When Click on Particular Device it show all the Detail Where a Download Receipt button is their so a person Can Easily Download that.

Escalation

Seventh Component Is **Escalation**.

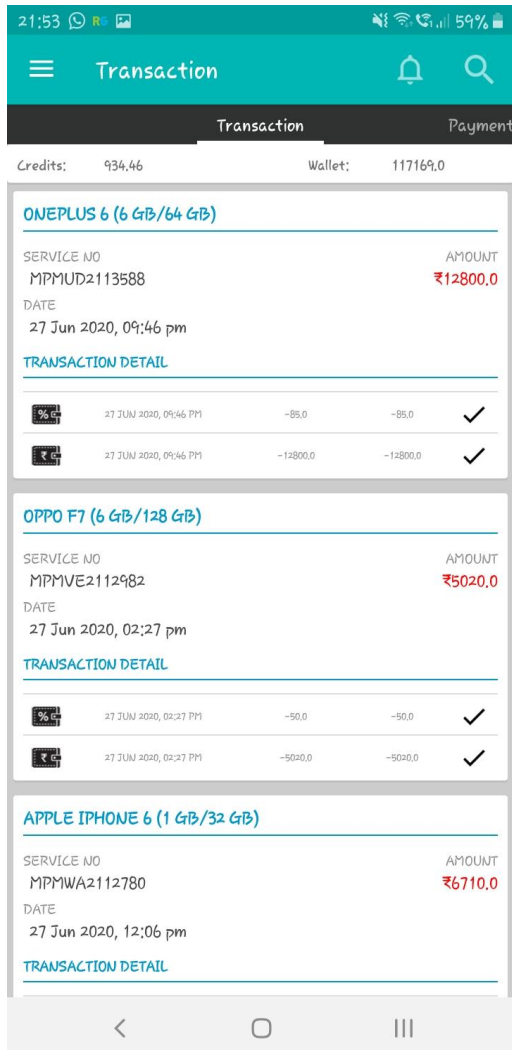


- > In this 3 Tab Navigator is present
 - >Marked by me
 - >To Be Resolve
 - >Resolved

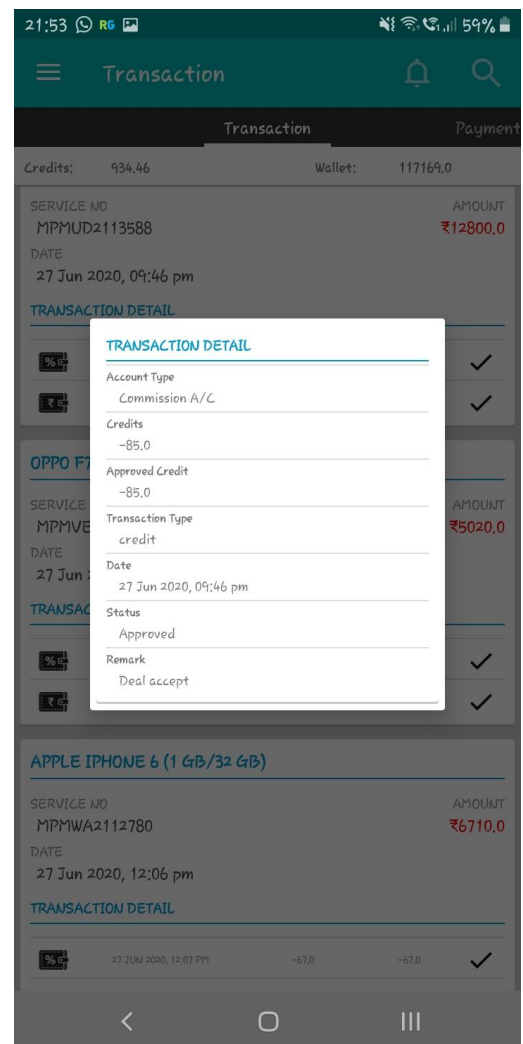
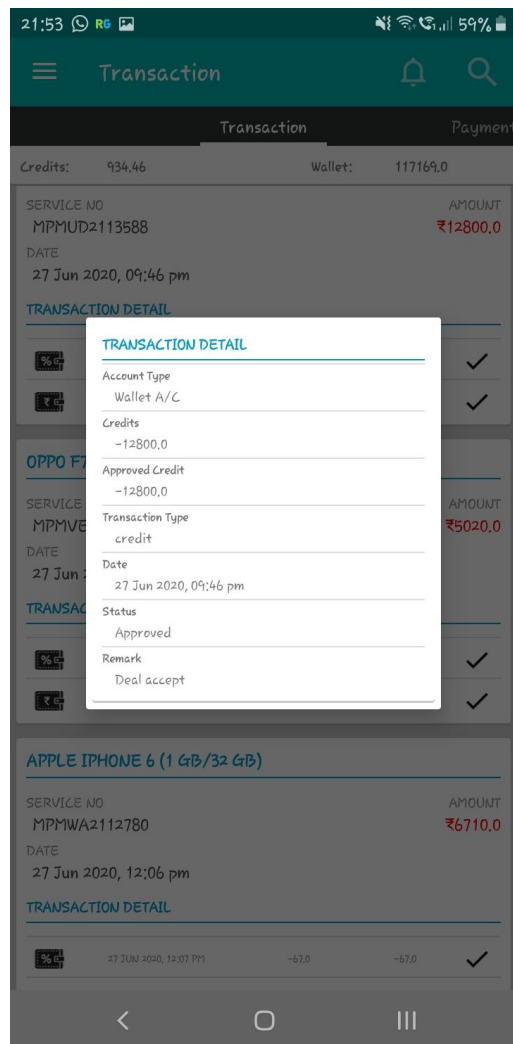
Comment For Escalation: **This is rejected component**

Transaction

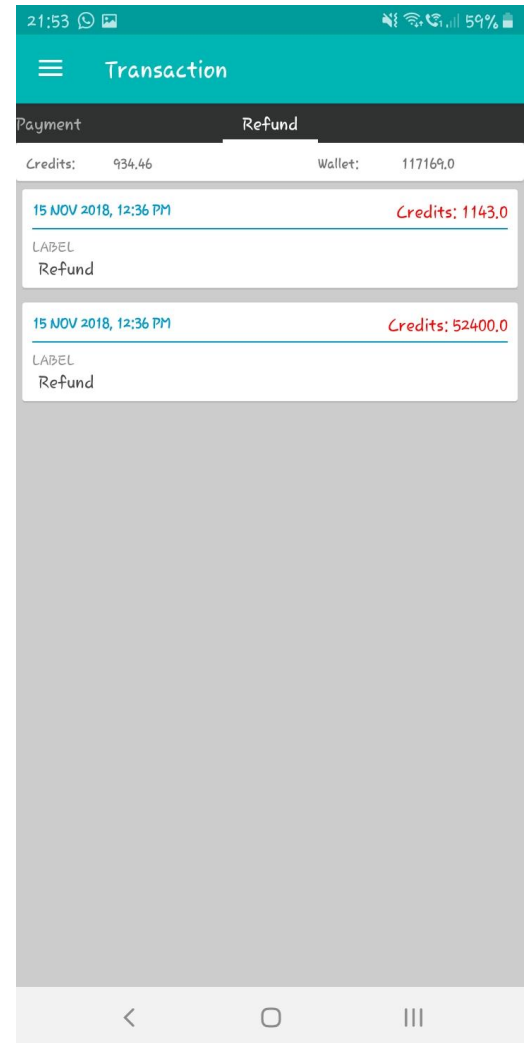
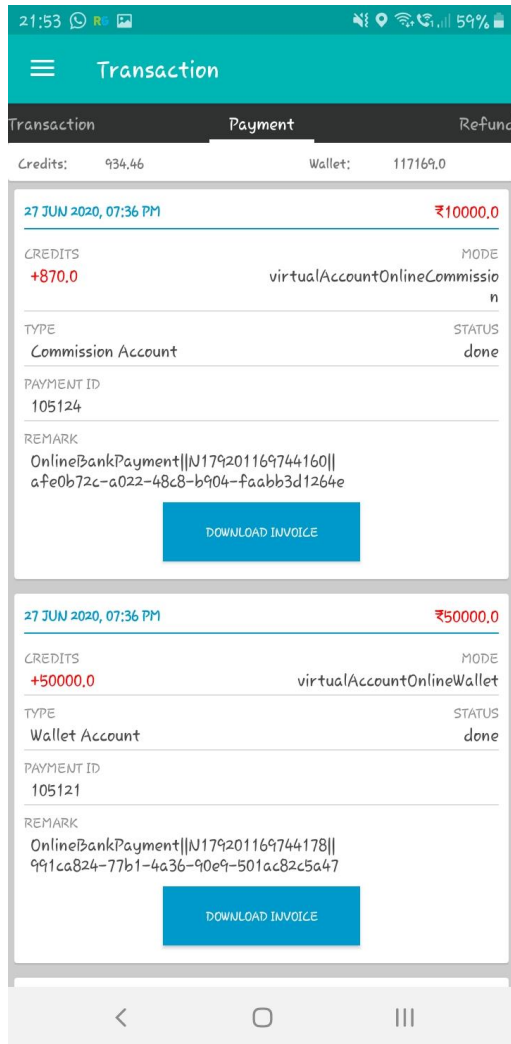
Eighth Component Is Transaction.



- > All the Transaction is shown in this Component
- > Which Show the Details With Amount
- > It Also present the 3 tab Navigator
 - > Transaction
 - > Paymet
 - > Refund



- > In This the two Transaction is display
 1. Wallet A/c
 2. Commission A/c
- > it shows the basic details of the transaction.

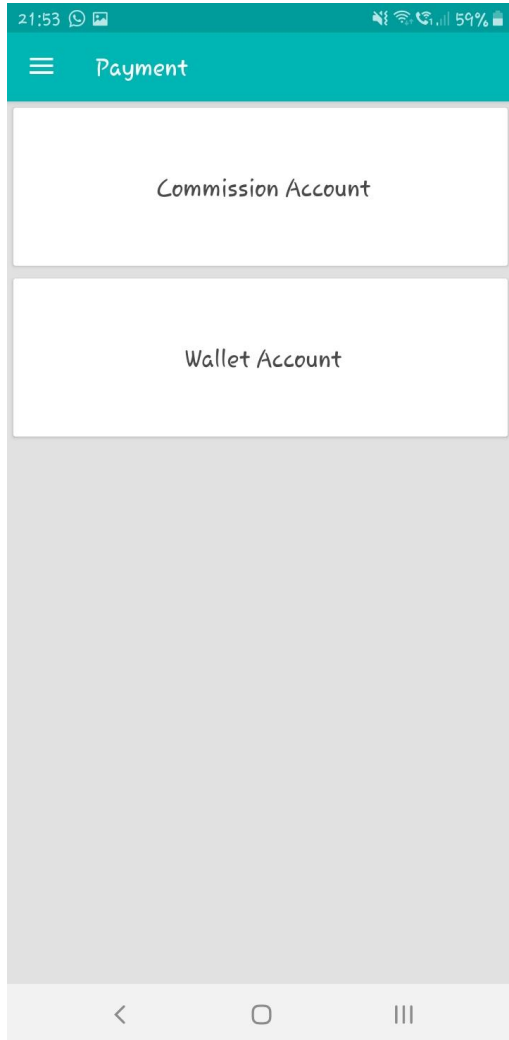


> In Payment Tab there Is Download Invoice Button from which person can easily download the invoice .

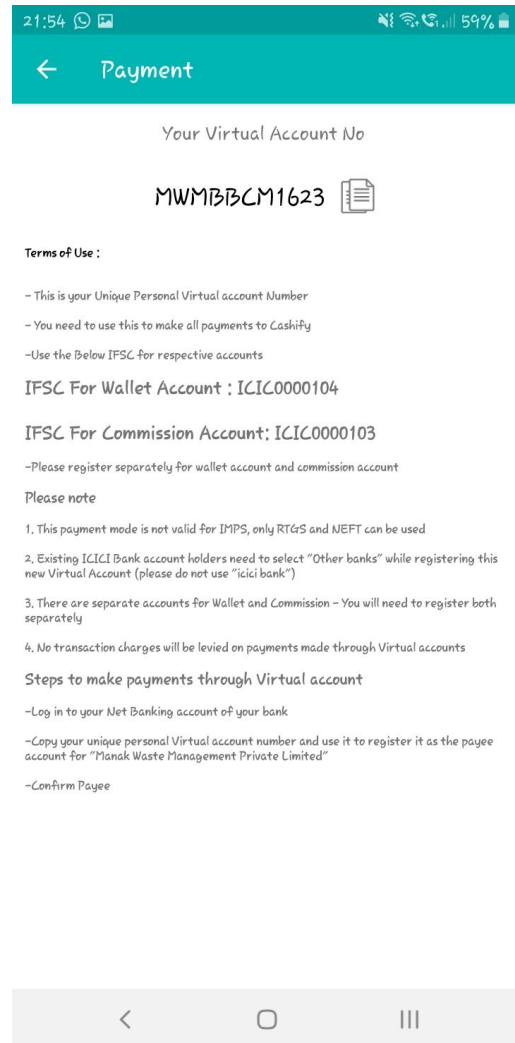
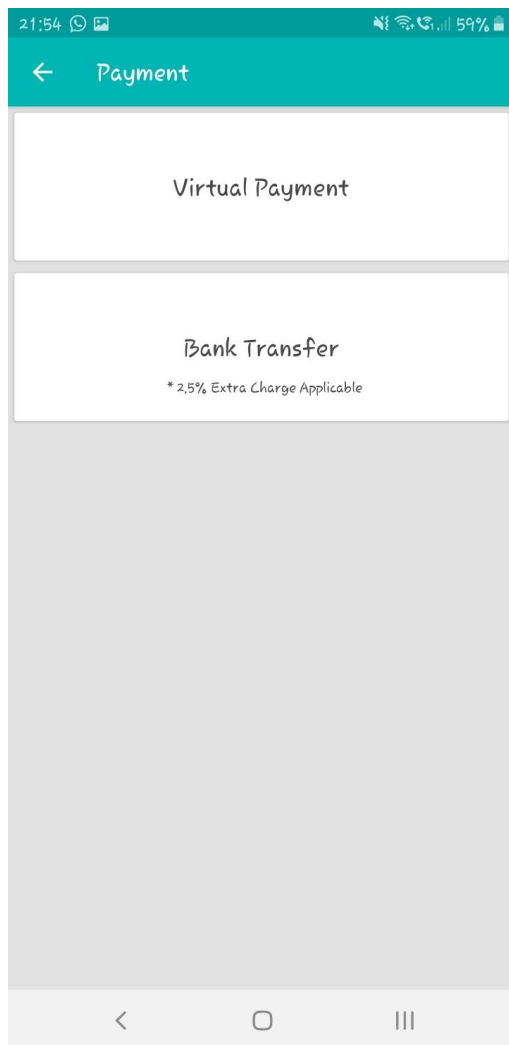
> the other tab Is refund In which show the label of refund

Payment

Ninth Component Is **Payment**.



- > In Which 2 type of payment is present
 - > Commission Account
 - > Wallet Account



In Commission Account

- > Further divided into Virtual Payment
- > Bank Transfer

For Virtual Payment

- > there is button is for copy the Account number
- > Terms and condition is shown as well

21:54

← Payment

Enter Amount

PAY ONLINE

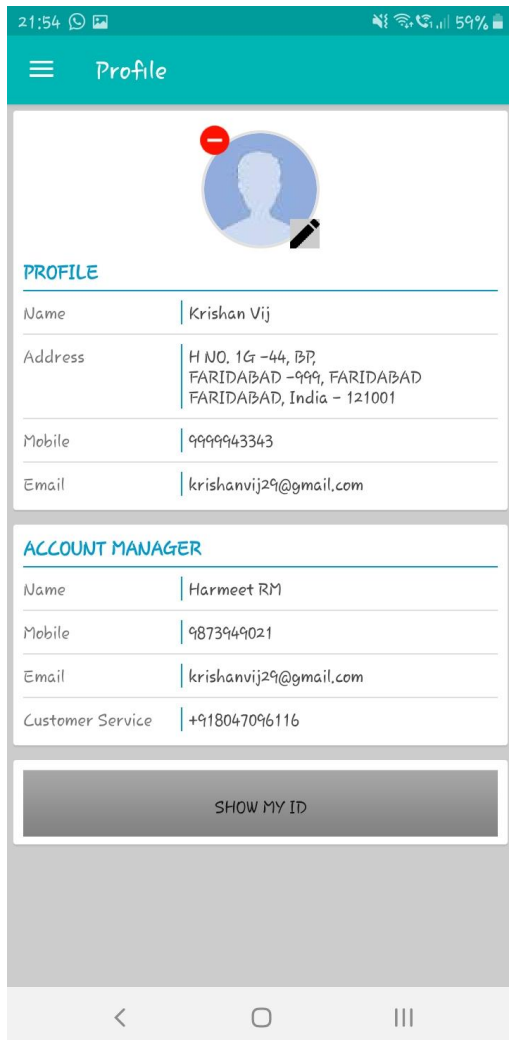
Terms of Use :

< ○ |||

> Bank Transfer their is field in which perso have to entry the amount and click on pay online.

Profile

Tenth Component Is **Profile**.

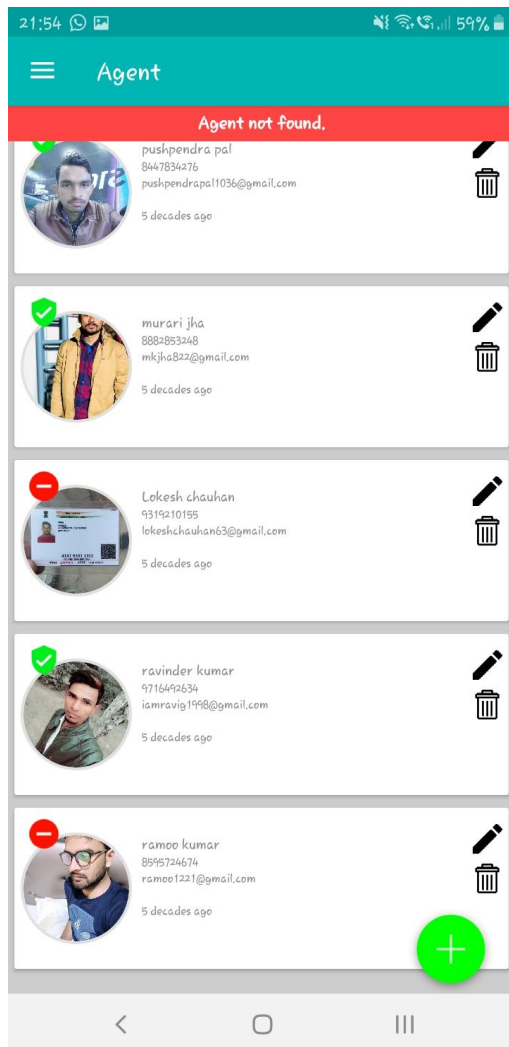


>In this Component User Can Change their Profile on click of change button.

> In this If person want to show their Id They can show that with they help of Show my id Button.

Agent

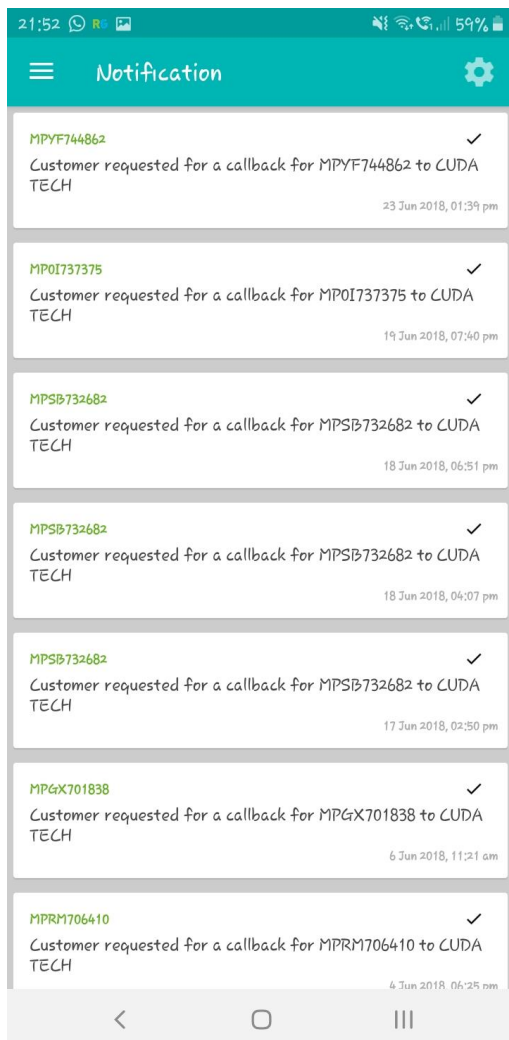
Eleventh Component Is **Agent** .



In This Component Profile of other is shown.

Notification

Twelveth Component Is Notification .



All the notification is is shown their and as well at top each component
And on notification their is the setting button which redirect to the phone
setting of the ringtone

Filter

21:52 59%

← Filter

Service No

Mobile

Brand

IMEI

Category

Slot

Date Sort ☐ ASC ☐ DESC

Assigned Agent ☐ Yes ☐ No ☐ Both

From to

Search

< ○ |||

person can filter the data from use in this form .

Logout

In Last There Is A logout button which performs the logout function.