

COMPREHENSIVE ANALYSIS OF CAR PRICES: OWNERSHIP, MILEAGE, AND LOCATION

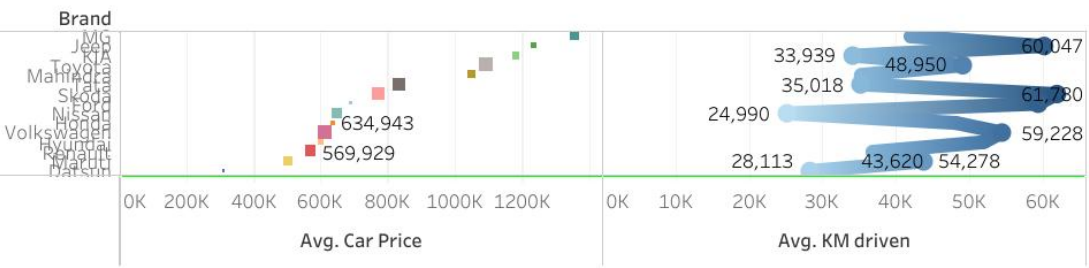
Impact of Ownership Type, Mileage, and Location on Car Prices

2nd 62,433 Chhatarpur	2nd 54,783 KW Delhi 6	2nd 48,673 Sector-18	2nd 39,296 Metro	3rd 67,602 Parsvnath City Mall	3rd 61,997 M3M Urbana, Golf Course Ext., ...	3rd 52,291 Metro Walk, Rohini, New Delhi
2nd 58,178 M3M Urbana, Golf	2nd 51,160 GIP Mall	2nd 45,573 Parsvnath City	2nd 37,954 Spaze			
1st 49,550 GIP Mall	1st 44,582 Chhatarpur	1st 42,297 KW Delhi 6	1st	1st	3rd 48,575	3rd 41,772 GIP Mall
1st 45,047	1st 43,946	1st 40,681			3rd 46,917	
					4th	

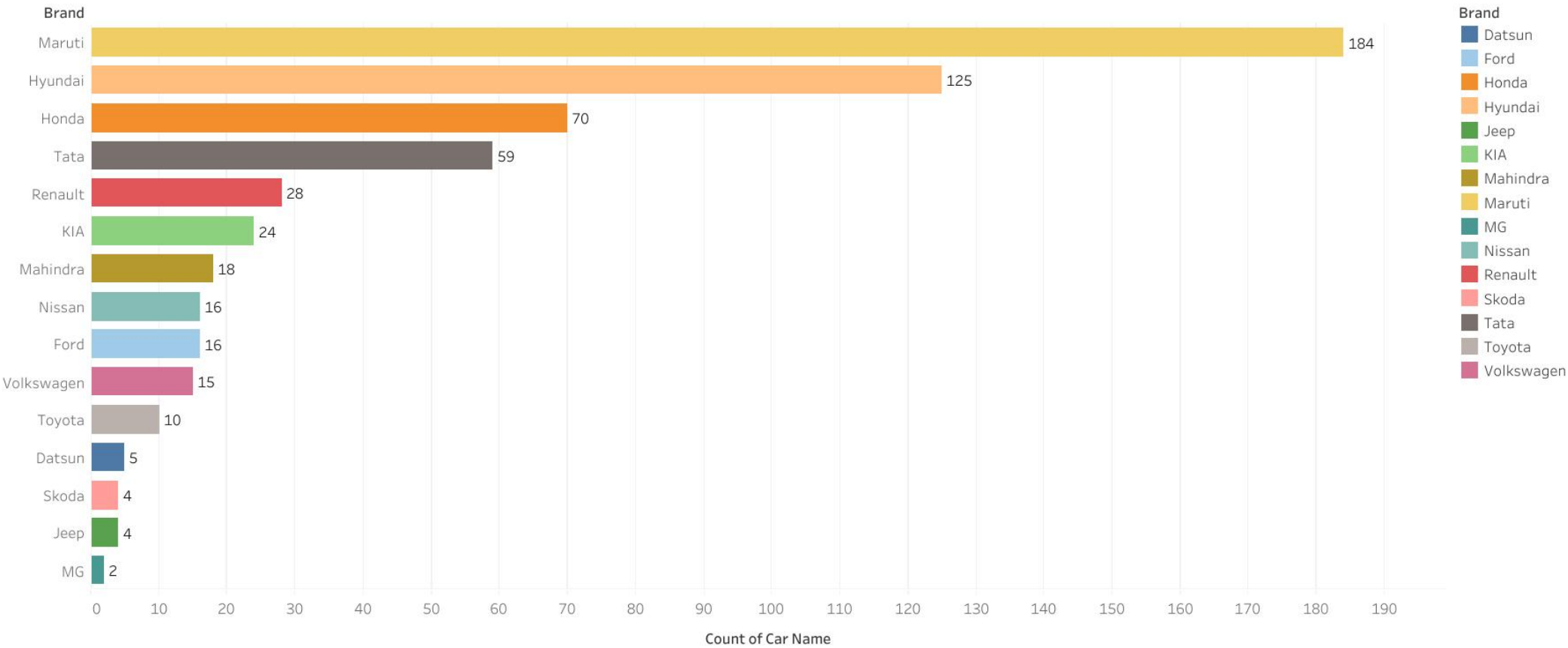
PRICE DEPRICIATION BY OWNERSHIP TYPE



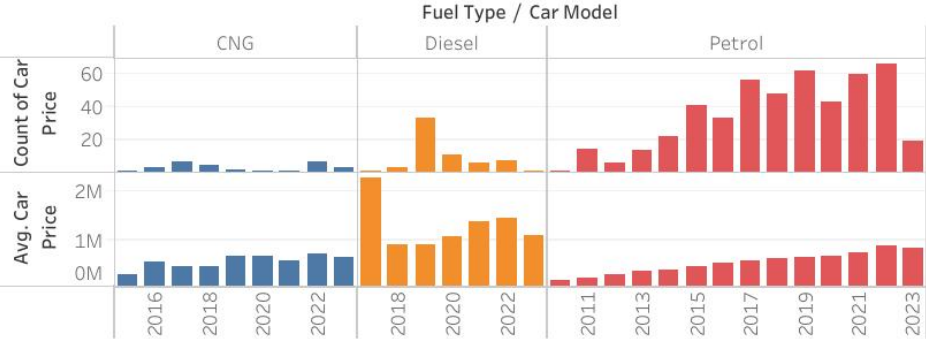
CORRELATION BETWEEN AVERAGE CAR PRICE AND MILEAGE



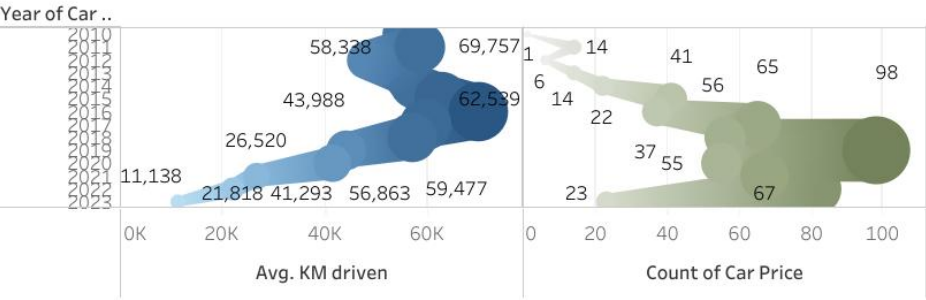
Brand Distribution



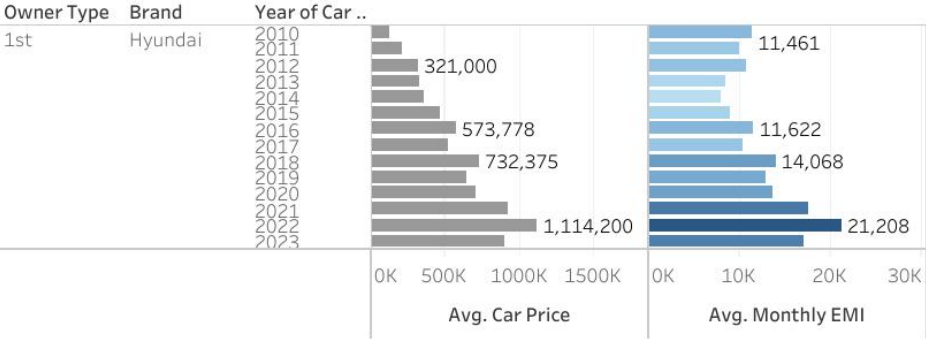
Fuel type analysis-count of stock



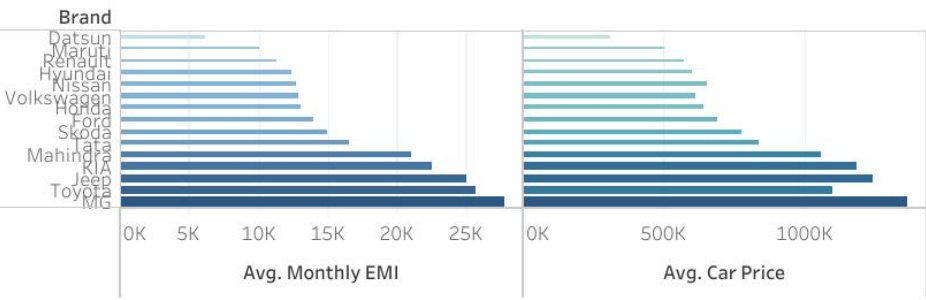
Car-Trend ANALYSIS(Year-KM driven-Customer BEHAVIOUR RELATION)



Car-Price Monthly EMI



EMI AFFORDABILITY (AVG MONTHLY EMI-AVG CAR PRICE)



COMPREHENSIVE ANALYSIS OF CAR PRICES: OWNERSHIP, MILEAGE, AND LOCATION

Impact of Ownership Type, Mileage, and Location on Car Prices

1st 43,946 Spaze Platinum, Sohna Road, Gu...	1st 40,681 Parsvnath City Mall	1st 40,304 Metro Walk, Rohini, New Delhi	2nd 37,954 Spaze Platinum, Sohna Road, Gu...	2nd 45,573 Parsvnath City Mall	2nd 39,296 Metro Walk, Rohini, New	3rd 67,602 Parsvnath City Mall	3rd 52,291 Metro Walk, Rohini,
1st 44,582 Chhatarpur	1st 45,047 Sector-18	1st 42,297 KW Delhi 6	2nd 51,160 GIP Mall	2nd 58,178 M3M Urbana, Golf	2nd 62,433	3rd 48,575	3rd 61,997 M3M Urbana,
1st 36,951 M3M Urbana,	1st 49,550		2nd 48,673 Sector-18	2nd		3rd 46,917	3rd 41,772

PRICE DEPRICIATION BY OWNERSHIP TYPE



CORRELATION BETWEEN AVERAGE CAR PRICE AND MILEAGE

