

Sales Analysis | Amazon Products

\$2.18M

YTD Sale

\$811.1K

QTR Sale

27.75K

YTD Product Sold

19.42M

Year 2 Review

FILTER

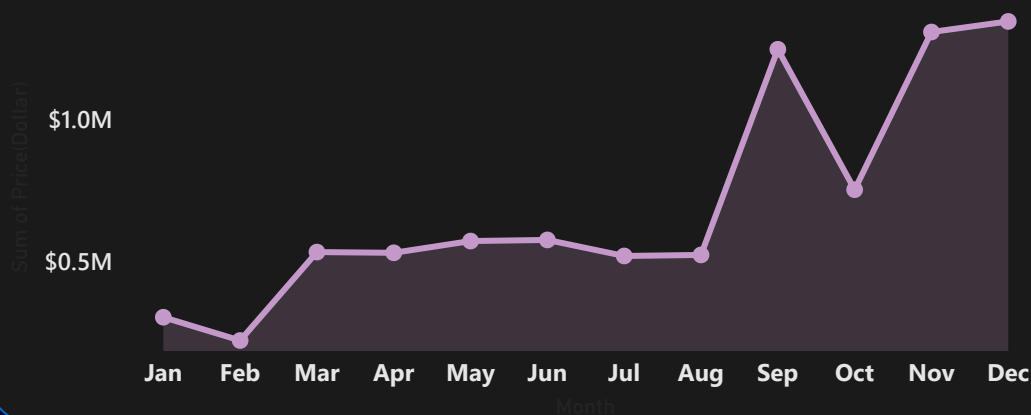
Product Cate...

All

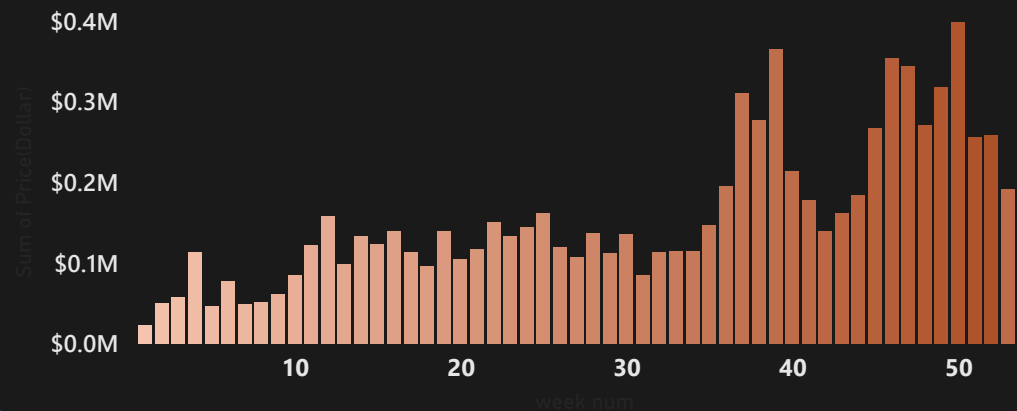
Quarter

All

Sales by Month



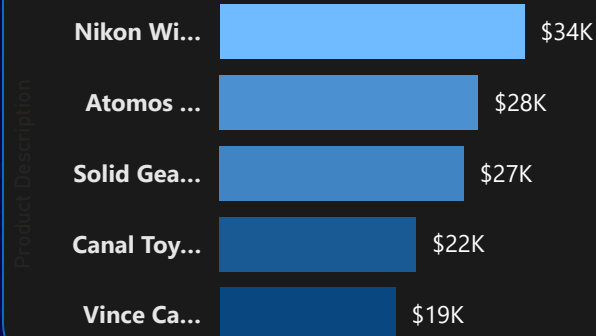
Sales by Week



Sales by Product Category

Product Category	YTD Sale	QTR Sale	%YTD Sale
Men Shoes	\$9,40,266.00	\$3,25,090.0	43.18%
Camera	\$4,92,521.00	\$1,88,381.0	22.62%
Men Clothes	\$3,57,644.00	\$1,36,700.0	16.42%
Car Accessories	\$2,37,290.00	\$91,359.0	10.90%
Toys	\$1,10,839.00	\$30,382.0	5.09%
Total	\$21,77,738.00	\$8,11,090.0	100.00%

Top 5 Products by Year Sales



Top 5 Products by Year Reviews

