

bigbasket

Har Din Sasta

\$5.04M

TOTAL SALES



3.9

AVG RATING



\$268

AVG SALES

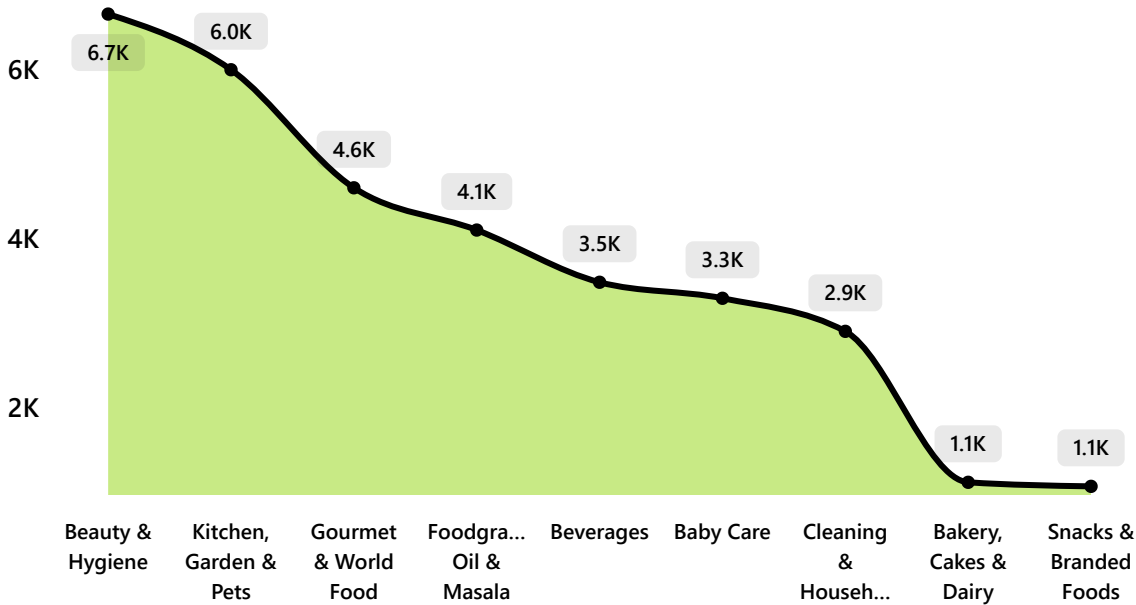


18840.0

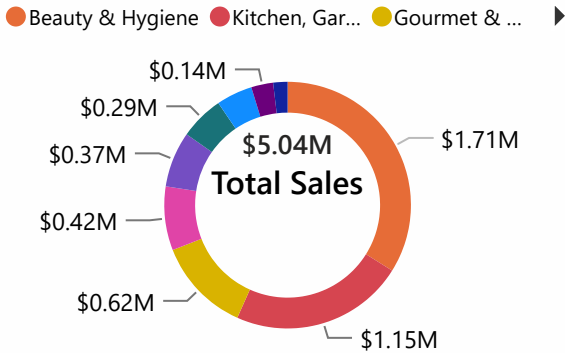
NO OF ITEMS



Maximum Sale price by category



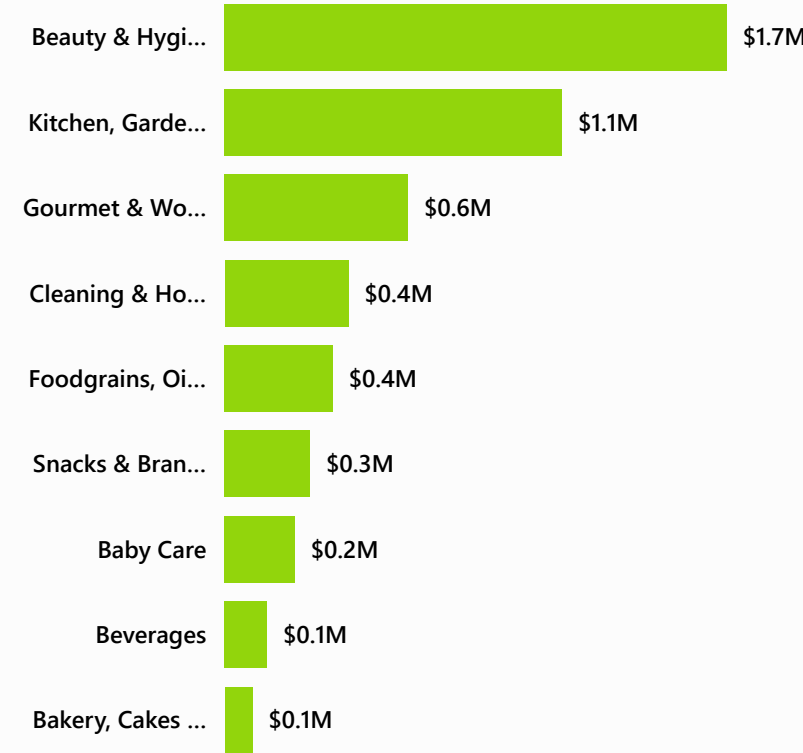
Product Category



Total Sales by category



Product Category



| Category | Total Sales | No of Items | Avg Sales | Avg Rating |
|--------------------------|-------------|-------------|-----------|------------|
| Baby Care | \$238.93K | 495.0 | \$483 | 4.0 |
| Bakery, Cakes & Dairy | \$94.71K | 665.0 | \$142 | 3.9 |
| Beauty & Hygiene | \$1,709.84K | 5460.0 | \$313 | 3.9 |
| Beverages | \$144.99K | 630.0 | \$230 | 4.1 |
| Cleaning & Household | \$421.88K | 2091.0 | \$202 | 4.0 |
| Foodgrains, Oil & Masala | \$367.95K | 2173.0 | \$169 | 4.1 |
| Gourmet & World Food | \$624.65K | 2364.0 | \$264 | 4.0 |
| Kitchen, Garden & Pets | \$1,148.96K | 2494.0 | \$461 | 3.7 |
| Snacks & Branded Foods | \$291.20K | 2468.0 | \$118 | 4.0 |