

Employee Data Analysis using Excel



STUDENT NAME: Bharath.M

REGISTER NO: 312201553

DEPARTMENT: Commerce

COLLEGE : Prof. Dhanapalan college of science and Management



PROJECT TITLE

Employee Performance Analysis using Excel

AGENDA

1. Problem Statement
2. Project Overview
3. End Users
4. Our Solution and Proposition
5. Dataset Description
6. Modelling Approach
7. Results and Discussion
8. Conclusion

PROBLEM STATEMENT

EMPLOYEE PERFORMAMCE REVIEW					
Employee Information:		Date			
Name:		Period Of Review			
Address:		Reviewer Title:			
Department:					
Reviewer:					
Performance Evelution	Excilent	Good	Fair	Poor	Comment
Job Knowledge					
Work Quality					
Productivity					
Technical Skill					
Work Consistency					
Attitude					
Attendance					



PROJECT OVERVIEW



visier



WHO ARE THE END USERS?



The term end user typically is the people your products or services are designed for. They are often your customers, defined as people who purchase products from you.



OUR SOLUTION AND ITS VALUE PROPOSITION



Dataset Description

Employee Performance Rating Card - Jan 2024														
EMP ID	Employee Name	Supervisor Name	Job Competence	Work Quality	Problem-Solving Skills	Professional Knowledge	Work Consistency	Teamwork and Collaboration	Leadership Abilities	Communication Skills	Initiative and Creativity	Adaptability	Score	Performance Rating
10001	Aayat Key	Glenn Fountain	✗	✗	✗	✗	✗	✗	✗	✓	✓	✓	23	2
10002	Bridie Haas	Glenn Fountain	✗	✓	✓	✗	✗	✓	✗	✓	✓	✓	65	3
10003	Xanthe Sellers	Glenn Fountain	✓	✓	✓	✓	✓	✓	✓	✗	✓	✓	93	5
10004	David Sutton	Glenn Fountain	✓	✗	✓	✗	✓	✓	✓	✓	✓	✓	71	3
10005	Patrik Glover	Glenn Fountain	✓	✓	✓	✓	✓	✓	✓	✓	✓	✓	100	5
10006	Maciej Kouma	Glenn Fountain	✓	✗	✓	✗	✓	✓	✓	✓	✓	✓	71	3
10007	Lukasz Gallagher	Glenn Fountain	✗	✗	✓	✓	✗	✓	✗	✗	✓	✓	39	2
10008	Charite Cooke	Glenn Fountain	✗	✓	✓	✗	✓	✗	✓	✗	✓	✓	63	3
10009	Betsy Cannon	Glenn Fountain	✓	✓	✗	✓	✗	✓	✗	✓	✓	✗	69	3
10010	Abigail Maynard	Glenn Fountain	✗	✓	✗	✗	✓	✓	✗	✗	✗	✗	51	3
10011	Kaylan Fitzpatrick	Glenn Fountain	✓	✓	✗	✗	✗	✗	✓	✓	✓	✓	65	3
10012	Ezra Ashton	Glenn Fountain	✗	✗	✓	✓	✓	✓	✗	✓	✓	✗	50	3
10013	Willem Person	Shayan Holder	✓	✗	✗	✓	✓	✓	✓	✓	✓	✓	73	3
10014	Elliot Sears	Shayan Holder	✗	✓	✗	✓	✗	✓	✗	✗	✗	✗	44	2
10015	Cindy Norman	Shayan Holder	✗	✓	✓	✓	✗	✓	✓	✗	✗	✗	55	3
10016	Alma Hartley	Shayla Macias	✓	✗	✓	✗	✗	✗	✗	✗	✓	✗	21	2
10017	Cristian Kaiser	Shayla Macias	✗	✓	✓	✓	✓	✗	✗	✓	✗	✗	51	3
10018	Nida Mclean	Shayla Macias	✓	✗	✓	✗	✓	✓	✓	✗	✗	✓	56	3
10019	Frank Adam	Zeeshan Willis	✗	✗	✓	✗	✗	✗	✗	✗	✓	✗	11	1
10020	Dolores Hatfield	Zeeshan Willis	✗	✓	✓	✗	✗	✓	✗	✗	✗	✗	42	2
10021	Enya Luna	Zeeshan Willis	✓	✗	✗	✓	✗	✗	✗	✓	✗	✓	30	2

THE "WOW" IN OUR SOLUTION

- ❖ Personalization.
- ❖ Offer Seamless Experiences.
- ❖ All hands on deck - Provide Great Customer Support.
- ❖ Use Augmented Reality.
- ❖ Use Gamification.
- ❖ Use Social Media.
- ❖ Support Sustainability.
- ❖ Human Connection.




Adobe Stock | #515640231



MODELLING



Results and discussion



A performance discussion is an integral part of an organization. It helps in finding potential employees and providing them with the right opportunities and skills to excel in their careers.



conclusion

An Excel-based Employee Performance Rating Card and Dashboard is very useful and adaptable tool. It can significantly enhance your performance management process.