



Course Name	Zoho Books	
College Name	Mangayarkarasi College of Arts and Science for Women Paravai, Madurai - 625002	
College Code	MKU251	
Skill Offering Id		
Project Title	Preparation And Maintenance Of ZOHO Books For Educonnec Learning Center	
Project Submitted To	Madurai Kamaraj University (Naan Mudhalvan Scheme(TNSDC))	
Year	2023	
Department	B.COM Computer Application	
Semester	6	
Group Number	4	
Total Members of the Group	4	
Group Members Details		
Name of the Member	University Register. No	Student NM ID
M.BHARATHI	C1C15858	497BCC29223ED0B95B442FD799DBBE15
R.ABINAYA	C1C15852	D148D2F4DDF8C37BB8D4C938FD67C4B2
M. MAHALAKSHMI	C1C15876	4E5D183D2459FB7A2AA4DAE77BDD5120
R.VISHNUPRIYA	C1C15914	6D405ADC3E8D3DC87534BFC3CE2E3CE2
Under the Guidance		
SPOC	Ms.P.UMADEVI	

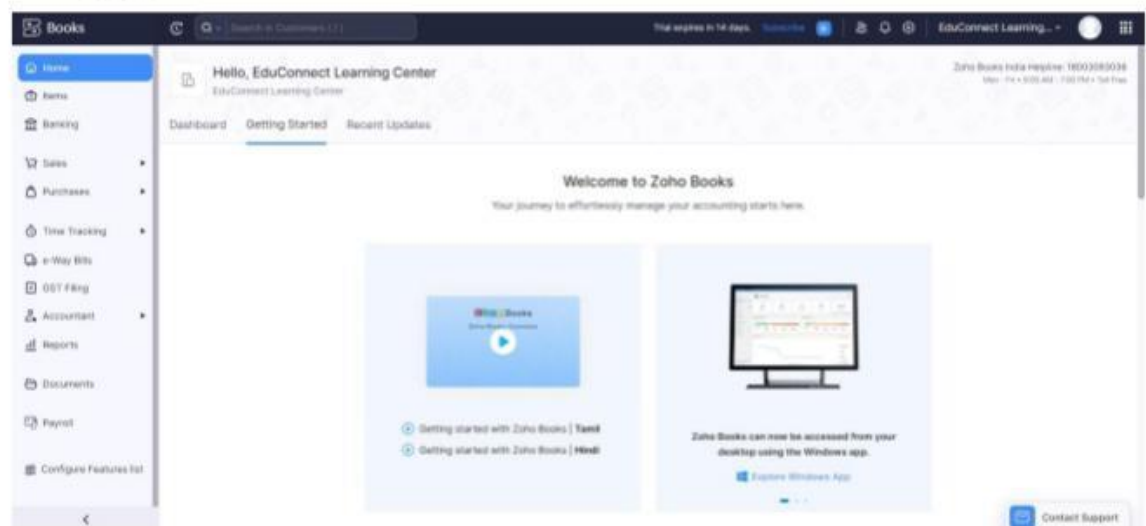
ANALYSING HOUSING PRICES IN METROPOLITAN AREAS IN INDIA

1. Introduction.

1.1 Overview

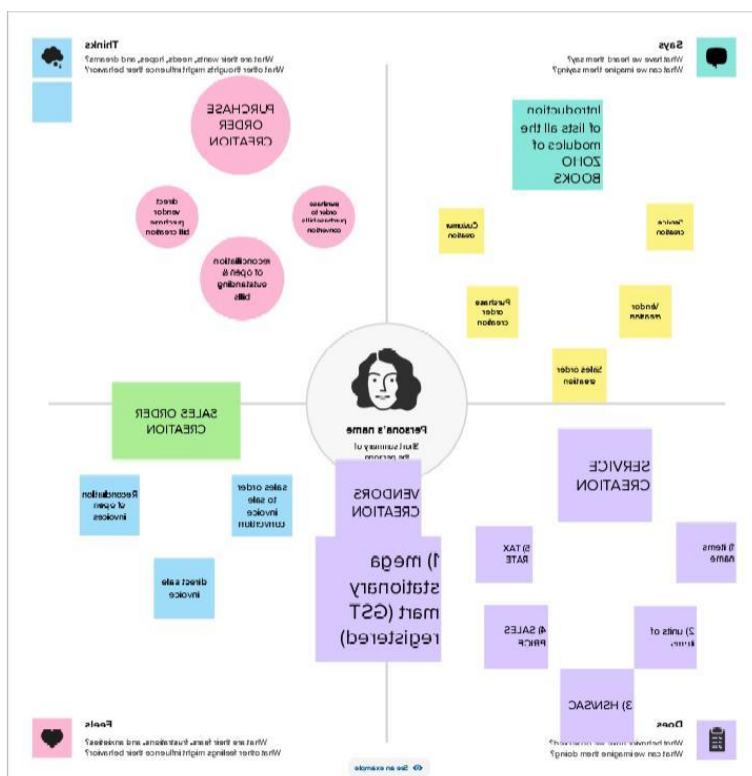
Analysing housing prices in metropolitan areas in India is a complex and multifaceted topic. Here's a brief description, Housing Prices can vary significantly across different metropolitan areas, with cities like Mumbai, Delhi, and Bangalore often having higher real estate costs compared to smaller metros. In Summary, analysing housing prices in Indian metropolitan areas involves examining the complex interplay of economic, social and policy factors that impact the real estate market, making it a vital area of study and concern for both residents and investors.

1.2 Purpose

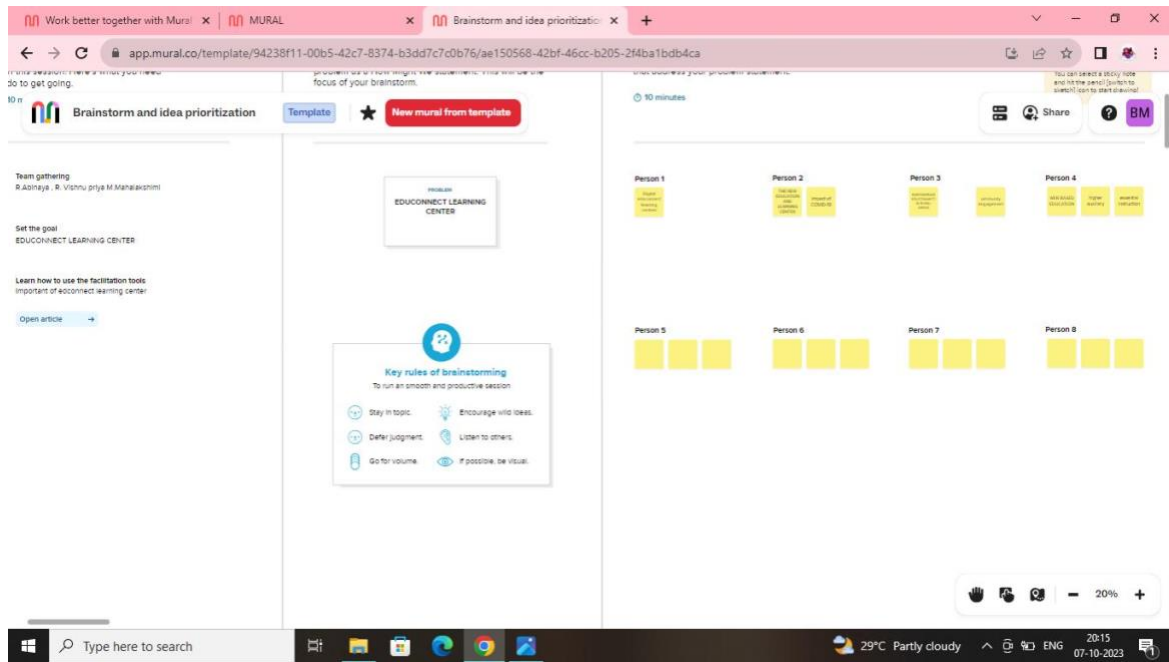


2. Problem Definition and Design Thinking

a. Empathy Map



2.2 Ideation and Brainstorming Map



Milestone:1

ORGANIZATION PROFILE

We've sent an email to bharathmuthuvel87@gmail.com. Please verify it to start invoicing your clients.

[RESEND VERIFICATION EMAIL](#)



Search in Customers

Trial expires...

[Subscribe](#)



Bharathi



[Back to All Settings](#)

[Close Settings](#)

Organization Profile

ID: 60024617791

Organization Logo

[Upload Your Organization Logo](#)

This logo will be displayed in transaction PDFs and email notifications.

Preferred Image Dimensions: 240 × 240 pixels @ 72 DPI
Maximum File Size: 1MB

Organization Name*

Bharathi

Industry*

Education

Organization Location*

India

Organization Address

Street 1

Street 2

City

ZIP/Postal Code

Tamil Nadu

Phone

Fax Number

Website URL

Organization Address Format

Would you like to add a different address for payment stubs?

No

Primary Contact

SENDER

bharathmuthuvel87

(bharathmuthuvel87@gmail.com)

EMAILS ARE SENT THROUGH

Email address of Zoho Books

(message-service@sender.zoho-books.in)



Your primary contact's email address belongs to a public domain. So, emails will be sent from **message-service@sender.zoho-books.in** to prevent them from landing in the Spam folder. If you still want to send emails using the public domain, [change setting](#)

Fiscal Year

April - March

Report Basis

☒ Accrual • You owe tax as of invoice date
☐ Cash • You owe tax upon payment receipt

Language

English

Time Zone

(GMT 5:30) India Standard Time (Asia/Calcutta)

Date Format

dd/MM/yyyy [16/10/2023]

/

Company ID

Company ID :

Tax ID

Tax ID :

We've sent an email to bharathmuthuvel87@gmail.com. Please verify it to start invoicing your clients.

[RESEND VERIFICATION EMAIL](#)

Books



Search in Customers (/)

Trial expire...

[Subscribe](#)



Bharathi



Home

2

Items

Banking

Sales

Purchases

Time Tracking

Accountant

Reports

Documents

Payroll

Configure Features list



Hello, bharathmuthuvel87

Bharathi

Zoho Books India Helpline: 18003093036
Mon - Fri • 9:00 AM - 7:00 PM • Toll Free

Dashboard

Getting Started

Recent Updates

Announcements 2



Looking for a product overview? Available in English & தமிழ்
Join our daily webinar and get all your questions answered live!

[Register Now](#)

Total Receivables ⓘ

[New](#)

Total Unpaid Invoices ₹0.00

CURRENT

₹0.00

OVERDUE

₹0.00 ▼

Total Payables ⓘ

[New](#)

Total Unpaid Bills ₹0.00

CURRENT

₹0.00

OVERDUE

₹0.00 ▼

Cash Flow ⓘ

This Fiscal Year ▼

5 K
4 K
3 K
2 K
1 K
0

Apr 2023 May 2023 Jun 2023 Jul 2023 Aug 2023 Sep 2023 Oct 2023 Nov 2023 Dec 2023 Jan 2024 Feb 2024 Mar 2024

Cash as on
01/04/2023

₹0.00

Incoming

₹0.00 +

Outgoing

₹0.00 -

Cash as on
31/03/2024

₹0.00 =

Income and Expense ⓘ

This Fiscal Year ▼

Accrual Cash

5 K
4 K
3 K
2 K
1 K
0

Apr 2023 May 2023 Jun 2023 Jul 2023 Aug 2023 Sep 2023 Oct 2023 Nov 2023 Dec 2023 Jan 2024 Feb 2024 Mar 2024

Income
Expense

Total Income

₹0.00

Total Expenses

₹0.00

* Income and expense values displayed are exclusive of taxes.

Top Expenses ⓘ

This Fiscal Year ▼

No Expense recorded for this fiscal year

Projects ⓘ

00:00

UNBILLED HOURS

₹0.00

UNBILLED EXPENSES

[Add Project\(s\) to this watchlist](#)

Bank and Credit Cards ⓘ

Yet to add Bank and Credit Card details

[Add Bank Account](#)



Contact Support

Milestone:2

Sales creation

New Item

Type: ☐ Inventory ☒ Service

Name:

Unit:

Price:

Buy Price:

Sales Information

Selling Price:

Date:

Description:

Purchase Information

Cost Price:

Account:

Supplier:

Default Tax Rates

Item State Tax Rate:

Item Tax Rate:

NOTE: You have changed the tax rate manually. Any changes you make to your organization's Default Tax Preferences will not be applied to this item.

Do you want to move to one of our Smart Buttons designed to make the data record on this page and upload it to your system (as defined for it) for Settings in Preferences in Items and create inventory?

Active Items

Item	Name	Account Code	Unit	Price	Purchase Price
<input type="checkbox"/>	Book & Stationery			100000	100000
<input type="checkbox"/>	Public Reading Coaching			1000000000	1000000000
<input type="checkbox"/>	Comparative Entry Coaching			1000000000	1000000000

Milestone:3

The screenshot shows the 'New Vendor' form in the Bazaar app. The form is divided into several sections: 'Vendor Contact', 'Vendor Details', 'Vendor Products', and 'Vendor Settings'. The 'Vendor Contact' section includes fields for 'Vendor Name', 'Vendor Email', and 'Vendor Phone'. The 'Vendor Details' section includes fields for 'Vendor Address', 'Vendor City', 'Vendor State', and 'Vendor Zip'. The 'Vendor Products' section includes a table with columns for 'Product Name', 'Product Price', and 'Product Image'. The 'Vendor Settings' section includes a table with columns for 'Setting Name', 'Setting Value', and 'Setting Type'. The form is currently empty, and the 'Save' button is visible at the bottom right.

7

The screenshot shows the 'Active Vendors' list and the 'Mega Stationery Mart' vendor profile in the Bazaar app. The 'Active Vendors' list is a table with columns for 'Vendor Name', 'Vendor Email', 'Vendor Phone', 'Vendor Address', 'Vendor City', 'Vendor State', 'Vendor Zip', 'Vendor Rating', and 'Vendor Status'. The 'Mega Stationery Mart' vendor profile is a detailed view of the vendor, showing their name, email, phone, address, city, state, zip, rating, and status. The profile also includes a section for 'What's New for Your Vendor?' and a table for 'Products'.

Milestone:4

Purchase creation

New Purchase Order

Supplier:

Supplier Address:

Supplier Email:

Supplier Phone:

Supplier Fax:

Supplier Website:

Supplier Notes:

Supplier Type:

Supplier Status:

Supplier Category:

Supplier Subcategory:

Supplier Group:

Supplier Subgroup:

Supplier Division:

Supplier Department:

Supplier Location:

Supplier Branch:

Supplier Office:

Supplier Warehouse:

Supplier Inventory:

Supplier Stock:

Supplier Order:

Supplier Invoice:

Supplier Receipt:

Supplier Delivery:

Supplier Return:

Supplier Complaint:

Supplier Feedback:

Supplier Review:

Supplier Rating:

Supplier Score:

Supplier Grade:

Supplier Level:

Supplier Rank:

Supplier Position:

Supplier Title:

Supplier Name:

Supplier Surname:

Supplier Full Name:

Supplier Initials:

Supplier Nickname:

Supplier Alias:

Supplier Username:

Supplier Password:

Supplier Email Address:

Supplier Phone Number:

Supplier Fax Number:

Supplier Website Address:

Supplier Notes Text:

Supplier Type Text:

Supplier Status Text:

Supplier Category Text:

Supplier Subcategory Text:

Supplier Group Text:

Supplier Subgroup Text:

Supplier Division Text:

Supplier Department Text:

Supplier Location Text:

Supplier Branch Text:

Supplier Office Text:

Supplier Warehouse Text:

Supplier Inventory Text:

Supplier Stock Text:

Supplier Order Text:

Supplier Invoice Text:

Supplier Receipt Text:

Supplier Delivery Text:

Supplier Return Text:

Supplier Complaint Text:

Supplier Feedback Text:

Supplier Review Text:

Supplier Rating Text:

Supplier Score Text:

Supplier Grade Text:

Supplier Level Text:

Supplier Rank Text:

Supplier Position Text:

Supplier Title Text:

Supplier Name Text:

Supplier Surname Text:

Supplier Full Name Text:

Supplier Initials Text:

Supplier Nickname Text:

Supplier Alias Text:

Supplier Username Text:

Supplier Password Text:

Supplier Email Address Text:

Supplier Phone Number Text:

Supplier Fax Number Text:

Supplier Website Address Text:

Supplier Notes Text Area:

Supplier Type Text Area:

Supplier Status Text Area:

Supplier Category Text Area:

Supplier Subcategory Text Area:

Supplier Group Text Area:

Supplier Subgroup Text Area:

Supplier Division Text Area:

Supplier Department Text Area:

Supplier Location Text Area:

Supplier Branch Text Area:

Supplier Office Text Area:

Supplier Warehouse Text Area:

Supplier Inventory Text Area:

Supplier Stock Text Area:

Supplier Order Text Area:

Supplier Invoice Text Area:

Supplier Receipt Text Area:

Supplier Delivery Text Area:

Supplier Return Text Area:

Supplier Complaint Text Area:

Supplier Feedback Text Area:

Supplier Review Text Area:

Supplier Rating Text Area:

Supplier Score Text Area:

Supplier Grade Text Area:

Supplier Level Text Area:

Supplier Rank Text Area:

Supplier Position Text Area:

Supplier Title Text Area:

Supplier Name Text Area:

Supplier Surname Text Area:

Supplier Full Name Text Area:

Supplier Initials Text Area:

Supplier Nickname Text Area:

Supplier Alias Text Area:

Supplier Username Text Area:

Supplier Password Text Area:

Supplier Email Address Text Area:

Supplier Phone Number Text Area:

Supplier Fax Number Text Area:

Supplier Website Address Text Area:

Supplier Notes Text Area (Rich):

Supplier Type Text Area (Rich):

Supplier Status Text Area (Rich):

Supplier Category Text Area (Rich):

Supplier Subcategory Text Area (Rich):

Supplier Group Text Area (Rich):

Supplier Subgroup Text Area (Rich):

Supplier Division Text Area (Rich):

Supplier Department Text Area (Rich):

Supplier Location Text Area (Rich):

Supplier Branch Text Area (Rich):

Supplier Office Text Area (Rich):

Supplier Warehouse Text Area (Rich):

Supplier Inventory Text Area (Rich):

Supplier Stock Text Area (Rich):

Supplier Order Text Area (Rich):

Supplier Invoice Text Area (Rich):

Supplier Receipt Text Area (Rich):

Supplier Delivery Text Area (Rich):

Supplier Return Text Area (Rich):

Supplier Complaint Text Area (Rich):

Supplier Feedback Text Area (Rich):

Supplier Review Text Area (Rich):

Supplier Rating Text Area (Rich):

Supplier Score Text Area (Rich):

Supplier Grade Text Area (Rich):

Supplier Level Text Area (Rich):

Supplier Rank Text Area (Rich):

Supplier Position Text Area (Rich):

Supplier Title Text Area (Rich):

Supplier Name Text Area (Rich):

Supplier Surname Text Area (Rich):

Supplier Full Name Text Area (Rich):

Supplier Initials Text Area (Rich):

Supplier Nickname Text Area (Rich):

Supplier Alias Text Area (Rich):

Supplier Username Text Area (Rich):

Supplier Password Text Area (Rich):

Supplier Email Address Text Area (Rich):

Supplier Phone Number Text Area (Rich):

Supplier Fax Number Text Area (Rich):

Supplier Website Address Text Area (Rich):

Supplier Notes Text Area (Rich) (HTML):

Supplier Type Text Area (Rich) (HTML):

Supplier Status Text Area (Rich) (HTML):

Supplier Category Text Area (Rich) (HTML):

Supplier Subcategory Text Area (Rich) (HTML):

Supplier Group Text Area (Rich) (HTML):

Supplier Subgroup Text Area (Rich) (HTML):

Supplier Division Text Area (Rich) (HTML):

Supplier Department Text Area (Rich) (HTML):

Supplier Location Text Area (Rich) (HTML):

Supplier Branch Text Area (Rich) (HTML):

Supplier Office Text Area (Rich) (HTML):

Supplier Warehouse Text Area (Rich) (HTML):

Supplier Inventory Text Area (Rich) (HTML):

Supplier Stock Text Area (Rich) (HTML):

Supplier Order Text Area (Rich) (HTML):

Supplier Invoice Text Area (Rich) (HTML):

Supplier Receipt Text Area (Rich) (HTML):

Supplier Delivery Text Area (Rich) (HTML):

Supplier Return Text Area (Rich) (HTML):

Supplier Complaint Text Area (Rich) (HTML):

Supplier Feedback Text Area (Rich) (HTML):

Supplier Review Text Area (Rich) (HTML):

Supplier Rating Text Area (Rich) (HTML):

Supplier Score Text Area (Rich) (HTML):

Supplier Grade Text Area (Rich) (HTML):

Supplier Level Text Area (Rich) (HTML):

Supplier Rank Text Area (Rich) (HTML):

Supplier Position Text Area (Rich) (HTML):

Supplier Title Text Area (Rich) (HTML):

Supplier Name Text Area (Rich) (HTML):

Supplier Surname Text Area (Rich) (HTML):

Supplier Full Name Text Area (Rich) (HTML):

Supplier Initials Text Area (Rich) (HTML):

Supplier Nickname Text Area (Rich) (HTML):

Supplier Alias Text Area (Rich) (HTML):

Supplier Username Text Area (Rich) (HTML):

Supplier Password Text Area (Rich) (HTML):

Supplier Email Address Text Area (Rich) (HTML):

Supplier Phone Number Text Area (Rich) (HTML):

Supplier Fax Number Text Area (Rich) (HTML):

Supplier Website Address Text Area (Rich) (HTML):

Supplier Notes Text Area (Rich) (HTML) (JSON):

Supplier Type Text Area (Rich) (HTML) (JSON):

Supplier Status Text Area (Rich) (HTML) (JSON):

Supplier Category Text Area (Rich) (HTML) (JSON):

Supplier Subcategory Text Area (Rich) (HTML) (JSON):

Supplier Group Text Area (Rich) (HTML) (JSON):

Supplier Subgroup Text Area (Rich) (HTML) (JSON):

Supplier Division Text Area (Rich) (HTML) (JSON):

Supplier Department Text Area (Rich) (HTML) (JSON):

Supplier Location Text Area (Rich) (HTML) (JSON):

Supplier Branch Text Area (Rich) (HTML) (JSON):

Supplier Office Text Area (Rich) (HTML) (JSON):

Supplier Warehouse Text Area (Rich) (HTML) (JSON):

Supplier Inventory Text Area (Rich) (HTML) (JSON):

Supplier Stock Text Area (Rich) (HTML) (JSON):

Supplier Order Text Area (Rich) (HTML) (JSON):

Supplier Invoice Text Area (Rich) (HTML) (JSON):

Supplier Receipt Text Area (Rich) (HTML) (JSON):

Supplier Delivery Text Area (Rich) (HTML) (JSON):

Supplier Return Text Area (Rich) (HTML) (JSON):

Supplier Complaint Text Area (Rich) (HTML) (JSON):

Supplier Feedback Text Area (Rich) (HTML) (JSON):

Supplier Review Text Area (Rich) (HTML) (JSON):

Supplier Rating Text Area (Rich) (HTML) (JSON):

Supplier Score Text Area (Rich) (HTML) (JSON):

Supplier Grade Text Area (Rich) (HTML) (JSON):

Supplier Level Text Area (Rich) (HTML) (JSON):

Supplier Rank Text Area (Rich) (HTML) (JSON):

Supplier Position Text Area (Rich) (HTML) (JSON):

Supplier Title Text Area (Rich) (HTML) (JSON):

Supplier Name Text Area (Rich) (HTML) (JSON):

Supplier Surname Text Area (Rich) (HTML) (JSON):

Supplier Full Name Text Area (Rich) (HTML) (JSON):

Supplier Initials Text Area (Rich) (HTML) (JSON):

Supplier Nickname Text Area (Rich) (HTML) (JSON):

Supplier Alias Text Area (Rich) (HTML) (JSON):

Supplier Username Text Area (Rich) (HTML) (JSON):

Supplier Password Text Area (Rich) (HTML) (JSON):

Supplier Email Address Text Area (Rich) (HTML) (JSON):

Supplier Phone Number Text Area (Rich) (HTML) (JSON):

Supplier Fax Number Text Area (Rich) (HTML) (JSON):

Supplier Website Address Text Area (Rich) (HTML) (JSON):

Supplier Notes Text Area (Rich) (HTML) (JSON) (XML):

Supplier Type Text Area (Rich) (HTML) (JSON) (XML):

Supplier Status Text Area (Rich) (HTML) (JSON) (XML):

Supplier Category Text Area (Rich) (HTML) (JSON) (XML):

Supplier Subcategory Text Area (Rich) (HTML) (JSON) (XML):

Supplier Group Text Area (Rich) (HTML) (JSON) (XML):

Supplier Subgroup Text Area (Rich) (HTML) (JSON) (XML):

Supplier Division Text Area (Rich) (HTML) (JSON) (XML):

Supplier Department Text Area (Rich) (HTML) (JSON) (XML):

Supplier Location Text Area (Rich) (HTML) (JSON) (XML):

Supplier Branch Text Area (Rich) (HTML) (JSON) (XML):

Supplier Office Text Area (Rich) (HTML) (JSON) (XML):

Supplier Warehouse Text Area (Rich) (HTML) (JSON) (XML):

Supplier Inventory Text Area (Rich) (HTML) (JSON) (XML):

Supplier Stock Text Area (Rich) (HTML) (JSON) (XML):

Supplier Order Text Area (Rich) (HTML) (JSON) (XML):

Supplier Invoice Text Area (Rich) (HTML) (JSON) (XML):

Supplier Receipt Text Area (Rich) (HTML) (JSON) (XML):

Supplier Delivery Text Area (Rich) (HTML) (JSON) (XML):

Supplier Return Text Area (Rich) (HTML) (JSON) (XML):

Supplier Complaint Text Area (Rich) (HTML) (JSON) (XML):

Supplier Feedback Text Area (Rich) (HTML) (JSON) (XML):

Supplier Review Text Area (Rich) (HTML) (JSON) (XML):

Supplier Rating Text Area (Rich) (HTML) (JSON) (XML):

Supplier Score Text Area (Rich) (HTML) (JSON) (XML):

Supplier Grade Text Area (Rich) (HTML) (JSON) (XML):

Supplier Level Text Area (Rich) (HTML) (JSON) (XML):

Supplier Rank Text Area (Rich) (HTML) (JSON) (XML):

Supplier Position Text Area (Rich) (HTML) (JSON) (XML):

Supplier Title Text Area (Rich) (HTML) (JSON) (XML):

Supplier Name Text Area (Rich) (HTML) (JSON) (XML):

Supplier Surname Text Area (Rich) (HTML) (JSON) (XML):

Supplier Full Name Text Area (Rich) (HTML) (JSON) (XML):

Supplier Initials Text Area (Rich) (HTML) (JSON) (XML):

Supplier Nickname Text Area (Rich) (HTML) (JSON) (XML):

Supplier Alias Text Area (Rich) (HTML) (JSON) (XML):

Supplier Username Text Area (Rich) (HTML) (JSON) (XML):

Supplier Password Text Area (Rich) (HTML) (JSON) (XML):

Supplier Email Address Text Area (Rich) (HTML) (JSON) (XML):

Supplier Phone Number Text Area (Rich) (HTML) (JSON) (XML):

Supplier Fax Number Text Area (Rich) (HTML) (JSON) (XML):

Supplier Website Address Text Area (Rich) (HTML) (JSON) (XML):

Supplier Notes Text Area (Rich) (HTML) (JSON) (XML) (YAML):

Supplier Type Text Area (Rich) (HTML) (JSON) (XML) (YAML):

Supplier Status Text Area (Rich) (HTML) (JSON) (XML) (YAML):

Supplier Category Text Area (Rich) (HTML) (JSON) (XML) (YAML):

Milestone:5

New Customer

Customer Type: Customer Name: Customer Address: Customer Email: Customer Phone:

Customer Status: Customer Category: Customer Sub-category: Customer Age: Customer Gender: Customer Marital Status: Customer Education: Customer Occupation: Customer Income: Customer Assets: Customer Liabilities: Customer Credit Score: Customer Credit History: Customer Credit Limit: Customer Credit Terms: Customer Credit Conditions: Customer Credit Collateral: Customer Credit Guarantor: Customer Credit Co-signer: Customer Credit Endorser:

13

Active Customers

ID	Name	Customer Name	Status	Age	Gender	Marital Status	Education	Occupation	Income	Assets	Liabilities	Credit Score	Credit History	Credit Limit	Credit Terms	Credit Conditions	Credit Collateral	Credit Guarantor	Credit Co-signer	Credit Endorser
1	John Doe	John Doe	Active	30	Male	Married	High School	Software Engineer	\$50,000	\$100,000	\$20,000	750	Good	\$50,000	12 months	Standard	None	John Doe	John Doe	John Doe
2	Jane Doe	Jane Doe	Active	25	Female	Single	College	Marketing Manager	\$40,000	\$80,000	\$15,000	720	Fair	\$40,000	18 months	Standard	None	Jane Doe	Jane Doe	Jane Doe

Milestone:6

Sales

Milestone:7

Bank account

The screenshot shows a mobile application interface with a sidebar menu on the left containing options like Home, Bills, Spending, Savings, Payments, Time Tracking, e-Way Bills, GST Filing, Accountant, Reports, Documents, and Payroll. The main screen is titled 'Add Bank or Credit Card' and features a 'Select Account Type*' dropdown menu with 'Bank' and 'Credit Card' options. Below this, there are input fields for 'Account Name*', 'Account Code', 'Currency*', 'Account Number', 'Bank Name', 'IFSC', and 'Description'. A 'Show this primary' checkbox is located at the bottom right of the form. At the very bottom, there are 'Save' and 'Cancel' buttons.

Milestone :8

Accounts & Ledger

The screenshot displays a 'Create Account' dialog box overlaid on a background of a mobile application. The dialog box has a title bar and contains a 'Select Account Type*' dropdown menu with 'Other Current Liability' selected. Below this, there is a 'Select Account Name*' dropdown menu with 'Salary Payable' selected. A 'Show this as a liability account' checkbox is present. There are also input fields for 'Account Code' and 'Description'. At the bottom of the dialog, there are 'Save' and 'Cancel' buttons. The background shows a sidebar menu with options like Home, Bills, Spending, Savings, Payments, Time Tracking, e-Way Bills, GST Filing, Accountant, Reports, Documents, and Payroll.

Milestone:9

Journal entries

New Journal

Notes: Salary Payment for the Month of April 2022

Journal Type: Cash-based journal

Currency: USD - Indian Rupee

Account	Debit	Debit Entry	Debit Entry	Debit Entry
Salaries and Employer Schemes	10,00,000.00	Salary Payment for the Month of April 2022	10,00,000.00	
Salary Payable	10,00,000.00	Salary Payment for the Month of April 2022	10,00,000.00	

Sub Total: 10,00,000.00

Total (P): 10,00,000.00

Save and Publish

The journal entry has been created.

JOURNAL

Date: 30/04/2022

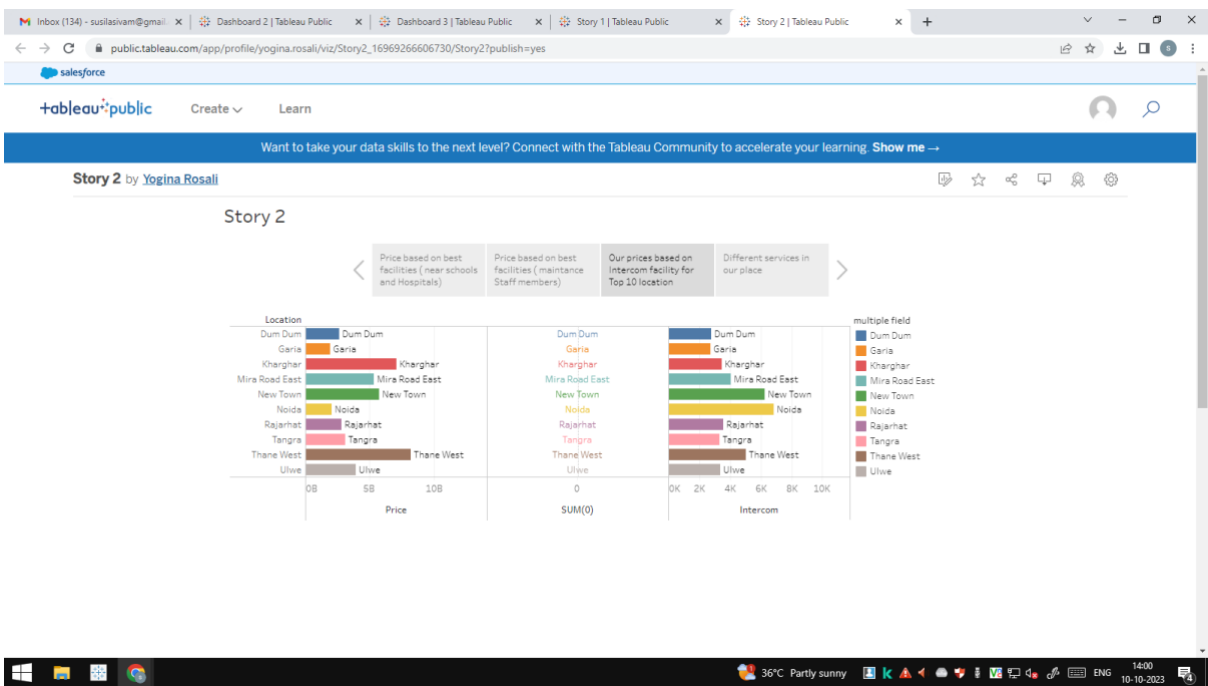
Amount: ₹10,00,000.00

Reference Number:

Account	Debit	Credit
Salaries and Employer Schemes	10,00,000.00	
Salary Payable		10,00,000.00

Sub Total: 10,00,000.00

Milestone: 10



Milestone:11

