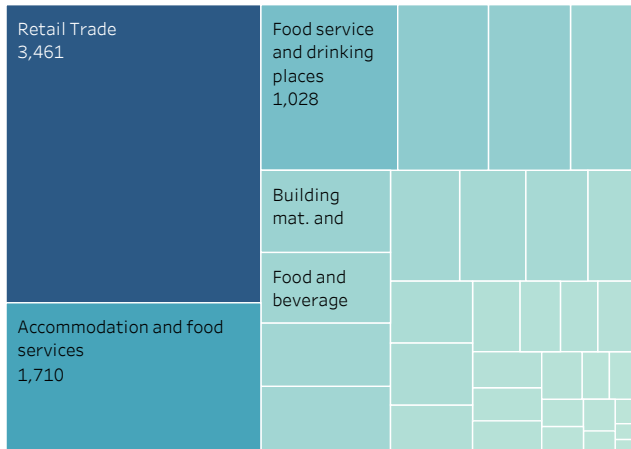
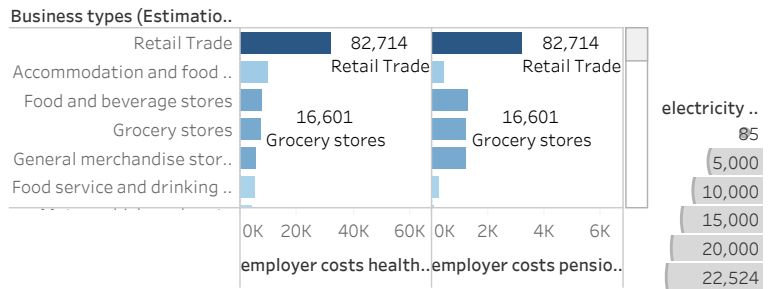


rental pay..
10 3Kemployer c..
1 3K

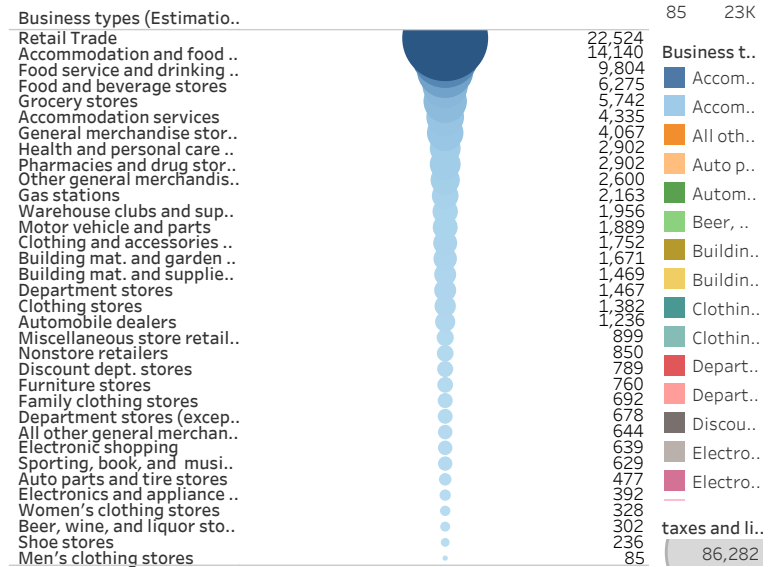
Rental Payment for Machinery



Employment Cost(Insurance VS Pension)

electricity ..
85
5,000
10,000
15,000
20,000
22,524

Power Expenditure

electricity ..
85 23KBusiness t..
Accom..
Accom..
All oth..
Auto p..
Autom..
Beer, ..
Buildin..
Buildin..
Clothin..
Clothin..
Depart..
Depart..
Discou..
Electro..
Electro..taxes and li..
86,282

Taxes and Licence

