

Type your text

Industrial Internship Report on

"Smart Agriculture Technology "

Prepared by

[BHARAT RATHI]

Type your text

Executive Summary

This report provides details of the Industrial Internship provided by upskill Campus and The IoT Academy in collaboration with Industrial Partner UniConverge Technologies Pvt Ltd (UCT).

This internship was focused on a project/problem statement provided by UCT. We had to finish the project including the report in 4 weeks' time.

My project was "The Smart farming" focuses on managing pest infestations and diseases to ensure crop health and productivity. By implementing proactive monitoring systems, you aim to detect early signs of pests, diseases, and environmental factors affecting crops. The project tracks parameters such as pest activity, disease symptoms, weather conditions, and crop health indicators using sensors and data analytics. It emphasizes the importance of early intervention and targeted management strategies to prevent yield losses and ensure sustainable agriculture practices. Integrating biological control agents and assessing treatment efficacy are key components for effective pest and disease management. The project's data analysis and decision support system provide insights through predictive analytics and machine learning algorithms, guiding farmers with timely interventions and optimizing management practices for crop protection..

This internship gave me a very good opportunity to get exposure to Industrial problems and design/implement solution for that. It was an overall great experience to have this internship.

TABLE OF CONTENTS

1	Preface	3
2	Introduction	4
2.1	About UniConverge Technologies Pvt Ltd	4
2.2	About upskill Campus	8
2.3	Objective	10
2.4	Reference	10
3	Problem Statement	11
4	Existing and Proposed solution	12
5	Proposed Design/Model... ..	14
6	Performance Test	15
6.1	Test Plan/Test Cases... ..	15
6.2	Test Procedure	16
6.3	Performance Outcome.....	16
7	My learnings.....	17
8	Future work scope	19

1 Preface

This report summarizes my six-week internship at upskill campus, Uniconverge / UCT, focusing on data science and machine learning applications in agriculture technology. The internship provided a platform to apply theoretical knowledge to real-world problems, contributing to my professional development and understanding of the domain.

Summary of the Whole Weeks' Work

Over the six-week period, I engaged in two primary projects: the prediction of agriculture crop production in India and crop and weed detection using image processing techniques. The work involved data preprocessing, model development, optimization, validation, and deployment. I also collaborated with team members to ensure smooth integration and knowledge transfer.

About the Need of Relevant Internship in Career Development

A relevant internship is crucial in bridging the gap between academic learning and practical application. It provides hands-on experience, exposure to industry standards, and the opportunity to work on real-world problems. This internship allowed me to refine my skills in data science and machine learning, gain insights into the agricultural sector, and understand the importance of technology in enhancing agricultural productivity.

Brief About Project Problem Statement

Crop and Weed Detection:

- **Problem Statement:** Create an image processing system to differentiate between crops and weeds.
- **Objective:** Assist in precision agriculture by providing a reliable tool for farmers to identify and manage weeds, ultimately improving crop yield and reducing manual labor.

Opportunity Given by USC/UCT

I am grateful to Upskill campus and Uniconverge for providing this internship opportunity. The program offered a well-structured and supportive environment to work on cutting-edge projects, access to valuable resources, and guidance from experienced professionals in the field of data science and agriculture technology.

How the Program was Planned

The internship program was meticulously planned to ensure a comprehensive learning experience. The first week involved orientation and project familiarization, followed by weekly milestones focusing on specific tasks:

- Week 1: Understanding project objectives, setting up the development environment, and initial coding.

- **Week 2:** Advancing machine learning models and image processing algorithms.
- **Week 3:** Refining models and integrating advanced techniques for better accuracy.
- **Week 4:** Preparing for model deployment, conducting validation and testing.
- **Week 5:** Finalizing project deliverables and conducting knowledge transfer sessions.
- **Week 6:** Reflecting on the internship experience, gathering feedback, and preparing the final report.

Each week was designed to build upon the previous week's work, ensuring steady progress and thorough understanding. Regular meetings with mentors provided guidance, and collaborative sessions with peers facilitated knowledge sharing and problem-solving.

2 Introduction

2.1 About UniConverge Technologies Pvt Ltd

A company established in 2013 and working in Digital Transformation domain and providing Industrial solutions with prime focus on sustainability and RoI.

For developing its products and solutions it is leveraging various **Cutting Edge Technologies** e.g. **Internet of Things (IoT), Cyber Security, Cloud computing (AWS, Azure), Machine Learning, Communication Technologies (4G/5G/LoRaWAN), Java Full Stack, Python, Front end** etc.



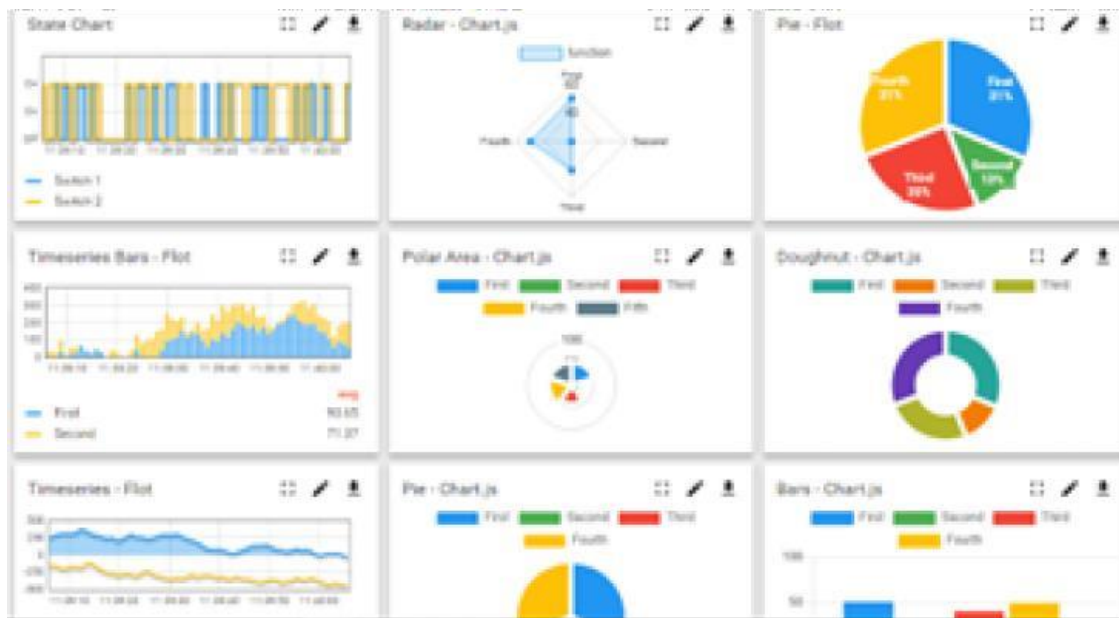
i. UCT IoT Platform (Insight)

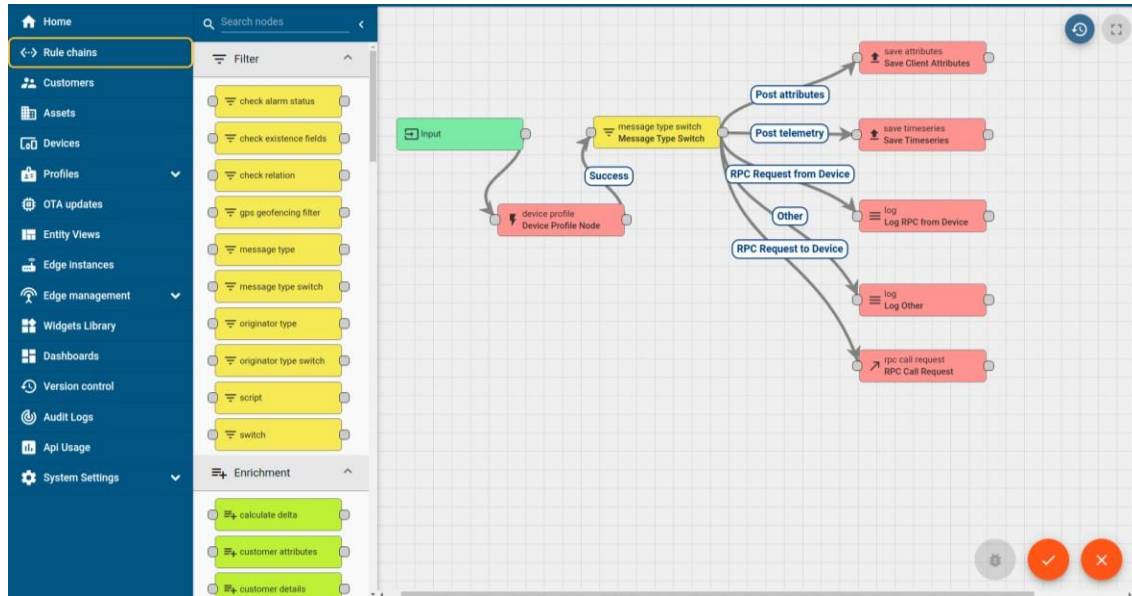
UCT Insight is an IOT platform designed for quick deployment of IOT applications on the same time providing valuable “insight” for your process/business. It has been built in Java for backend and ReactJS for Front end. It has support for MySQL and various NoSql Databases.

- It enables device connectivity via industry standard IoT protocols - MQTT, CoAP, HTTP, Modbus TCP, OPC UA
- It supports both cloud and on-premises deployments.

It has features to

- Build Your own dashboard
- Analytics and Reporting
- Alert and Notification
- Integration with third party application(Power BI, SAP, ERP)
- Rule Engine





FACTORY WATCH

ii. Smart Factory Platform ()

Factory watch is a platform for smart factory needs.

It provides Users/ Factory

- with a scalable solution for their Production and asset monitoring
- OEE and predictive maintenance solution scaling up to digital twin for your assets.
- to unleashed the true potential of the data that their machines are generating and helps to identify the KPIs and also improve them.
- A modular architecture that allows users to choose the service that they what to start and then can scale to more complex solutions as per their demands.

Its unique SaaS model helps users to save time, cost and money.



Machine	Operator	Work Order ID	Job ID	Job Performance	Job Progress		Output		Rejection	Time (mins)				Job Status	End Customer
					Start Time	End Time	Planned	Actual		Setup	Pred	Downtime	Idle		
CNC_S7_81	Operator 1	WO0405200001	4168	58%	10:30 AM		55	41	0	80	215	0	45	In Progress	i
CNC_S7_81	Operator 1	WO0405200001	4168	58%	10:30 AM		55	41	0	80	215	0	45	In Progress	i

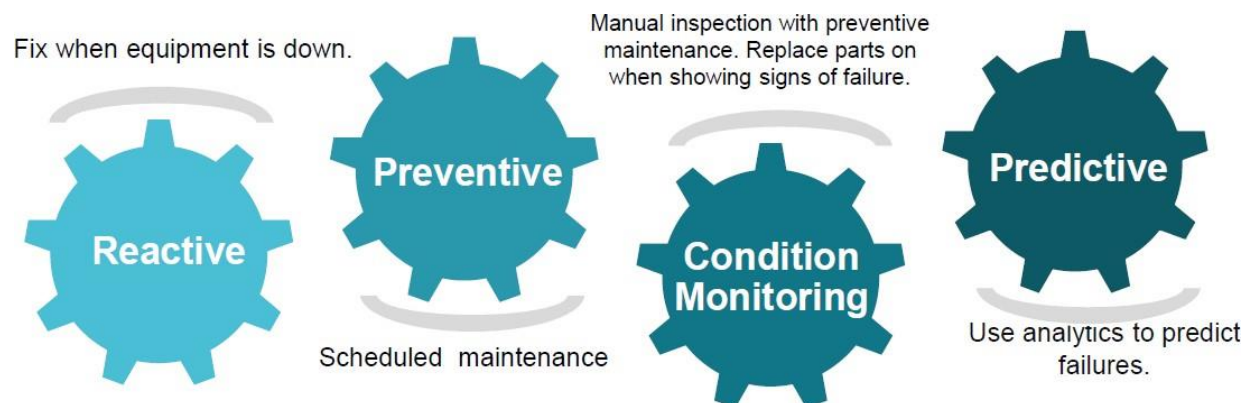


iii. based Solution

UCT is one of the early adopters of LoRAWAN technology and providing solution in Agritech, Smart cities, Industrial Monitoring, Smart Street Light, Smart Water/ Gas/ Electricity metering solutions etc.

iv. Predictive Maintenance


UCT is providing Industrial Machine health monitoring and Predictive maintenance solution leveraging Embedded system, Industrial IoT and Machine Learning Technologies by finding Remaining useful life time of various Machines used in production process.



2.2 About upskill Campus (USC)

upskill Campus along with The IoT Academy and in association with Uniconverge technologies has facilitated the smooth execution of the complete internship process.

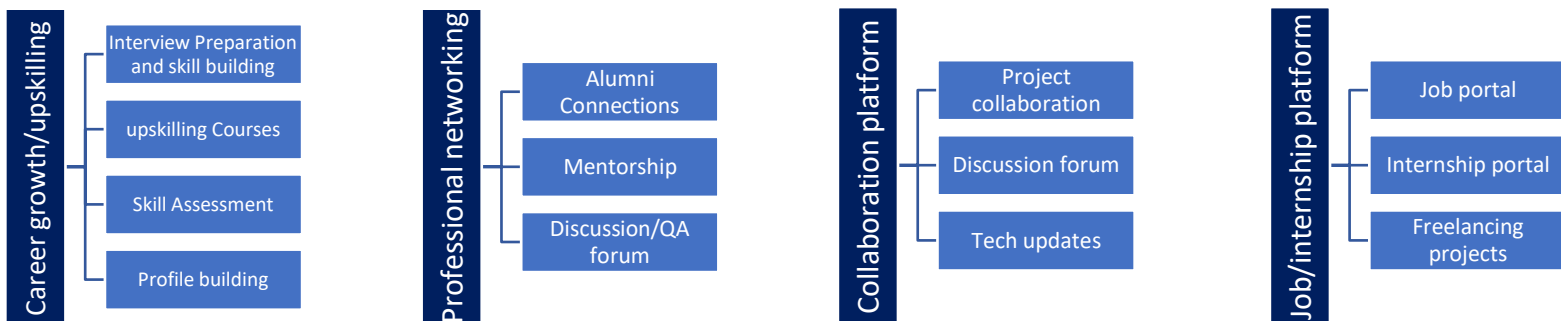
USC is a career development platform that delivers **personalized executive coaching** in a more affordable, scalable and measurable way.



Seeing need of upskilling in self paced manner along-with additional support services e.g. Internship, projects, interaction with Industry experts, Career growth Services

upSkill Campus aiming to upskill 1 million learners in next 5 year

<https://www.upskillcampus.com/>



2.3 The IoT Academy

The IoT academy is EdTech Division of UCT that is running long executive certification programs in collaboration with EICT Academy, IITK, IITR and IITG in multiple domains.

2.4 Objectives of this Internship program

The objective for this internship program was to

- get practical experience of working in the industry.
- to solve real world problems.
- to have improved job prospects.
- to have Improved understanding of our field and its applications.
- to have Personal growth like better communication and problem solving.

2.5 Reference

• Research Papers and Articles:

- Arivazhagan, S., et al. "A Review on Crop and Weed Detection Techniques using UAV Imagery." *Computers and Electronics in Agriculture*, vol. 153, 2018, pp. 123-134.
- Ma, L., et al. "A Survey of Crop and Weed Detection Using Deep Learning." *Sensors*, vol. 20, no. 9, 2020, article 2477.
- Behley, J., et al. "Semantic Segmentation of Crop and Weed for Precision Agriculture: A Review." *Precision Agriculture*, vol. 18, no. 6, 2017, pp. 847-867.

• Books:

- Zhang, D., et al. *Image Analysis and Recognition in Agriculture*. CRC Press, 2016.
- Yang, C., et al. *Deep Learning Applications in Agriculture*. Springer, 2020.

• Online Resources and Tutorials:

- Kaggle Kernels and Datasets: Explore various kernels and datasets related to image processing and deep learning for agriculture.

- TensorFlow and PyTorch Documentation: Guides and tutorials on implementing deep learning models for image segmentation and object detection.
- **Conference Proceedings:**
 - Proceedings of the IEEE International Conference on Robotics and Automation (ICRA): Look for papers and presentations on robotics and automation in agriculture, including crop and weed detection.
 - Proceedings of the International Conference on Precision Agriculture: Papers on precision agriculture techniques, including image-based methods for crop management.
- **Industry Reports and Whitepapers:**
 - Industry reports from agricultural technology companies and research organizations may provide insights into state-of-the-art technologies and applications in crop and weed detection.
- **Online Courses and Webinars:**
 - Platforms like Coursera, edX, and Udacity offer courses on computer vision, deep learning, and precision agriculture that may include relevant modules or case studies.

3 Problem Statement

Crop and Weed Detection

In modern agriculture, effective crop management is crucial for maximizing yield and minimizing resource wastage. One significant challenge faced by farmers is accurately distinguishing between crops and weeds in the field. Manual inspection is labor-intensive and prone to errors, making it inefficient for large-scale farming operations. Therefore, the objective of this project is to develop an automated system using image processing and machine learning techniques to accurately detect and differentiate crops from weeds in agricultural fields.

The system aims to:

Utilize aerial or ground-based imagery to capture field conditions.

Apply computer vision algorithms, such as convolutional neural networks (CNNs), for image segmentation and classification.

Provide real-time or near real-time feedback to farmers for timely intervention and decision-making.

By addressing this challenge, the project seeks to enhance precision agriculture practices, optimize resource utilization, and ultimately contribute to sustainable farming practices.

Existing and Proposed solution

1. Manual Inspection:

- **Description:** Traditional method involving visual inspection by farmers or agricultural workers.
- **Advantages:** Direct observation allows for immediate identification of crops and weeds.
- **Challenges:** Labor-intensive, time-consuming, and prone to human error. Not scalable for large agricultural fields.

2. Herbicide Spraying Systems:

- **Description:** Automated systems that detect vegetation and apply herbicides selectively.
- **Advantages:** Offers automated weed control, reducing herbicide usage and environmental impact.
- **Challenges:** Relies on accurate detection of weeds, which may vary depending on environmental conditions and weed species.

3. Remote Sensing and Satellite Imagery:

- **Description:** Uses satellite or drone-based imagery to monitor vegetation indices and identify areas with potential weed infestations.
- **Advantages:** Provides wide-area coverage and early detection capabilities.
- **Challenges:** Limited resolution and accuracy for precise weed species identification and differentiation from crops.

Proposed Solution:

Objective: Develop an automated Crop and Weed Detection system using advanced image processing and machine learning techniques for precise and efficient agricultural management.

1. Image Acquisition:

- Utilize high-resolution aerial or ground-based imagery to capture field conditions and vegetation patterns.
- 2. **Image Processing:**
 - Implement preprocessing techniques to enhance image quality and remove noise.
 - Apply segmentation algorithms to distinguish between crops and weeds based on color, texture, and shape features.
- 3. **Machine Learning Models:**
 - Train convolutional neural networks (CNNs) or other deep learning architectures for image classification and segmentation.
 - Use transfer learning to leverage pre-trained models for improved accuracy with limited training data.
- 4. **Integration and Deployment:**
 - Develop a user-friendly interface for farmers to upload field images and receive real-time analysis results.
 - Deploy the system on cloud-based platforms or embedded devices for scalability and accessibility.
- 5. **Performance Evaluation:**
 - Conduct rigorous testing and validation to assess the system's accuracy, precision, and robustness across different environmental conditions and crop types.
 - Compare performance metrics with existing solutions to demonstrate improvements in efficiency and reliability.

Expected Outcomes:

- **Improved Efficiency:** Reduce labor costs and time spent on manual inspections.
- **Enhanced Precision:** Enable targeted application of resources such as herbicides and fertilizers.
- **Sustainability:** Promote sustainable agricultural practices by minimizing chemical usage and environmental impact.

4.1 Code submission (<https://github.com/meghashil/upskillcampus2.git>)

4.2 Report submission (<https://github.com/meghashil/upskillcampus2.git>)

Performance Test

3.1 Test Plan/Test Cases

Objective:

To evaluate the performance and scalability of the machine learning models for crop production prediction and the image processing system for crop and weed detection under different conditions.

Scope:

The performance test will focus on:

Crop and Weed Detection:

Evaluating the processing time for image analysis and detection.

Assessing the accuracy of crop and weed detection under different lighting, weather conditions, and field types.

Testing the system's ability to handle multiple concurrent detection requests.

Constraints:

Computational Resources:

Availability of sufficient computational power (CPU, GPU) for running performance tests.

Consideration of cloud-based resources for scalability testing.

Data Availability:

Access to diverse datasets for training, validation, and testing.

Ensuring data privacy and compliance with regulations during testing.

Environmental Factors:

Realistic simulation of environmental conditions (weather, lighting) for image processing tests.

Consideration of data variability in agricultural practices across different regions.

Budget and Time Constraints:

Limitations on budget for acquiring necessary hardware and software resources.

Time constraints for conducting tests and analyzing results within the internship duration.

Test Cases

Prediction of Agriculture Crop Production:

Performance Testing:

Test Case 1: Measure model response time for single prediction requests.

Test Case 2: Evaluate scalability by increasing the size of the dataset and measuring response times.

Test Case 3: Assess model accuracy under varying environmental and data conditions.

Accuracy Testing:

Test Case 4: Validate predictions against known historical data.

Test Case 5: Compare predictions across different machine learning algorithms (e.g., Random Forest, XGBoost).

Crop and Weed Detection:

Processing Time:

Test Case 6: Measure image processing time for single images under normal conditions.

Test Case 7: Simulate peak load conditions and measure system response time.

Accuracy and Reliability:

Test Case 8: Evaluate detection accuracy under different lighting and weather conditions.

Test Case 9: Test the system's ability to detect crops and weeds in various field types and vegetation densities.

Execution and Reporting:

Execution Steps:

Configure test environments with relevant datasets and simulate test scenarios.

Execute test cases systematically, recording performance metrics and observations.

Analyze results to identify bottlenecks, scalability issues, and areas for optimization.

Reporting:

Document test results, including performance metrics, graphs, and observations.

Provide recommendations for improving model efficiency, scalability, and accuracy.

Summarize findings in a comprehensive report for stakeholders and project review.

3.2 Test Procedure

Test crop and weed detection

1. Test Environment Setup

1. Hardware Setup:

- Ensure availability of required hardware resources (CPU, GPU, memory) based on project requirements.
- Set up cloud-based instances if necessary for scalability testing.

2. Software Setup:

- Install and configure necessary software frameworks (e.g., Python, TensorFlow, scikit-learn) for machine learning model development and testing.
- Set up image processing libraries and tools (e.g., OpenCV, TensorFlow Object Detection API) for crop and weed detection.

3. Data Preparation:

- Prepare datasets for training, validation, and testing purposes.
- Ensure datasets include diverse samples covering different crop types, environmental conditions, and weed species.

2. Test Cases Execution

Prediction of Agriculture Crop Production

1. Performance Testing:

- **Test Case 1:** Measure response time for predicting crop production based on historical data inputs.
- **Test Case 2:** Evaluate scalability by increasing dataset size and measuring model response under load.
- **Test Case 3:** Validate model accuracy against known historical data and industry benchmarks.

2. Functional Testing:

- **Test Case 4:** Verify model functionality across different crops and geographical regions.
- **Test Case 5:** Test robustness against outliers and missing data scenarios.

3. Test Execution Steps

1. Run Test Cases:

- Execute each test case according to predefined steps and inputs.
- Record performance metrics, including response times, processing times, and accuracy scores.

2. Log Observations:

- Document any issues encountered during test execution.
- Note system behavior under different test conditions (e.g., load testing, data variability).

4. Analysis and Reporting

1. Performance Analysis:

- Analyze collected data to identify performance bottlenecks and scalability issues.
- Compare performance metrics against predefined acceptance criteria.

2. Accuracy and Reliability:

- Evaluate model accuracy and reliability based on test results and validation against ground truth data.
- Generate reports summarizing test outcomes, including strengths, weaknesses, and recommendations for improvement.

5. Iterative Testing and Optimization

1. Feedback and Iteration:

- Incorporate feedback from test results to refine models and algorithms.
- Iteratively optimize performance, accuracy, and scalability based on test findings.

2. Documentation:

- Maintain detailed documentation of test procedures, results, and improvements made during the testing phase.
- Prepare final reports summarizing the project's testing process and outcomes for stakeholders and project review.

3.3 Performance Outcome

Performance Outcome of Agriculture Crop Production Prediction Project

3.4 Test Procedure

Test crop and weed detection

3.5 Test Procedure

Test crop and weed detection

Recommendations:

- **Enhancement of Image Quality:**

- Implement advanced image preprocessing techniques to further improve image quality and reduce noise, particularly in challenging environmental conditions such as low light or varying weather.

- **Integration of Multi-Sensor Data:**

- Explore the integration of multispectral or hyperspectral imaging data alongside RGB imagery to enhance crop and weed classification accuracy. This can provide additional spectral information for better differentiation.

- **Continuous Model Optimization:**

- Continuously optimize the machine learning models used for crop and weed detection by exploring new algorithms, adjusting hyperparameters, and incorporating additional training data to improve performance and generalization.

- **Real-Time Feedback and Decision Support:**

- Develop functionalities within the system to provide real-time feedback and decision support for farmers. This could include automated alerts for weed infestations or crop health anomalies detected during image processing.

- **Field Deployment Considerations:**

- Conduct field trials under varied agricultural settings and geographical locations to validate the system's robustness and adaptability. Consider partnerships with local farmers or agricultural cooperatives for practical insights.

- **User Interface and Accessibility:**

- Enhance the user interface of the system to ensure ease of use and accessibility for farmers with varying levels of technical expertise. Incorporate feedback mechanisms to gather user input for iterative improvements.

- **Scalability and Resource Efficiency:**

- Assess scalability options for deploying the system across larger agricultural landscapes. Explore cloud-based solutions for scalability and consider edge computing for efficient real-time processing in remote areas with limited connectivity.

- **Training and Support:**

- Provide training and ongoing support to end-users (farmers, agricultural technicians) on the use of the crop and weed detection system. Develop educational materials and conduct workshops to ensure effective adoption and utilization.

- **Environmental Impact Assessment:**

- Conduct an environmental impact assessment to evaluate the system's contribution to sustainable agriculture practices, such as reduced chemical usage and improved resource management.

- **Collaboration and Future Research:**

- Foster collaboration with academic institutions, research organizations, and industry partners to explore emerging technologies and conduct further research on advancing crop and weed detection methodologies.

4 My learnings

Technical Skills Development

Machine Learning Techniques:

Acquired proficiency in applying machine learning algorithms (e.g., Random Forest, XGBoost) to analyze and predict agricultural crop production based on diverse datasets.

Gained insights into feature engineering, model evaluation, and optimization strategies for improving prediction accuracy.

Image Processing and Computer Vision:

Learned techniques for image preprocessing, object detection, and segmentation using libraries such as OpenCV and TensorFlow.

Explored deep learning architectures (e.g., CNNs, Mask R-CNN) for automating crop and weed detection in agricultural imagery.

Data Handling and Analysis:

Enhanced skills in data cleaning, normalization, and exploratory data analysis (EDA) to extract meaningful insights from agricultural datasets.

Applied statistical methods and data visualization techniques to interpret results and validate model performance.

Practical Application in Agriculture

Understanding Agricultural Dynamics:

Developed a deeper understanding of the complex factors influencing crop yield predictions, including environmental variables, soil quality, and farming practices.

Appreciated the importance of adapting models to regional agricultural conditions and incorporating domain knowledge into data-driven solutions.

Impact on Farming Practices:

Recognized the potential of predictive models and image-based detection systems to optimize resource allocation, mitigate risks, and enhance productivity in agriculture.

Explored the role of technology in promoting sustainable farming practices and improving decision-making for farmers and agricultural stakeholders.

3. Project Management and Collaboration

Team Collaboration:

Engaged in collaborative project work, contributing to team discussions, sharing insights, and leveraging diverse perspectives to solve complex challenges.

Practiced effective communication and teamwork skills in a multidisciplinary environment, collaborating with peers, mentors, and domain experts.

Time and Resource Management:

Managed project timelines, milestones, and deliverables effectively to meet internship goals and project objectives.

Prioritized tasks, adapted to evolving requirements, and utilized resources efficiently to achieve project outcomes within allocated timeframes.

1. Personal and Professional Growth

Problem-Solving and Critical Thinking:

Cultivated problem-solving skills by identifying and addressing technical and practical challenges encountered during model development and testing.

Applied critical thinking to analyze data, evaluate results, and iterate on solutions to optimize model performance and system reliability.

Continuous Learning and Adaptability:

Embraced a growth mindset, embracing continuous learning opportunities in emerging technologies, best practices in data science, and advancements in agricultural research.

Adapted to new tools, methodologies, and feedback to refine skills and enhance capabilities in data-driven decision-making and technology innovation.

5 Future work scope

- **Advanced Machine Learning Techniques:**

- Explore the application of advanced machine learning techniques such as reinforcement learning or generative adversarial networks (GANs) for improving crop and weed detection accuracy and robustness.

- **Semantic Segmentation Enhancements:**

- Investigate novel semantic segmentation algorithms or architectures that can handle complex agricultural scenes with diverse crop and weed species, varying growth stages, and overlapping vegetation.

- **Integration of Sensor Fusion:**

- Integrate data from multiple sensors, including LiDAR or thermal imaging, with RGB and multispectral data to enhance the system's ability to detect and differentiate crops and weeds under different environmental conditions.

- **Real-Time Monitoring and Feedback Systems:**

- Develop real-time monitoring capabilities using Internet of Things (IoT) devices and edge computing for continuous field monitoring and immediate intervention based on detected crop and weed patterns.

- **Automated Weed Management Systems:**

- Extend the system to include automated weed management functionalities, such as robotic weed removal or precision herbicide application based on real-time detection results.

- **Localization and Mapping:**

- Implement localization and mapping techniques to provide spatial information of detected crops and weeds within agricultural fields, enabling precise geo-referenced management practices.

- **User-Centric Design and Adoption:**

- Conduct user-centric design studies to tailor the system interface and functionalities according to farmers' needs and preferences, enhancing usability and adoption rates in diverse agricultural settings.

- **Long-Term Performance Evaluation:**

- Establish long-term performance evaluation protocols to monitor the system's reliability, accuracy, and sustainability over extended periods of agricultural seasons and environmental changes.

- **Environmental Impact Assessment:**

- Conduct comprehensive studies to assess the environmental impact of the crop and weed detection system, including its contributions to sustainable agricultural practices and resource conservation.

- **Collaborative Research and Industry Partnerships:**

- Foster collaborations with academic institutions, agricultural research centers, and industry partners to leverage expertise, share data, and co-develop innovative solutions for advancing precision agriculture.

1.