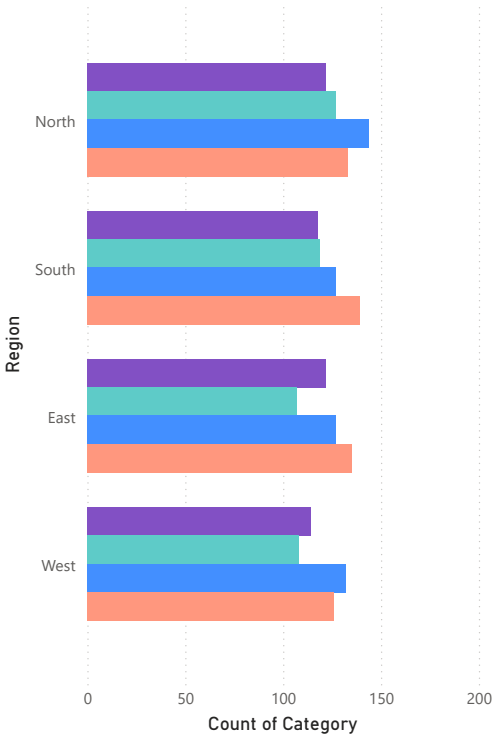


Sales Data

Count of Category by Region and Category

Category ● Clothing ● Electronics ● Furniture ● Home



Quantity

5941

Sum of Quantity

region

Region

☐ East

☐ North

☐ South

☐ West

TotalSales

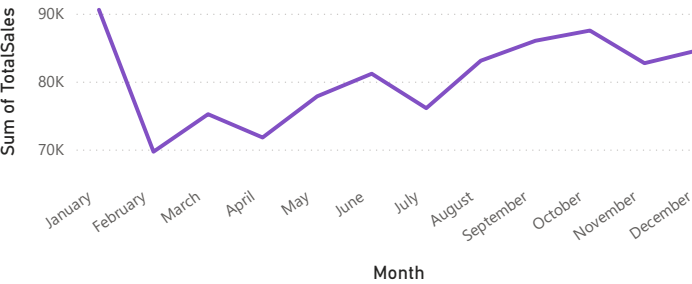
966K

Sum of TotalSales

Product Sales & Quantity Report


ProductName	Sum of Quantity	Sum of TotalSales
Blanket	298	55667
Bookshelf	247	37683
Cabinet	297	49401
Cap	311	45139
Chair	325	55065
Curtains	311	52319
Headphones	275	47581
Jacket	251	36303
Jeans	261	41447
Keyboard	265	43279
Lamp	400	65015
Total	5941	966250

Sum of TotalSales by Month



Build visuals with your data

Select or drag fields from the **Data** pane onto the report canvas.



Build visuals with your data

Select or drag fields from the **Data** pane onto the report canvas.

