

# SALES ANALYSIS | AMAZON PRODUCTS

## Navigator

Amazon Product

Amazon Prime

## Filters

Product Cate... ▾

All ▾

Quarter ▾

All ▾

\$2.18M

YTD Sales

\$811.09K

QTD Sales

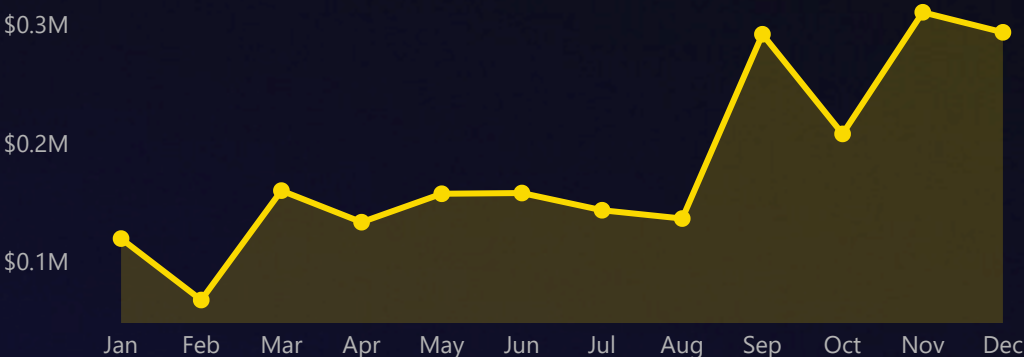
27.75K

YTD Products Sold

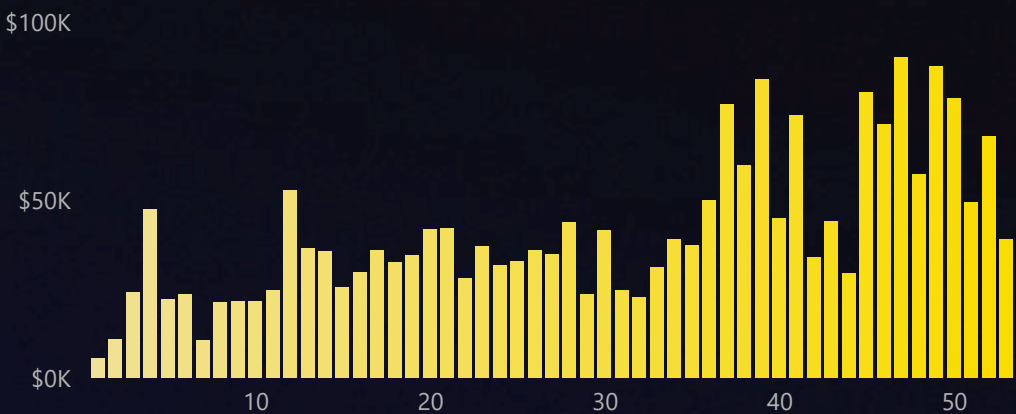
19.42M

YTD Reviews

### YTD Sales by Month



### YTD Sales by Week



### Sales by Product Category

Product Category	YTD Sales	QTD Sales	%YTD Sales
Men Shoes	\$9,40,266	\$3,25,090	43.18%
Camera	\$4,92,521	\$1,88,381	22.62%
Men Clothes	\$3,57,644	\$1,36,700	16.42%
Car Accessories	\$2,37,290	\$91,359	10.90%
Toys	\$1,10,839	\$30,382	5.09%
Mobile & Accessories	\$39,178	\$39,178	1.80%
Total	\$21,77,738	\$8,11,090	100.00%

### Top 5 Products by YTD Sales

Nikon Wid...	\$34K
Atomos Ni...	\$28K
Solid Gear ...	\$27K
Canal Toys ...	\$22K
Vince Cam...	\$19K

### Top 5 Products by YTD Reviews

SanDisk 16...	0.40M
SanDisk 1T...	0.34M
SanDisk 40...	0.23M
JETech Scr...	0.16M
WOLVERIN...	0.14M

# SALES ANALYSIS | AMAZON PRIME

## Navigator

Amazon Product

Amazon Prime

## Filters

Quality

All



Director

All



Movie type

All



\$86.55K

Total Sales

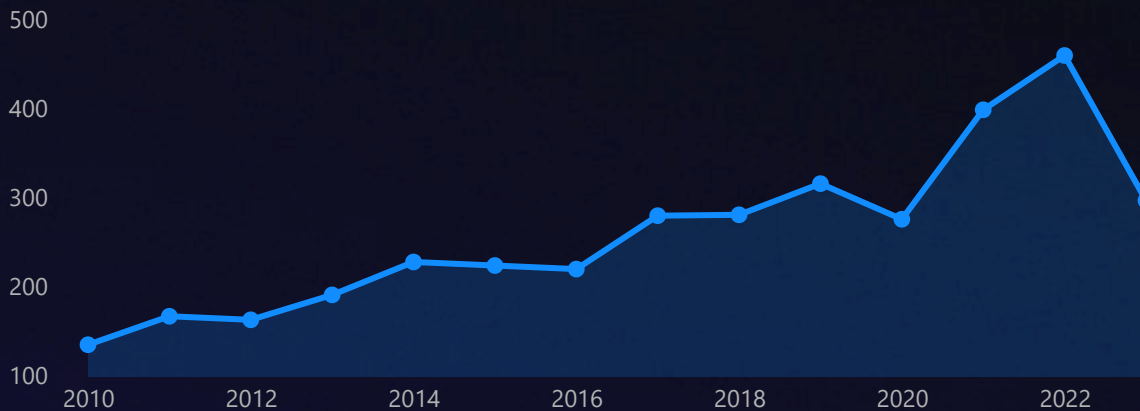
4.99K

Total No of Movies


29.81M

Total No of Reviews

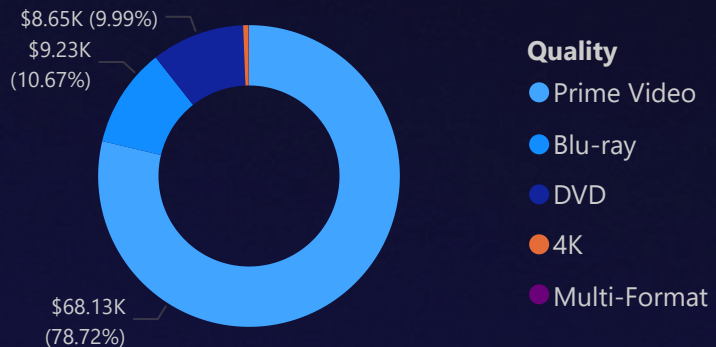
Total Movie Counts by Release Year (2010 - 2023)



Total Sales by Movie type



Total Sales by Quality



Top 5 Movies by Total Sales



Top 5 Movies by Total Reviews

