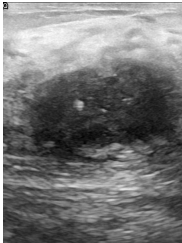











IOU AND F1 VALUES ON 3 DATASETS

Dataset	UNET		UNET ++		UKAN	
	IOU	F1	IOU	F1	IOU	F1
BUSI	58.91%	74.14%	61.91%	76.48%	64.58%	78.11%
CVC	81.13%	90.80%	83.93%	91.19%	84.07%	91.32%
GLAS	79.27%	88.44%	80.14%	88.88%	85.60%	92.23%

OUTPUT IMAGES :

DATASET	IMAGE	TRUE MASK	UNET	UNET ++	UKAN
BUSI					
CVC					
GLAS	