

Financial Analysis Dashboard

11.20M

Variance of Revenue

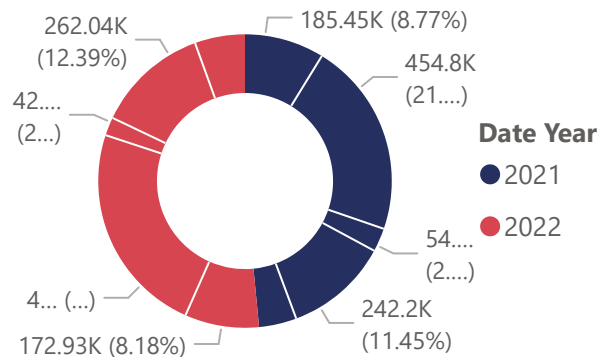
22.85K

Max of Profit

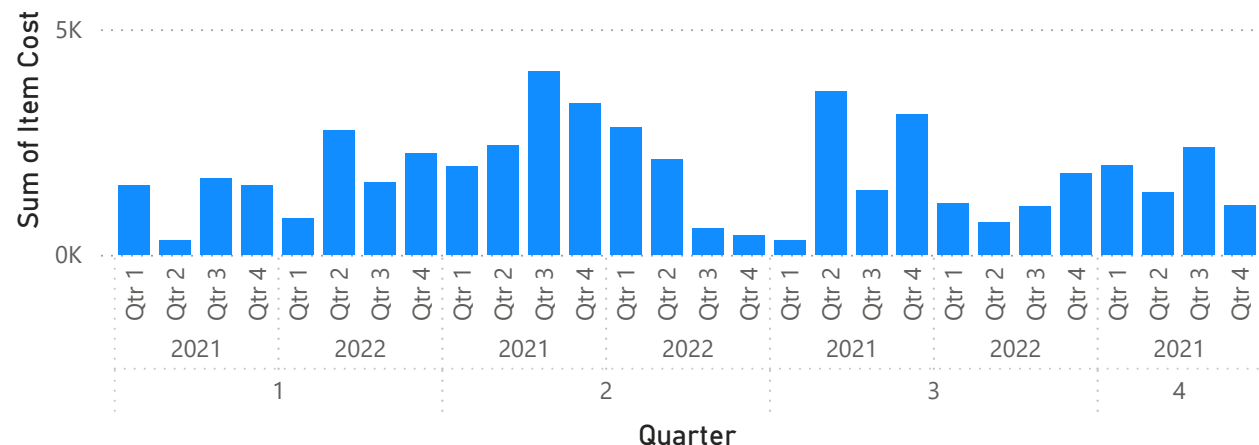
2.33K

Average of Profit

Sum of Profit by Year and Product



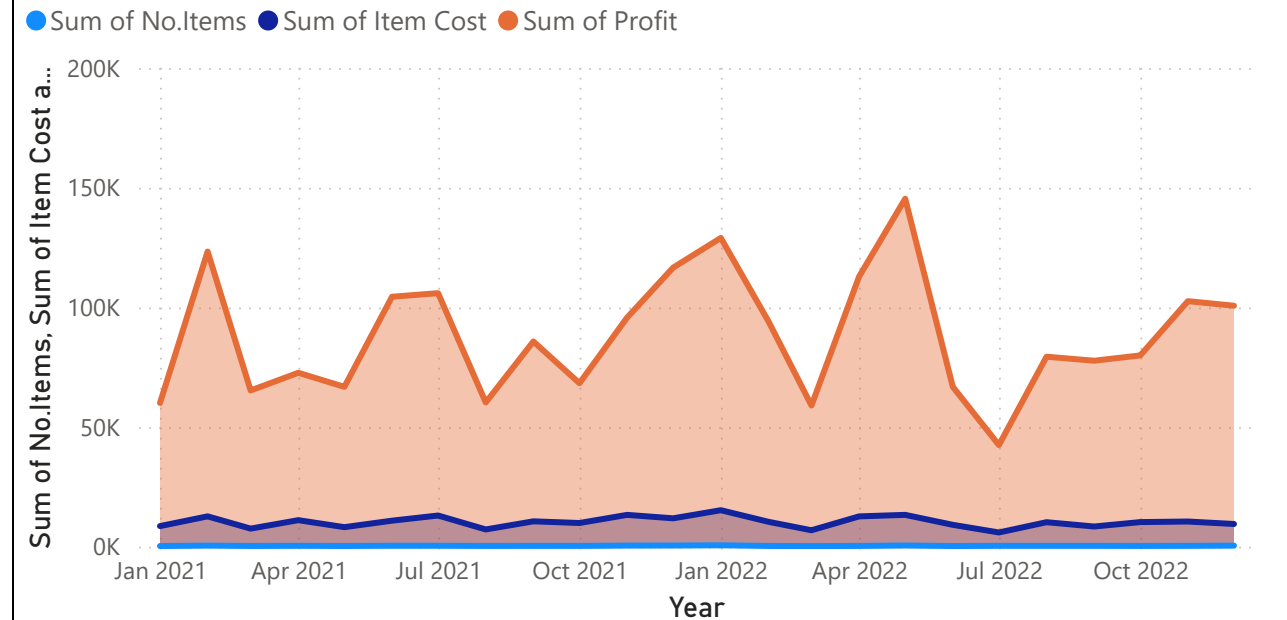
Sum of Item Cost by No.Items, Year and Quarter



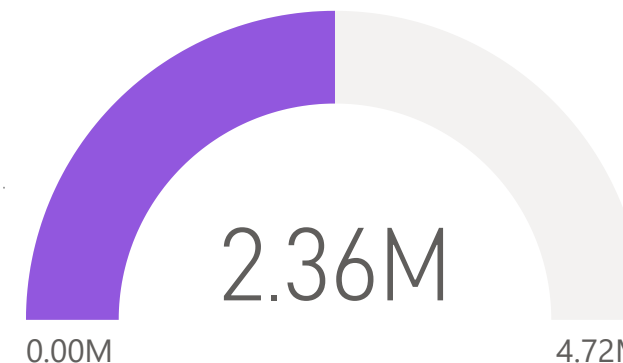
Customer	Salesperson	Region	Sur
Designer Homes	Arora, Megha	North West	
Designer Homes	Arya, Gunjan	North East	
Designer Homes	Bains, Gaurav	South West	
Designer Homes	Bajaj, Birbal	South East	
Designer Homes	Dube, Akanksha	South West	
Designer Homes	Kale, Shipra	South East	
Designer Homes	Malik, Dev	North West	
Designer Homes	Puri, Silky	North East	
Designer Homes	Roy, Ajeet	South West	
Designer Homes	Saini, Gargi	South West	
Designer Homes	Sharma, Varun	North East	

Total

Sum of No.Items, Sum of Item Cost and Sum of Profit by Year and Month



Sum of Revenue and Earliest Date



Sum of Profit and Earliest Date

