

Credit Card Transaction Report

Q4

Q3

Q2

Q1

F

M

Week_Start_Date

All

Revenue

57M

Interest

8.0M

Trans Amt

45.5M

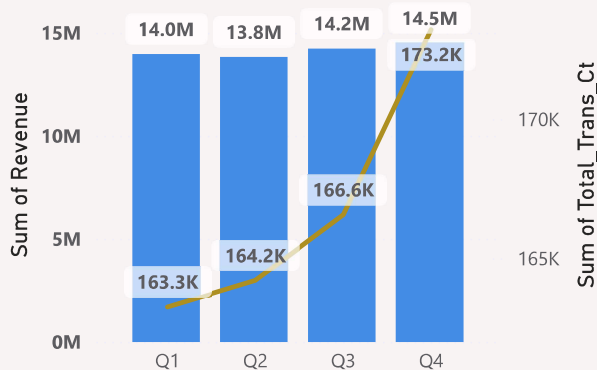
Trans Count

667.2K

Card_Category	Sum of Revenue	Sum of Total_Trans_Amt	Sum of Interest_Earned
Platinum	1135608	953314	161629
Gold	2533682	2091362	384755
Silver	5659109	4647596	821923
Blue	47188612	37840749	6614173
Total	56517011	45533021	7982480

QTR Revenue and Total Trans count

Sum of Revenue Sum of Total_Trans_Ct



Gold

Silver

Blue


Platin...

Low

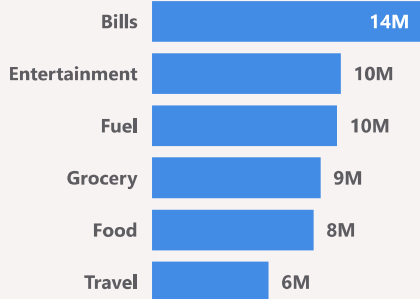
Medium

High

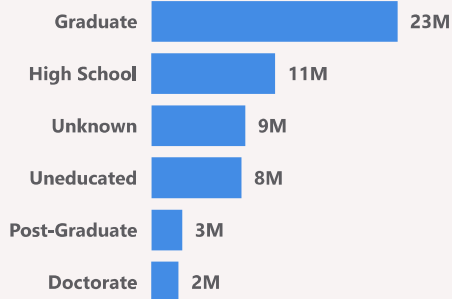
Revenue by Use of Card



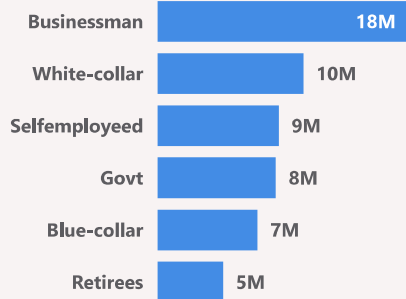
Revenue by Expenditure Type



Revenue by Education



Revenue by Job



Revenue by Card Category

