

Credit Card Transaction Report

Week_Start_Date

All

Q4

2.69K

Q2

2.54K

Q3

2.54K

Q1

2.53K

F

5.99K

M

4.31K

Gold

743.60M

Silver

743.56M

Blue

742.60M

Platinum

729.88M

Total
Transaction

656K

Total Revenue

57M

Interest Earned

8.0M

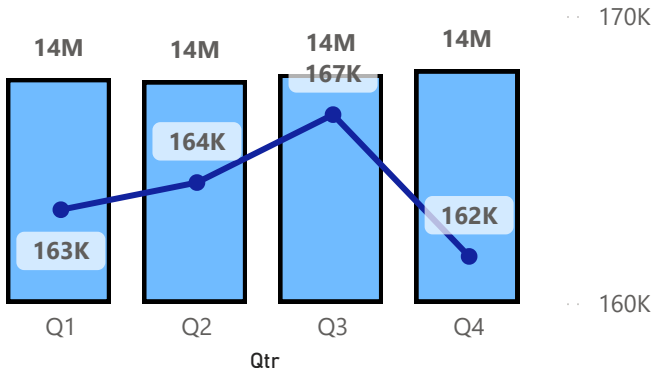
Transection
Amount

46M

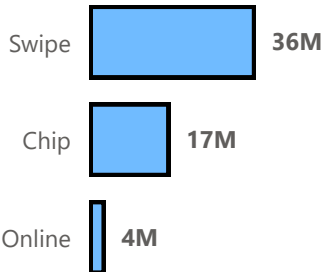
Card_Category	Sum of Revenue	Sum of Total_Trans_Amt	Sum of Interest_Earned
Platinum	11,35,608.05	953314	1,61,629.05
Gold	25,33,682.16	2091362	3,84,755.16
Silver	56,59,108.98	4647596	8,21,922.98
Blue	4,71,88,611.62	37840749	66,14,172.62
Total	5,65,17,010.81	45533021	79,82,479.81

QTR Revenue and Total Transaction

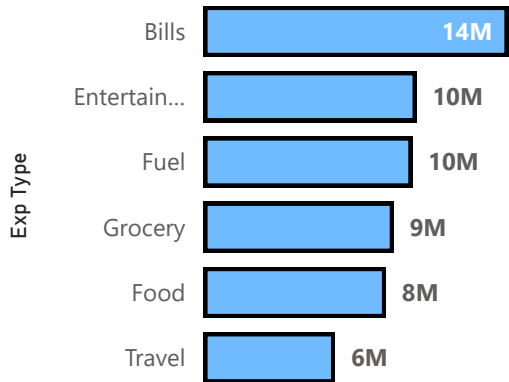
Sum of Revenue Sum of Total_Trans_Vol



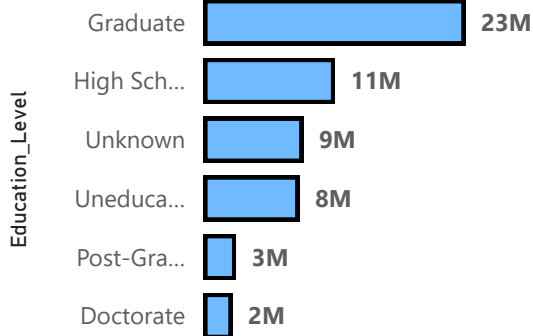
Sum of Revenue by Use Chip



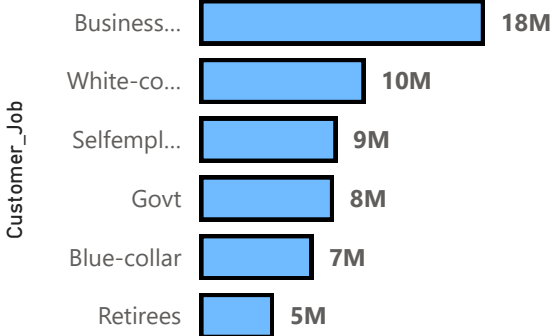
Sum of Revenue by Exp Type



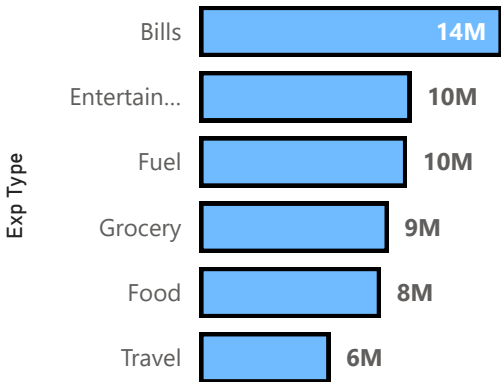
Sum of Revenue by Education Level



Sum of Revenue by Customer Job



Sum of Revenue by Exp Type



Credit Card Customer Report

Total Revenue

57M

Total Income

588M

Interest
Earned

8.0M

Transection
Amount

3.19

Week_Start_Date

All

Q4

2.69K

Q2

2.54K

Q3

2.54K

Q1

2.53K

Swipe

743.50M

Online

740.94M

Chip

740.36M

High

345M

Mid

163M

Low

80M

M

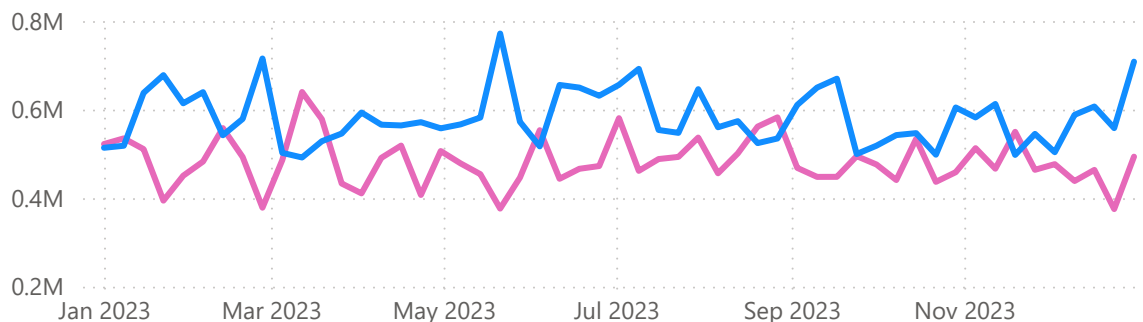
30.93M

F

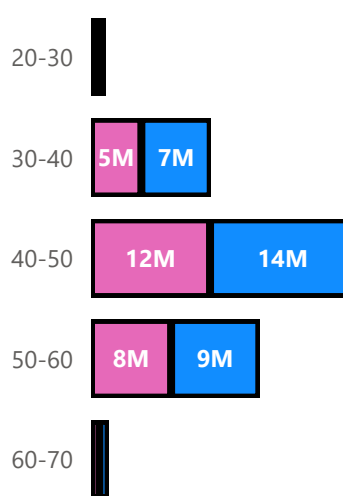
25.59M

Sum of Revenue by Year, Quarter, Month, Day and Gender

Gender ● F ● M

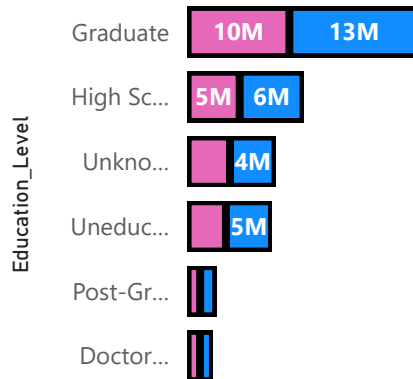


Sum of Revenue by Age Group and Gender

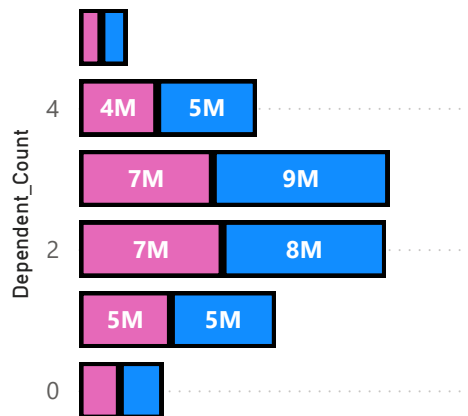


Customer_Job	Sum of Revenue	Sum of Income	Sum of Interest_Earned
Retirees	46,17,448.22	49619308	6,41,692.22
Blue-collar	70,40,606.42	73516911	9,67,751.42
Govt	83,35,533.84	90834727	11,82,230.84
Selfemployeed	85,42,826.40	77659931	11,41,510.40
White-collar	1,02,83,123.92	105618475	14,64,690.92
Businessman	1,76,97,472.01	190350431	25,84,604.01
Total	5,65,17,010.81	587599783	79,82,479.81

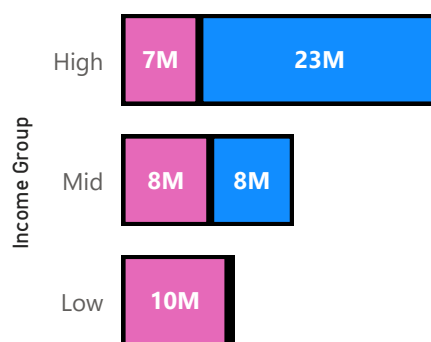
Revenue by Education_Level



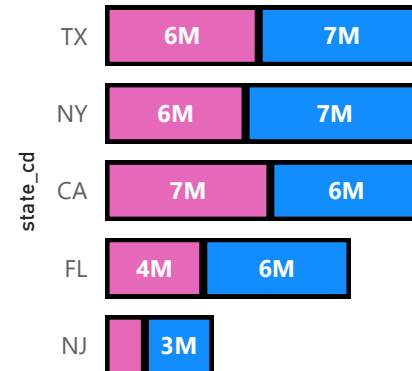
Revenue by Dependent



Revenue by Income Group



Top 5 State Revenue



Top 5 State Revenue

