

Credit Card Transaction Report

Q4 Q3 Q2 Q1

high

low

Med

F

M

Revenue

57M

Transaction amount

46M

Total Interest

8.0M

Count

667K

Age Group

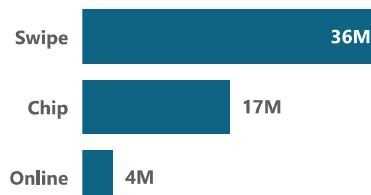
All

Week Start Date

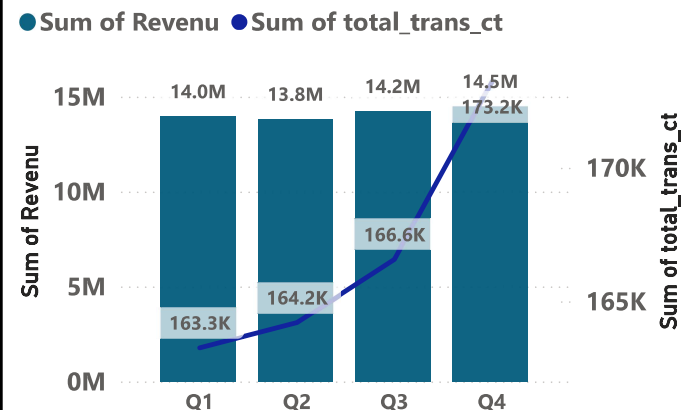
All

card category	Sum of Revenue	Sum of total transaction amount	Sum of interest earned
Blue	47188612	37840749	6614173
Silver	5659109	4647596	821923
Gold	2533682	2091362	384755
Platinum	1135608	953314	161629
Total	56517011	45533021	7982480

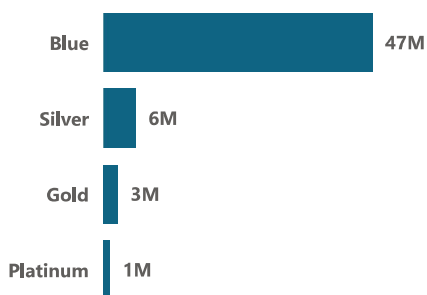
Revenue By Card Type



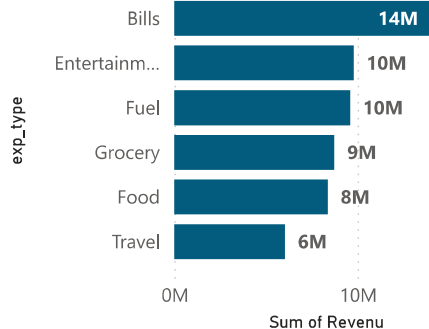
QTR Revenue And Total Trans Counts



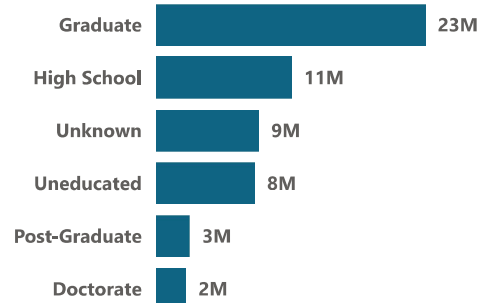
Revenue By Card Type



Revenue By Exp Type



Revenue By Education



Revenue By Jobs

