

Admin Module

Welcome Admin.

Currently your username is
admin
Password: OVS@dmin



A login form with a light background and a faint image of the Indian Parliament building. It contains two input fields: 'Username' with the text 'admin' and 'Password' with masked characters '.....'. Below the fields is a 'Login' button. A blue arrow points from the text 'Currently your username is admin' to the 'Username' field, and another blue arrow points from 'Password: OVS@dmin' to the 'Password' field.

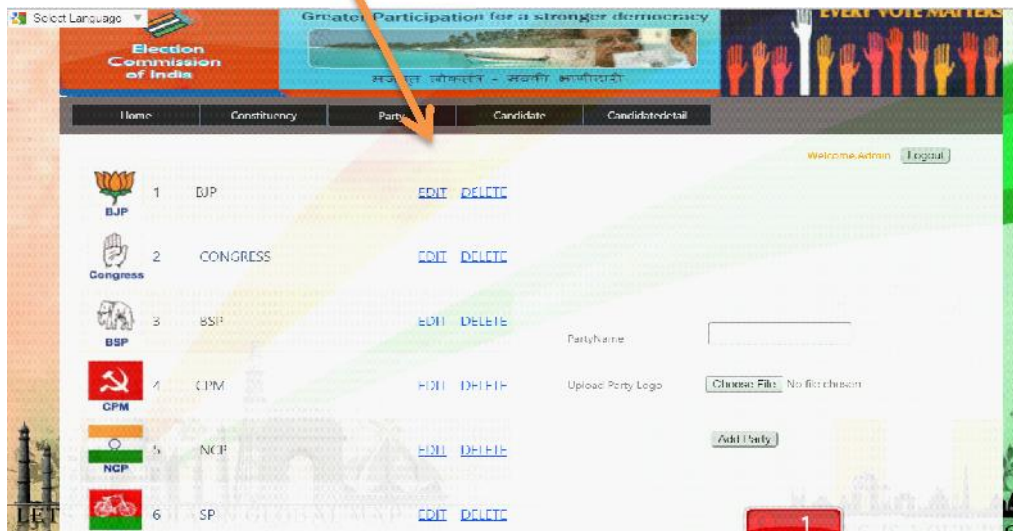
Here is your Dashboard



Reports & Status

Live User
Locations

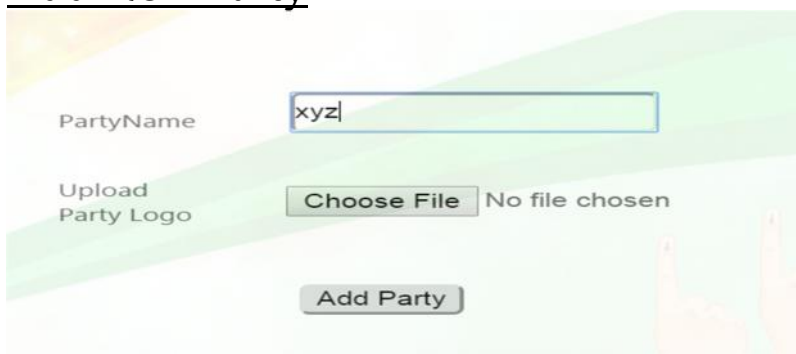
Party Information




Edit Existing Party



Add New Party



Constituency Information



The screenshot shows the Election Commission of India website. The header includes the logo, the text "Greater Participation for a stronger democracy", and the slogan "make your voice heard". The navigation bar has tabs for Home, Constituency, Party, Candidate, and CandidateDetail. The Constituency tab is selected. Below the navigation bar, there is a table listing constituencies with their names and links to edit or delete them. A search bar and an "Add New Constituency" button are also visible.

| S.No. | Constituency Name | EDIT | DELETE |
|-------|-------------------|----------------------|------------------------|
| 1 | Ahemdabad | EDIT | DELETE |
| 2 | Baroda | EDIT | DELETE |
| 3 | Rajkot | EDIT | DELETE |
| 4 | Surendranagar | EDIT | DELETE |
| 5 | Surat | EDIT | DELETE |
| 6 | Junagadh | EDIT | DELETE |
| 7 | Bharuch | EDIT | DELETE |
| 8 | Ankleshwar | EDIT | DELETE |

Constituency Name

[Add New Constituency](#)

Edit Existing Constituency



The screenshot shows the "Edit Existing Constituency" form. It has a label "Constituency Name" and a text input field containing "Ahemdabad". Below the input field is a button labeled "Edit Constituency Name".

Constituency Name

[Edit Constituency Name](#)

Add New Constituency



The screenshot shows the "Add New Constituency" form. It has a label "Constituency Name" and an empty text input field. Below the input field is a button labeled "Add New Constituency".

Constituency Name

[Add New Constituency](#)

AddCandidate

Select Language | Welcome Admin | Logout

CANDIDATE

Insert Candidate's Profile Picture No file chosen

Candidate Name

Constituency Name

Candidate Description

Candidate Qualification

Party Name

Candidate Address


Email

Phone Number

1

ModifyCandidate

Select Language |

Insert Candidate's Profile Picture No file chosen 

Candidate Name

Constituency Name

Candidate Description

Candidate Qualification

Party Name

Candidate Address

Email

Phone Number

2

Report

You can see all the reports.

