

HOME

Employee Attrition & Workforce Analytics Dashboard

Department

All

EmployeeID

All

10

Total Employees

2

No of Attrition

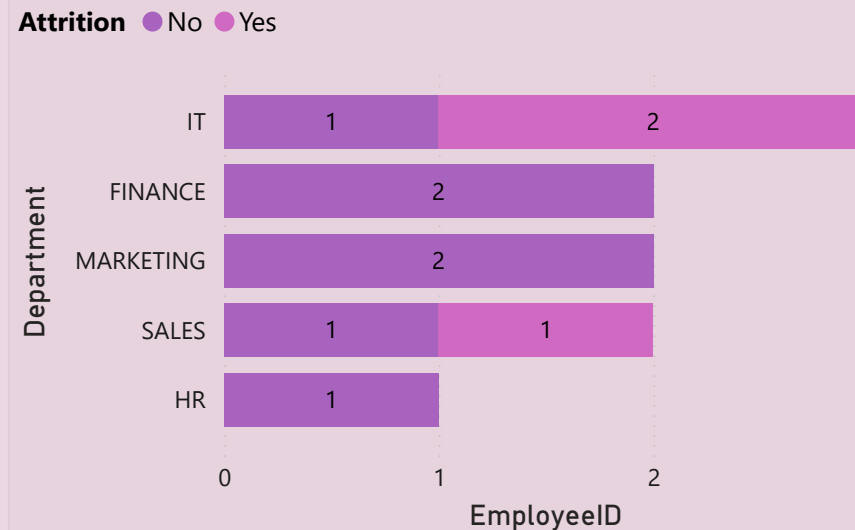
47K

Average of Salary

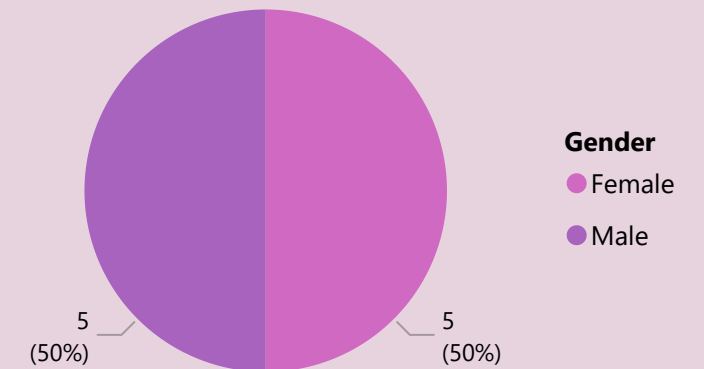
Salary by Department



EmployeeID by Department and Attrition



EmployeeID by Gender



NEXT



Work-Life & Performance Relationship

Department

All

PerformanceScore

All

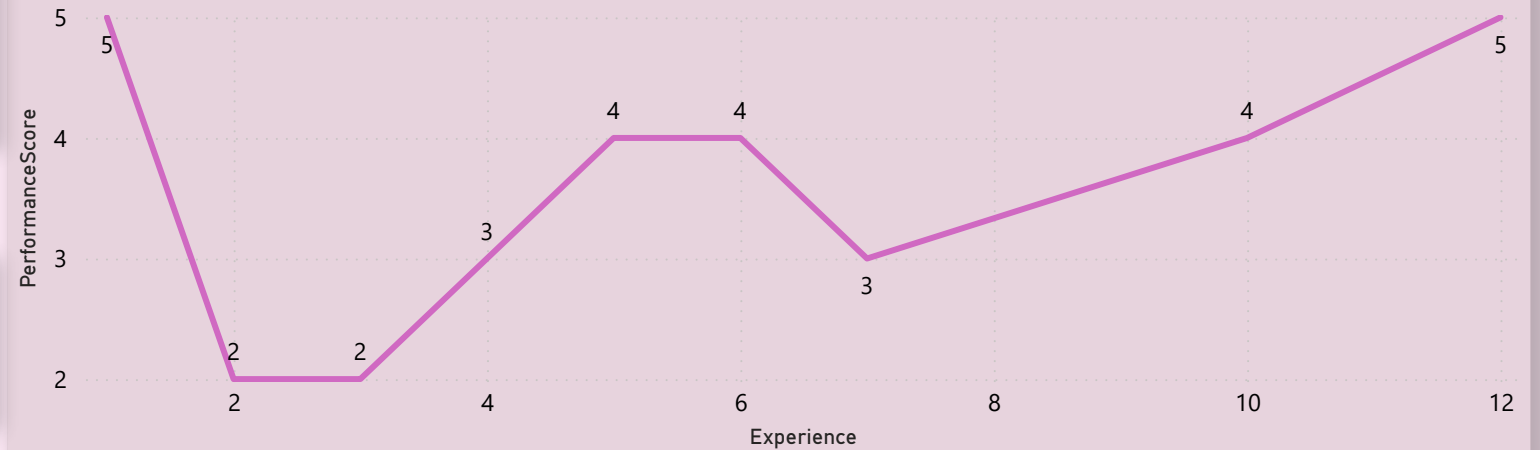
EmployeeID

All

WorkLifeBalance

All

PerformanceScore by Experience



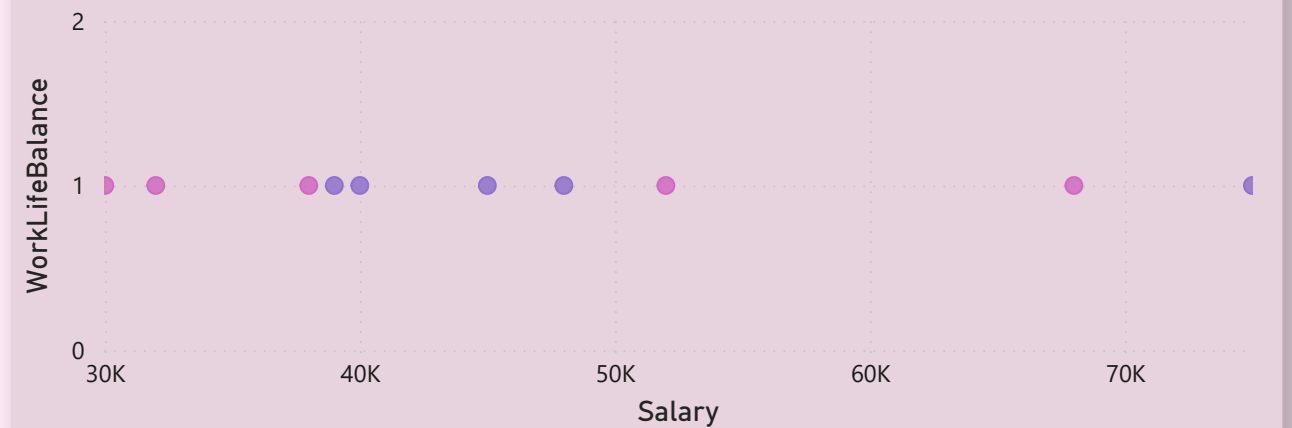
Department, Salary and PerformanceScore

Department: FINANCE (pink square), HR (blue circle), IT (dark blue diamond), MARKETING (pink triangle), SALES (blue X)



Salary and WorkLifeBalance by EmployeeID and Gender

Gender: Female (pink circle), Male (blue circle)



NEXT



Attrition Insights (ML Support Page)

Department

All

PerformanceScore

All

EmployeeID

All

WorkLifeBalance

All

Gender by Attrition and Attrition

Attrition ● No ● Yes

Attrition

No

Yes

Gender

0

1

2

3

4

5

6

7

7

3

Attrition by Experience and Attrition

Attrition ● No ● Yes

Attrition

2

1

0

2

4

6

8

10

12

Experience

Attrition by WorkLifeBalance and Attrition

Attrition ● No ● Yes

WorkLifeBalance

4

3

2

0

1

2

3

4

5

Attrition