

STUDENT SPEND ANALYSIS

Store Location

Boston

Los Angeles

New York

Seattle

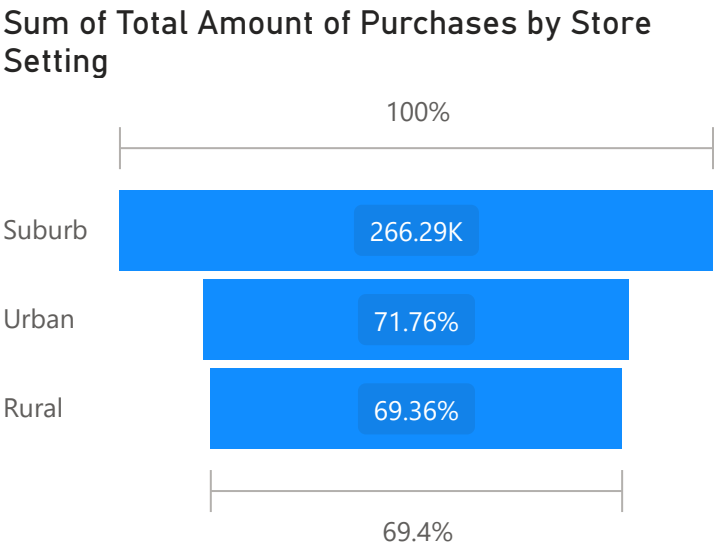
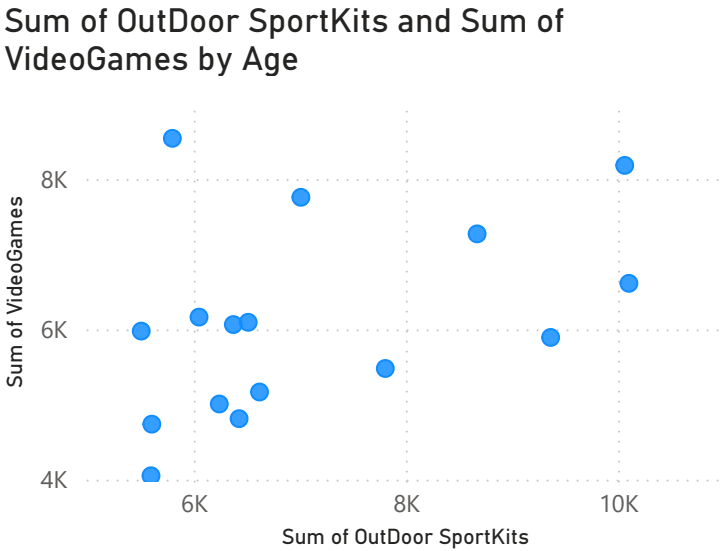
Store Setting

Rural

Suburb

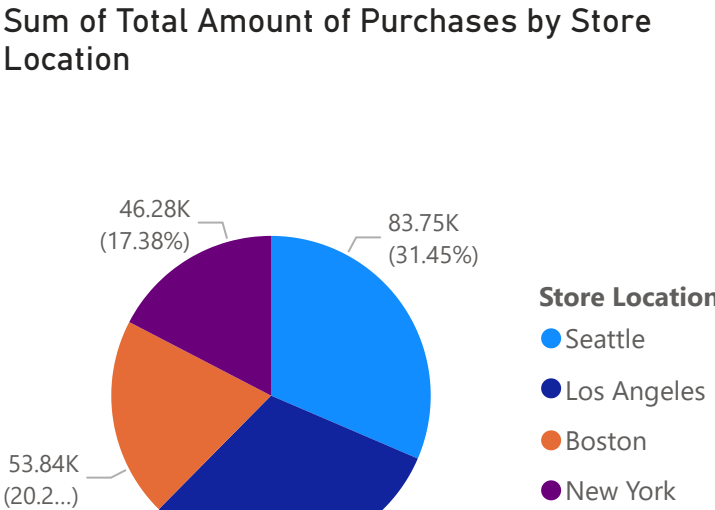
Urban

Total Amount of purchase based on Store Location		
Store Location	Store Setting	Sum of Total Amount of Purchases
Seattle	Suburb	83,749.20
Los Angeles	Suburb	82,419.92
New York	Rural	69,444.55
Los Angeles	Urban	54,964.79
Boston	Suburb	53,835.98
New York	Urban	51,948.32
Boston	Urban	50,595.51
New York	Suburb	46,284.58
Seattle	Rural	43,228.34
Boston	Rural	42,016.81
Seattle	Urban	33,586.53
Los Angeles	Rural	30,009.48
Total		642,084.01

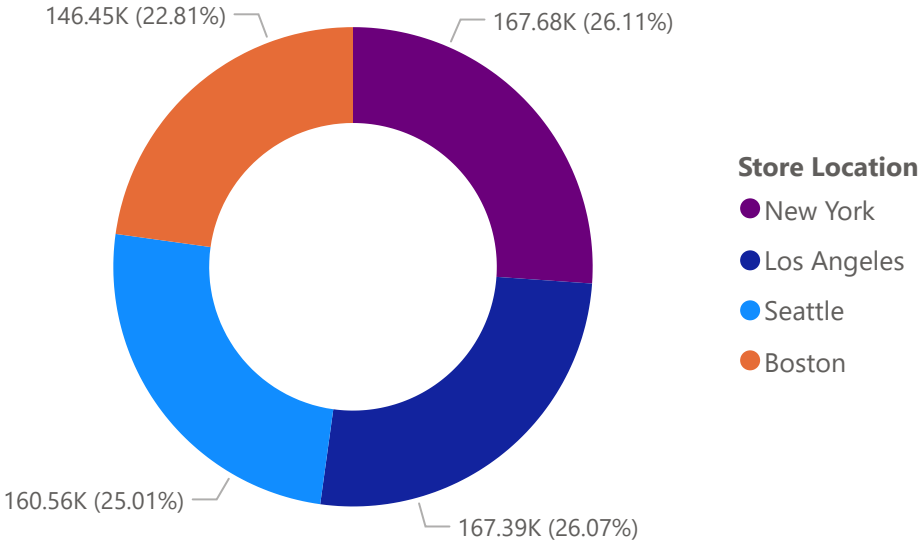


outdoor sports across different ages

Age	Rural	Suburb	Urban	Total
7	3,232.70	2,343.82	2,230.18	7,806.70
8	1,485.23	5,198.76	3,380.07	10,064.06
9	2,181.19	1,692.67	1,631.93	5,505.79
10	866.29	3,128.24	3,016.29	7,010.82
11	1,834.96	2,826.51	1,712.76	6,374.23
12	815.53	2,435.98	2,547.73	5,799.24
13	1,916.92	2,353.29	2,158.33	6,428.54
14	2,282.82	1,925.39	2,305.94	6,514.15
15	2,590.77	2,678.28	336.36	5,605.41
16	2,267.56	4,660.62	2,437.52	9,365.70
17	253.79	2,962.89	3,404.16	6,620.84
18	2,513.88	4,417.54	1,740.91	8,672.33
19	2,094.33	2,479.28	1,477.14	6,050.75
20	3,370.44	3,111.24	3,621.95	10,103.63
21	756.32	4,171.83	1,313.52	6,241.67
Total	30,034.43	48,694.18	35,033.11	113,761.72



Sum of Total Amount of Purchases by Store Location



average age of students

Showing results for average age



14.38

Average of Age