

Credit Card Transaction

Q4

Q3

Q2

Q1

Week_Start_Date

All

F

M

Silver

Blue

Gold

Platinum

Med

Low

High

Revenue

55M

Amount

45M

Total Interest

8M

Count

656K

Card_Category	Sum of Revenue	Sum of Total_Trans_Amt	Sum of Interest_Earned
---------------	----------------	------------------------	------------------------

Blue	46139398	36957875	6,495,887.74
------	----------	----------	--------------

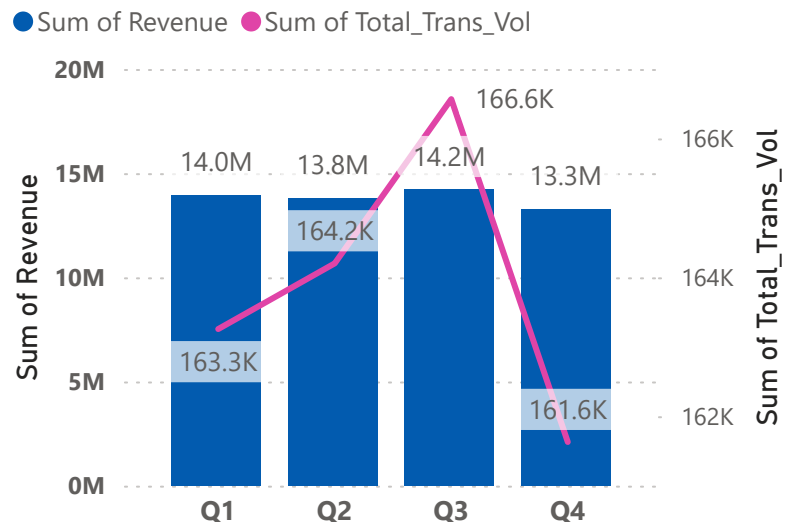
Gold	2454072	2024078	373,784.16
------	---------	---------	------------

Platinum	1135608	953314	161,629.05
----------	---------	--------	------------

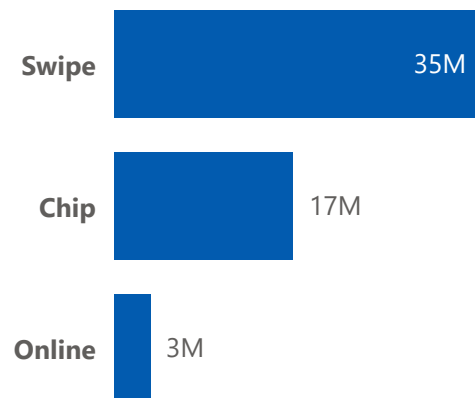
Silver	5586332	4586746	812,081.28
--------	---------	---------	------------

Total	55315410	44522013	7,843,382.23
--------------	-----------------	-----------------	---------------------

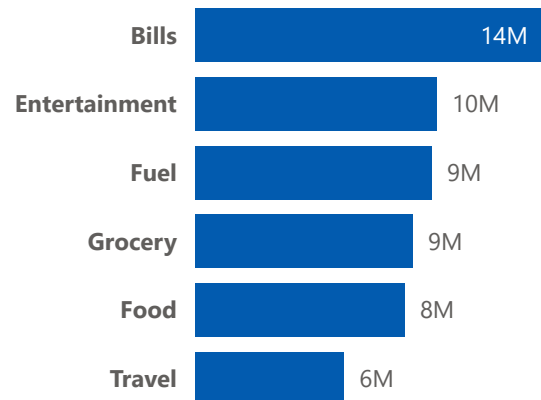
Qtr Revenue and total trans Count



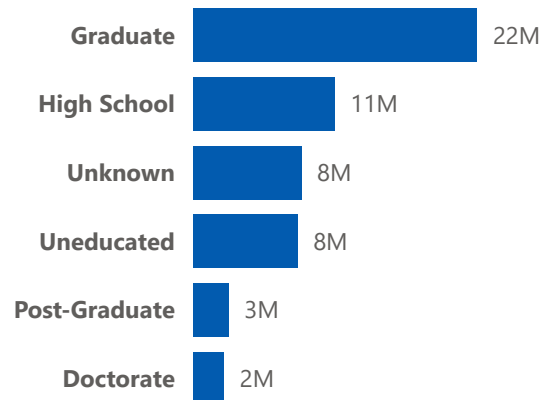
Revenue by Expenditure Type



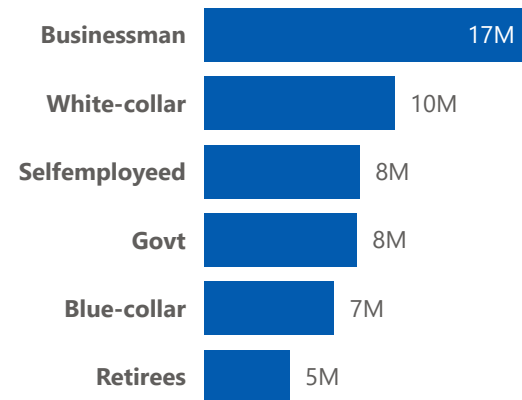
Revenue by Expenditure Type



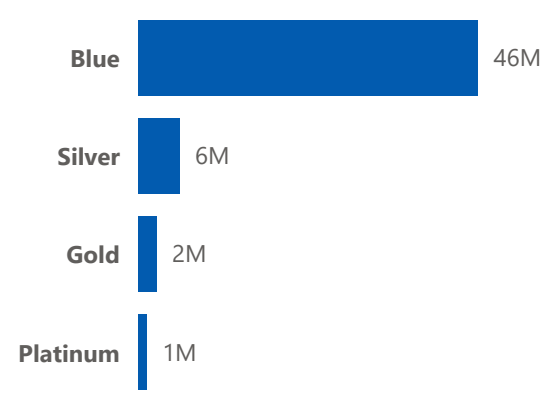
Revenue by Education Type



Revenue by Job Type



Revenue by Card Category



Credit Card Customer Report

Q4

Q3

Q2

Q1

Week_Start_Date

All

M

F

30M

25M

Swipe

Online

Chip

Silver

Blue

Gold

Platinum

Revenue

Income

Total Interest

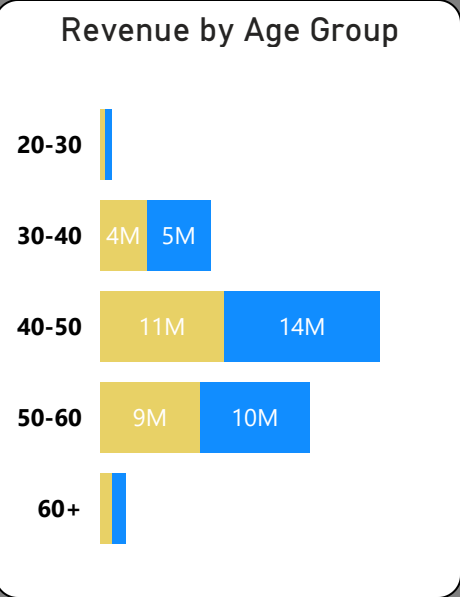
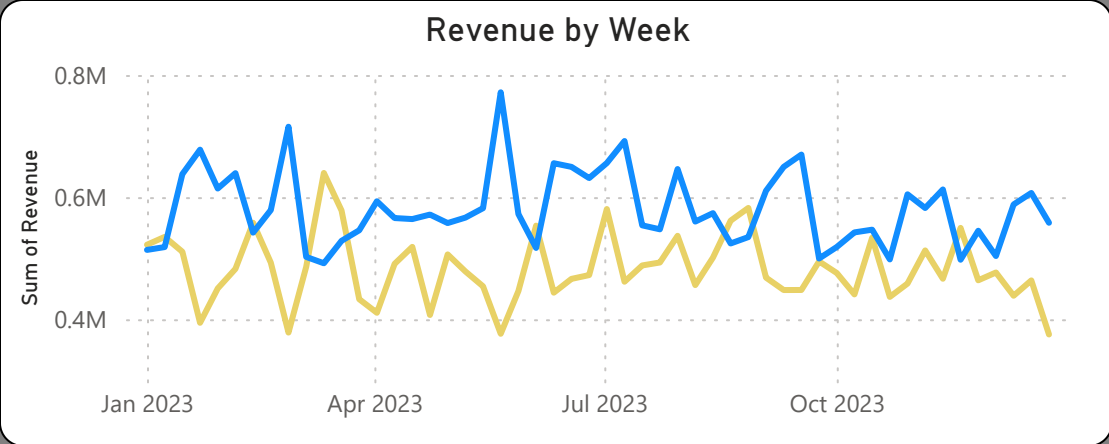
CSS

55M

576M

8M

3.19



Customer_Job	Sum of Revenue	Sum of Income	Sum of Interest_Earne
Businessman	17387832	186959919	2,539,390.3
White-collar	10114656	103930055	1,441,073.9
Govt	8111701	88773989	1,160,016.3
Selfemployeed	8261758	75313288	1,119,741.8
Blue-collar	6904279	72262158	952,800.5
Retirees	4535184	48675030	630,359.2
Total	55315410	575914439	7,843,382.2

