



\$23,196

Total Sales



\$3

Avg Sales



3

Total categories

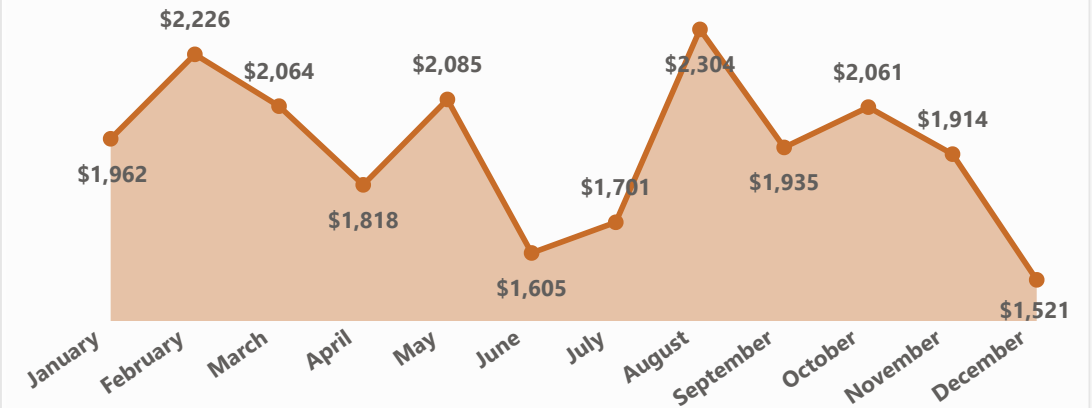


9

Total Products

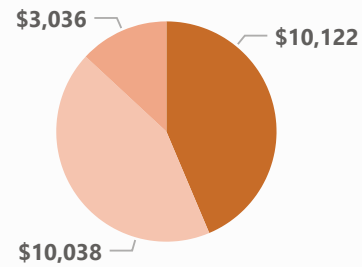


### Sales by Month

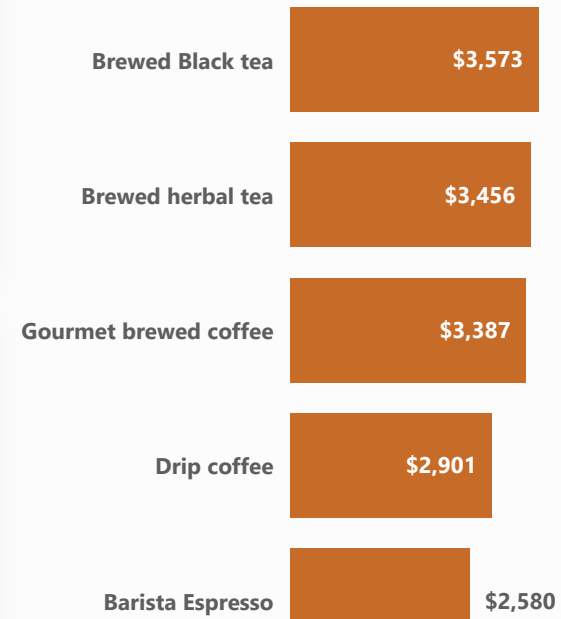


### Sales by TimePeriod

● Morning ● Afternoon ● Evening

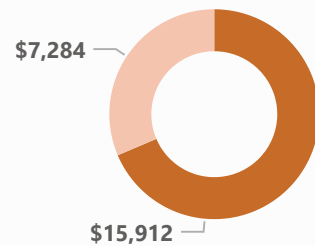


### Which Product Generate Highest Sales?



### Sales by Working Days

● Weekday ● Weekend



### Quarter

### QTD Sales

### QTD Sales QoQ%

Qtr 1	January	1962		
	February	4188		
	March	6252		
Qtr 2	April	1818	◇	-7.34%
	May	3903	◇	-6.81%
	June	5508	◇	-11.90%
Qtr 3	July	1701	◇	-6.44%
	August	4005	▲	2.61%
	September	5940	▲	7.84%
Qtr 4	October	2061	●	21.16%
	November	3975	▲	-0.75%
	December	5496	◇	-7.47%



Refresh