

Management Analytics Dashboard

Total Hours Work

134K


AvgSalary

78.83K

Avg Project Count

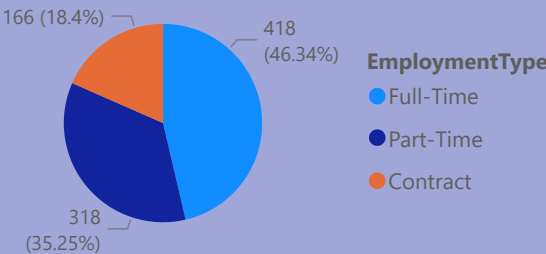
5.51

Sum of HoursWorked and Count of ProjectCount

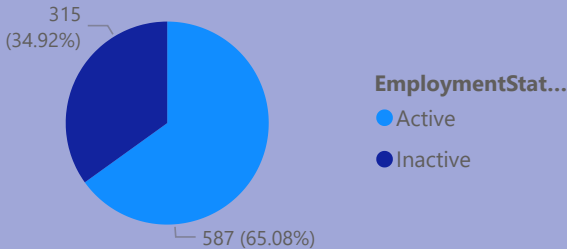


EmployeeName	Sum of HoursWorked
Employee 770	793
Employee 852	768
Employee 424	716
Employee 842	679
Employee 300	664
Employee 337	660
Employee 433	615
Total	133844

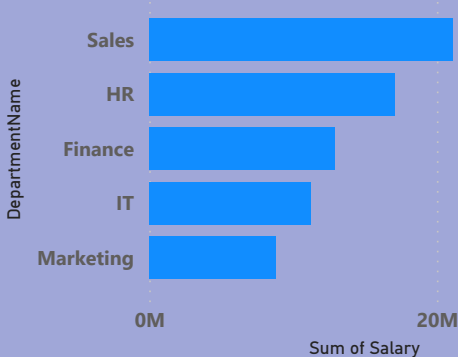
Count of DepartmentID by EmploymentType



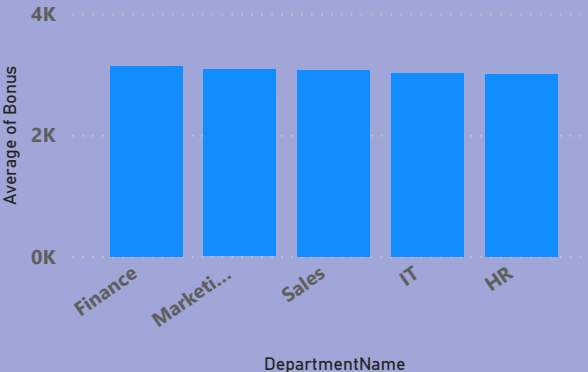
Count of EmployeeID by EmploymentStatus



Sum of Salary by DepartmentName



Average of Bonus by DepartmentName



Average of Salary by EmploymentType

