

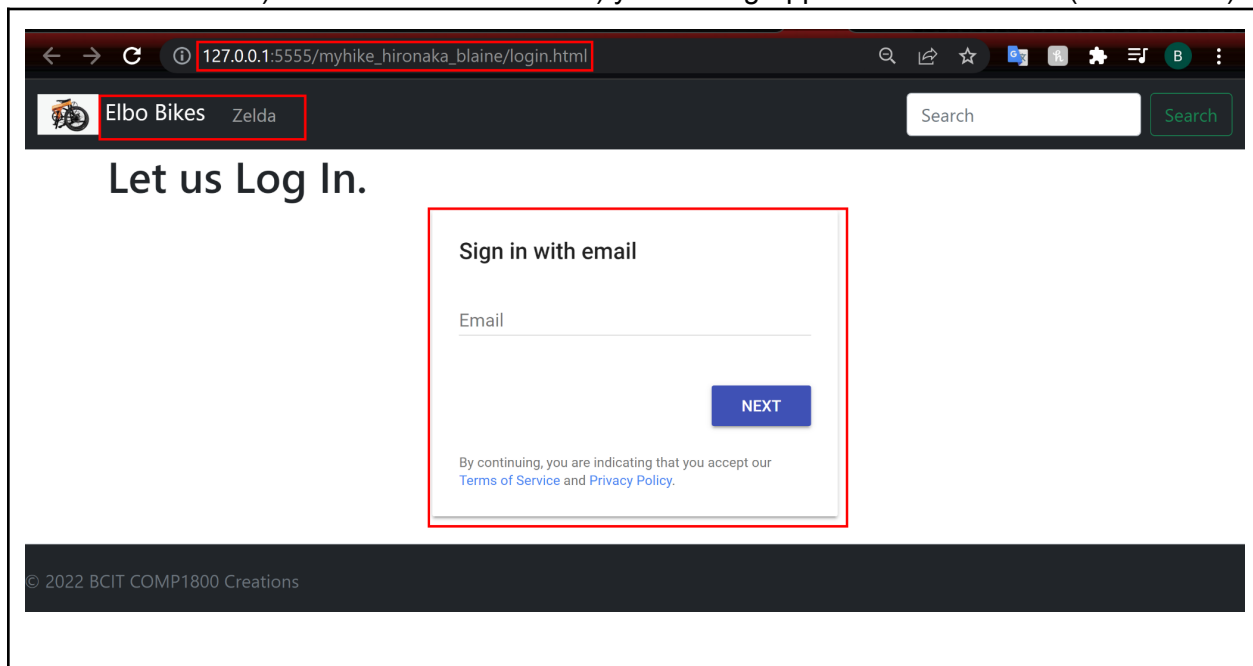
Demo #08 - Handin Template (Firebase Intro & Authentication)

-
- ✓ Please “Make a copy” of this google doc file for yourself.
 - ✓ Please name the file: lastname_firstname_demo08.pdf
-

Screen Capture #1: Show your hiking login.html page

This screen capture should show:


- The Firebase UI widget
- Annotate: 1) URL in the search bar 2) your Hiking App name somewhere (customized)

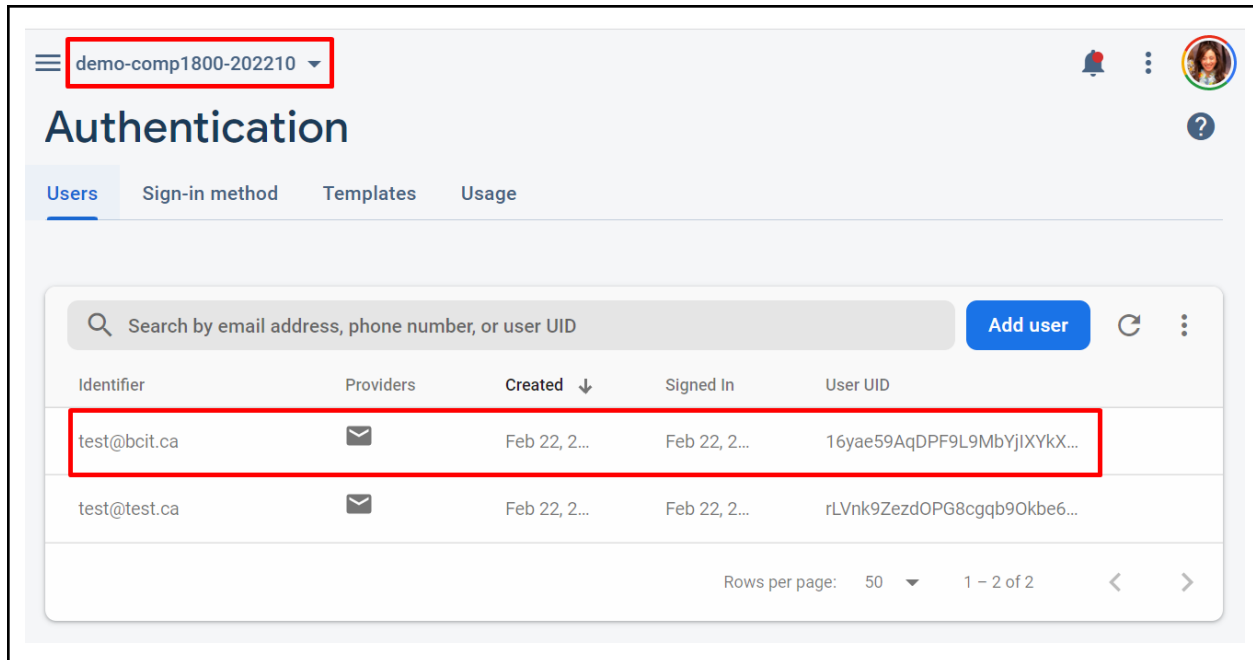


Screen Capture #2: Show user authenticated in your Firebase Console

This screen capture should show:

- At least one user who successfully logged-in
- Annotate: 1) name of your Firebase App 2) Row showing the timestamp and User UID





Screen Capture #3: Show your hiking Main.html page

This screen capture should show:

- “You are logged in to Elmo’s Hiking App” message (customized in some way)
- Annotate: 1) URL in the search bar 2) the message to logged in user (customized)

