



FILTER PANEL

Outlet Location...
All

Outlet Size
All

Item Type
All



1.20M

Total Sales



140.99

Avg sales



9K

No of items



3.92

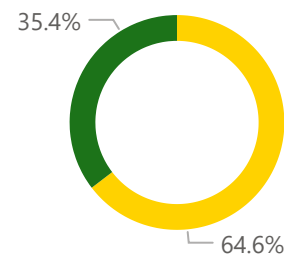
Avg rating



Total Sales Avg sales No of items Avg rating

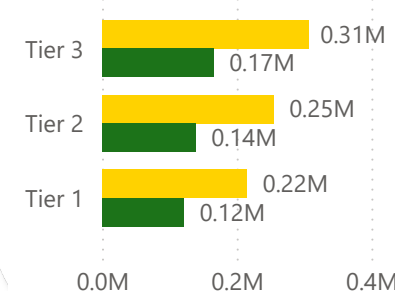
Fat Content

Low Fat Regular

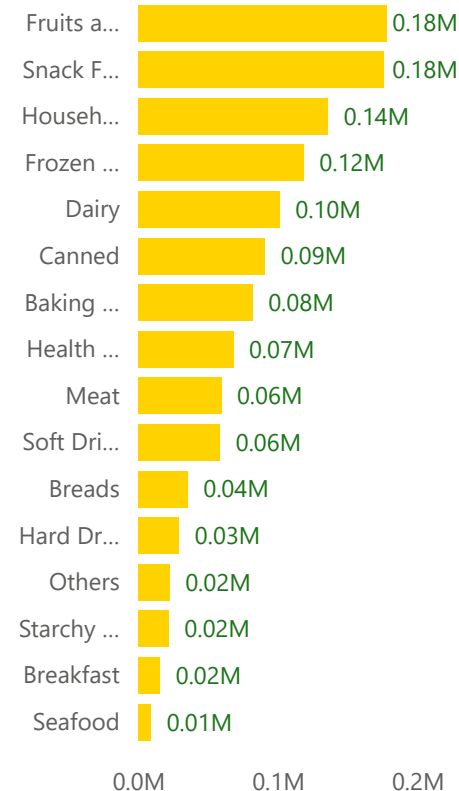


Outlet Location

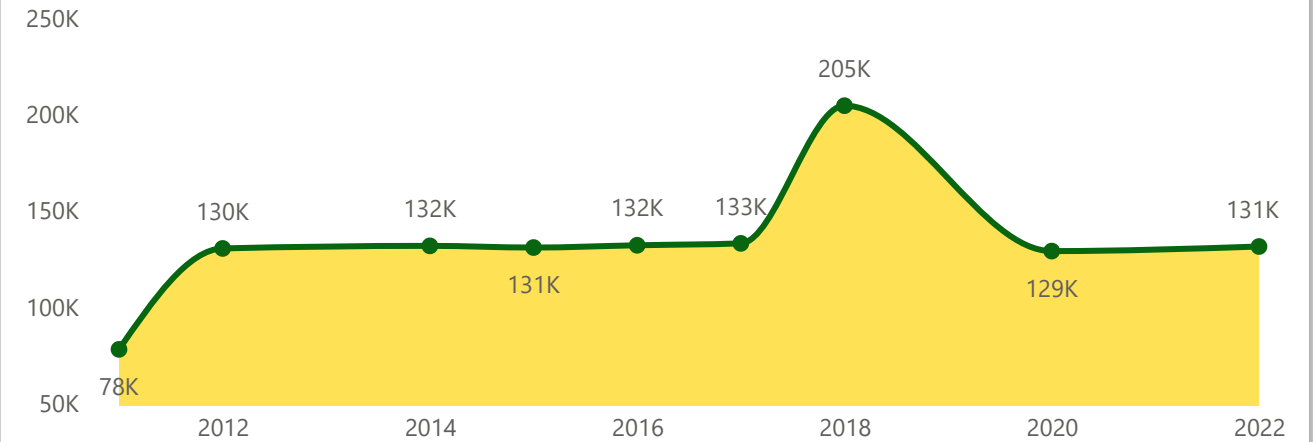
Low Fat Regular



Item Type

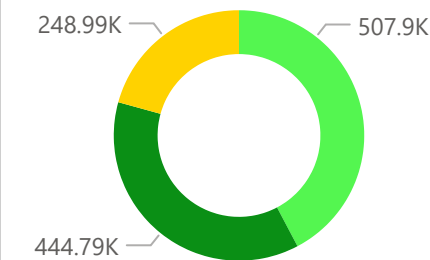


Outlet Establishment Year

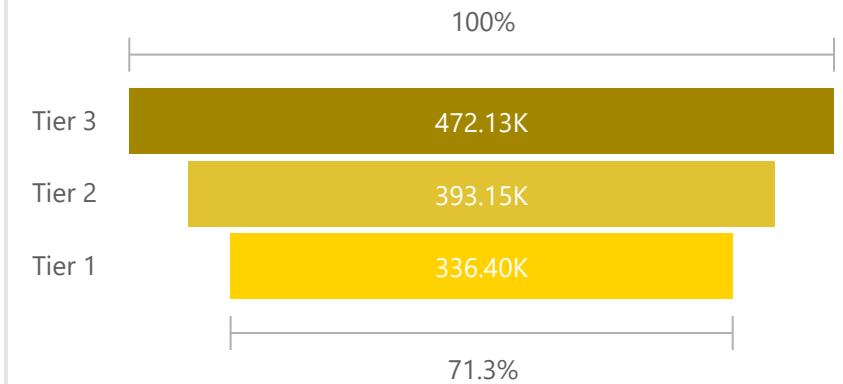


Outlet Size

Medium Small High



Outlet Location Type



Outlet Type	Total Sales	Avg sales	No of items	Avg rating
Supermarket Type3	1,30,714.67	139.80	935	3.91
Supermarket Type2	1,31,477.78	141.68	928	3.93
Grocery Store	1,51,939.15	140.29	1083	3.93
Supermarket Type1	7,87,549.89	141.21	5577	3.92
Total	12,01,681.49	140.99	8523	3.92