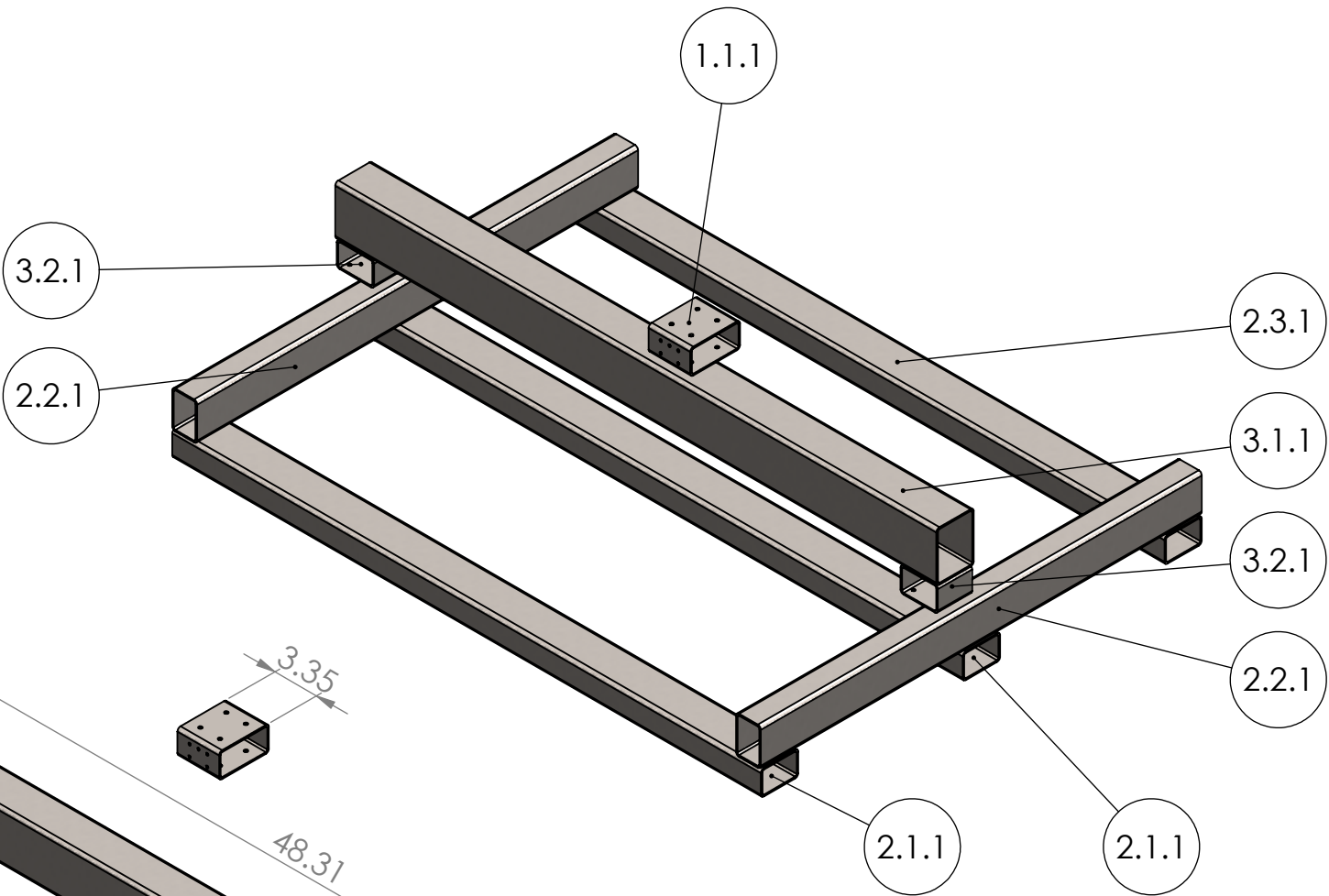
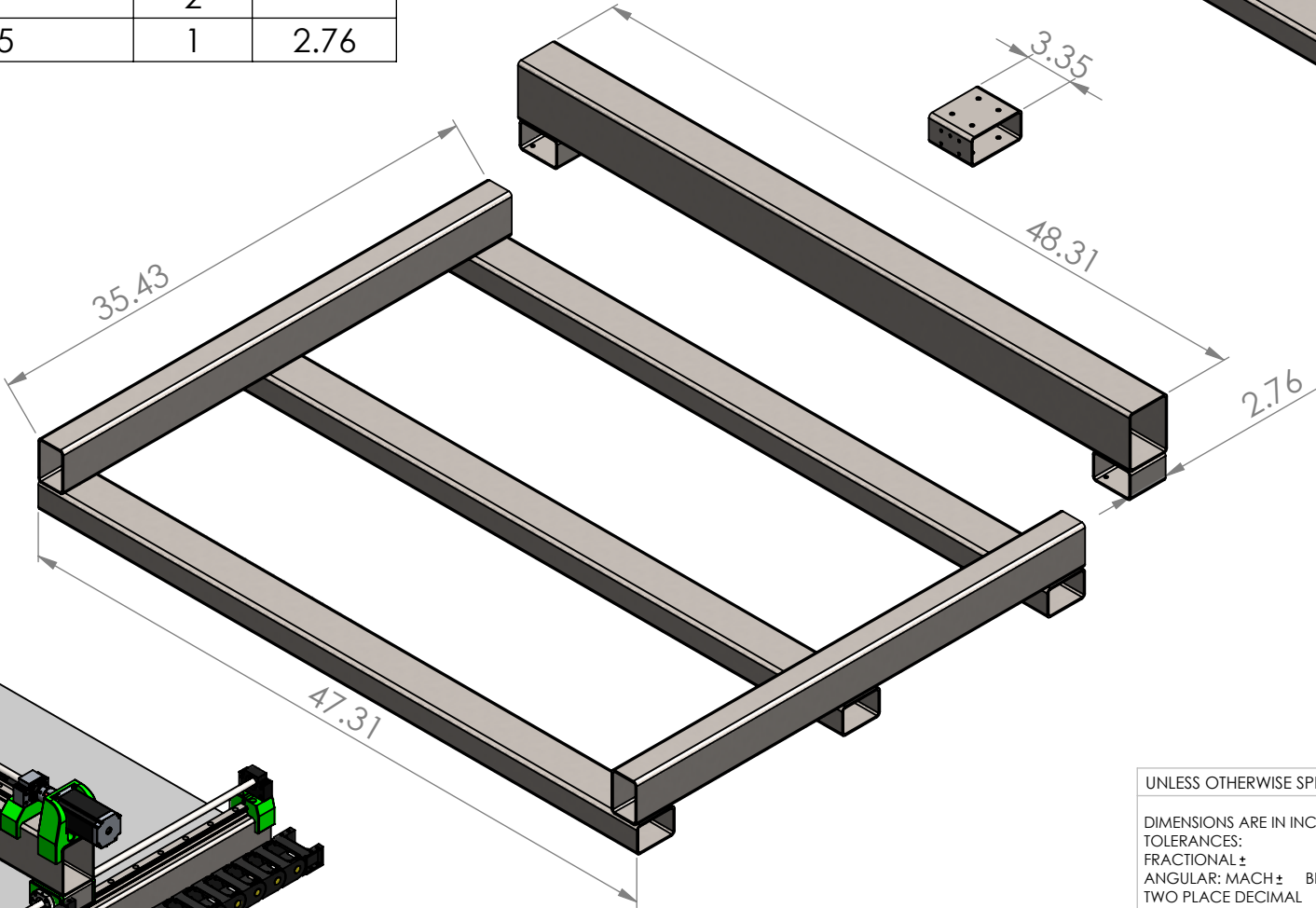
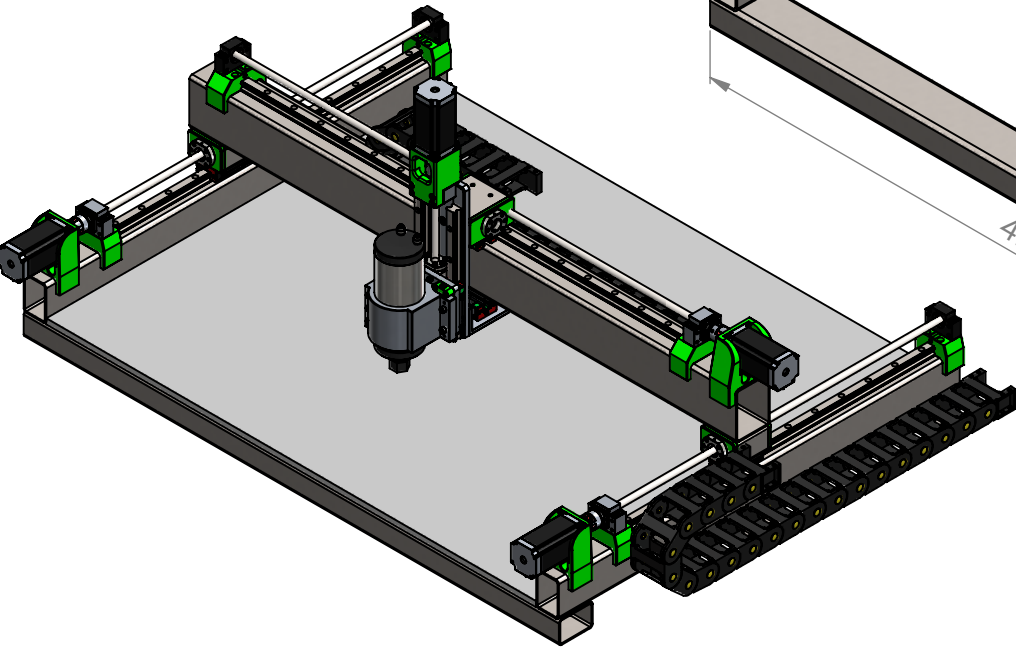


ITEM NO.	PART NUMBER	DESCRIPTION	QTY.	LENGTH
1	y-axis		1	
1.1	steel_zbox		1	
1.1.1		TR4X2X.125	1	3.35
2	base		1	
2.1	steel_base		2	
2.1.1		TR3X2X.125	1	47.31
2.2	steel_sides		2	
2.2.1		TR3X2X.125	1	35.43
2.3	steel_base		1	
2.3.1		TR3X2X.125	1	47.31
3	gantry		1	
3.1	steel_gantry		1	
3.1.1		TR4X3X.125	1	48.31
3.2	steel_rollers		2	
3.2.1		TR3X2X.125	1	2.76



STEEL	TOTAL LENGTH (in)	TOTAL LENGTH(feet)
TR4X2X.125	3.35	0.2791667
TR3X2X.125	218.31	18.1925
TR4X3X.125	48.31	4.0258333

UNLESS OTHERWISE SPECIFIED:

DIMENSIONS ARE IN INCHES
TOLERANCES:
FRACTIONAL ±
ANGULAR: MACH ± BEND ±
TWO PLACE DECIMAL ±
THREE PLACE DECIMAL ±

INTERPRET GEOMETRIC
TOLERANCING PER:

MATERIAL
STEEL

FINISH
PAINTED

DO NOT SCALE DRAWING

NAME
DATE

DRAWN

CHECKED

ENG APPR.

MFG APPR.

Q.A.

COMMENTS:

Dim = standard size PrintNC
(900mmx1200mm) wasteboard

TITLE:

PrintNC
STEEL ONLY

SIZE

DWG. NO.

REV

B CNC_Steel

SCALE: 1:10 WEIGHT:

SHEET 1 OF 1