

# Credit Card Transaction Report

Q1

Q2

Q3

Q4

week\_start\_date

All

Revenue

55M

Transaction  
Amt

45M

Total Interest

8M

Transaction  
Count

656K

Revenue by Credit Chip Use

Swipe

35M

Chip

17M

Online

3M

Gold

Platinu...

Silver

Blue

Low

Med

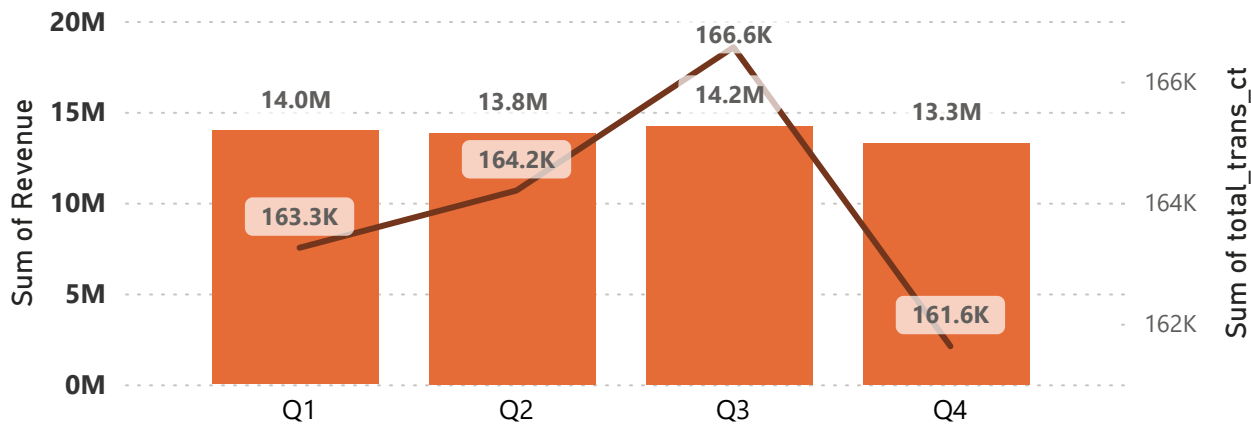
High

F

M

QTR Revenue and total trans count

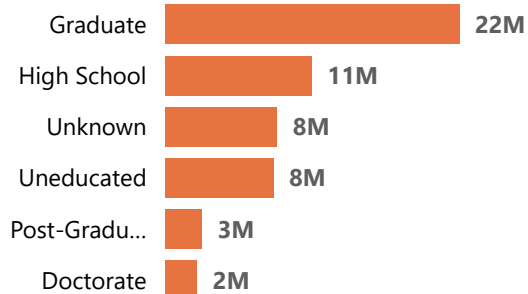
Sum of Revenue Sum of total\_trans\_ct



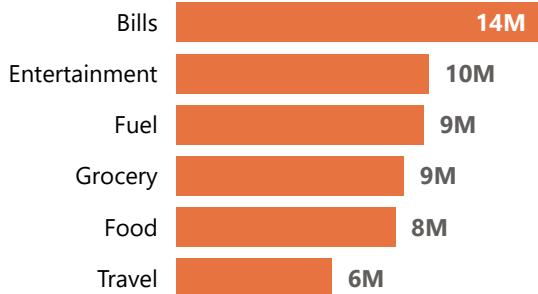
card\_category Sum of Revenue Sum of total\_trans\_amt Sum of interest\_earned

Silver	5586332	4586746	812081
Platinum	1135608	953314	161629
Gold	2454072	2024078	373784
Blue	46139398	36957875	6495888
Total	55315410	44522013	7843382

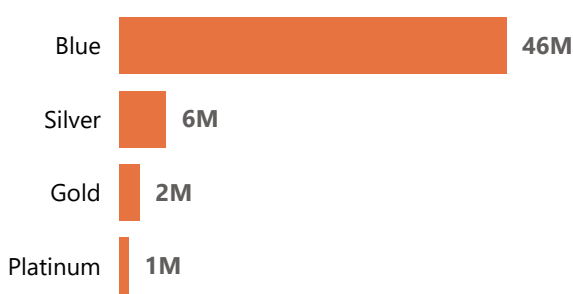
Revenue by Education



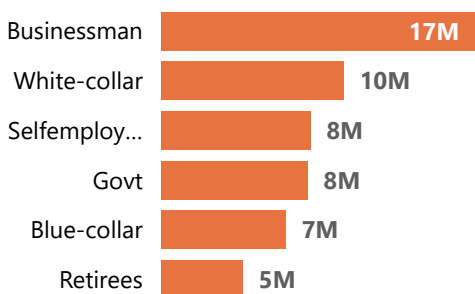
Revenue by Expenditure type



Revenue by Card Type



Revenue by Job



# Credit Card Customer Report

Q1

Q2

Q3

Q4

week\_start\_date

All

Revenue

55M

Income

576M

Interest

8M

CSS

3.19

F

M

M

F

30M

25M

Gold

Platinu...

Silver

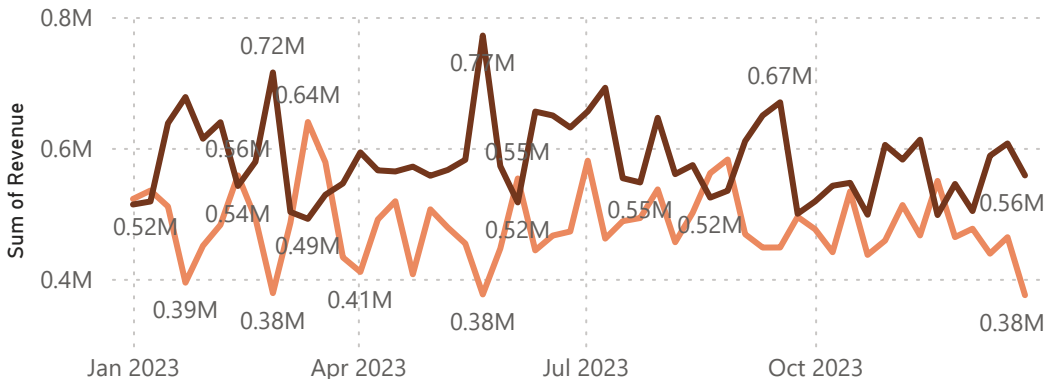
Blue

Low

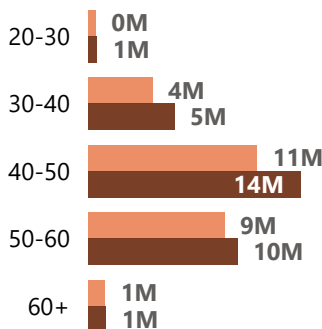
Med

High

## Revenue by Week

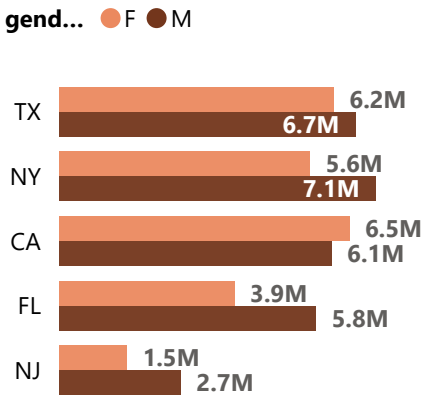


## Revenue by Age

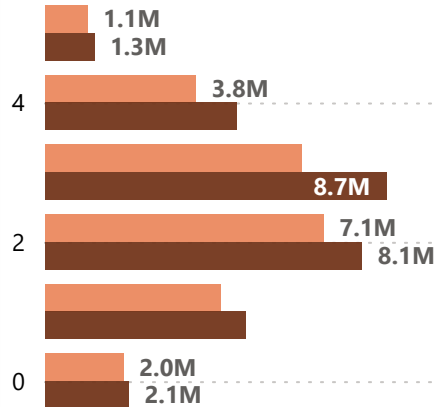


customer_job	Sum of Revenue	Sum of income	Sum of interest_earned
Blue-collar	6904279	72262158	952801
Businessman	17387832	186959919	2539390
Govt	8111701	88773989	1160016
Retirees	4535184	48675030	630359
Selfemployed	8261758	75313288	1119742
White-collar	10114656	103930055	1441074
Total	55315410	575914439	7843382

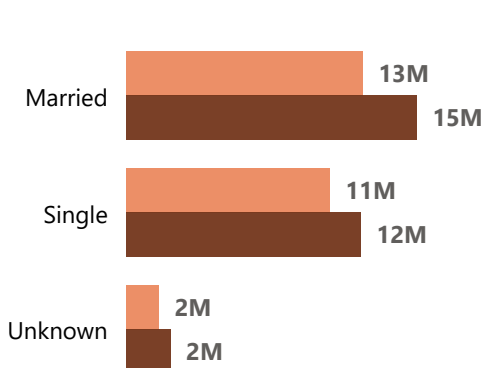
## Revenue by State



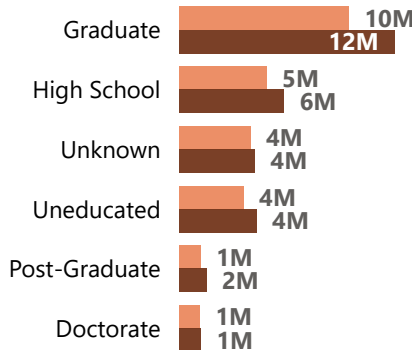
## Revenue by Dependent



## Revenue by Marital Status



## Revenue by Education



## Revenue by Income

