

Cucumber Report

28-Feb-2024, 11:31:23 pm

Start : Feb 28, 11:25:31.341 pm

End : Feb 28, 11:31:22.547 pm

Duration : 5 m 51.206 s

Features

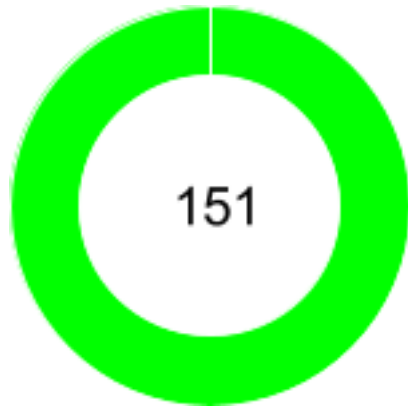
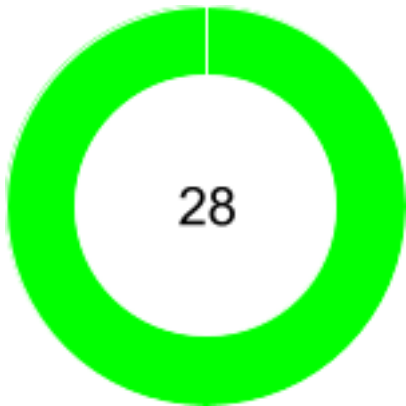
Scenarios

Steps

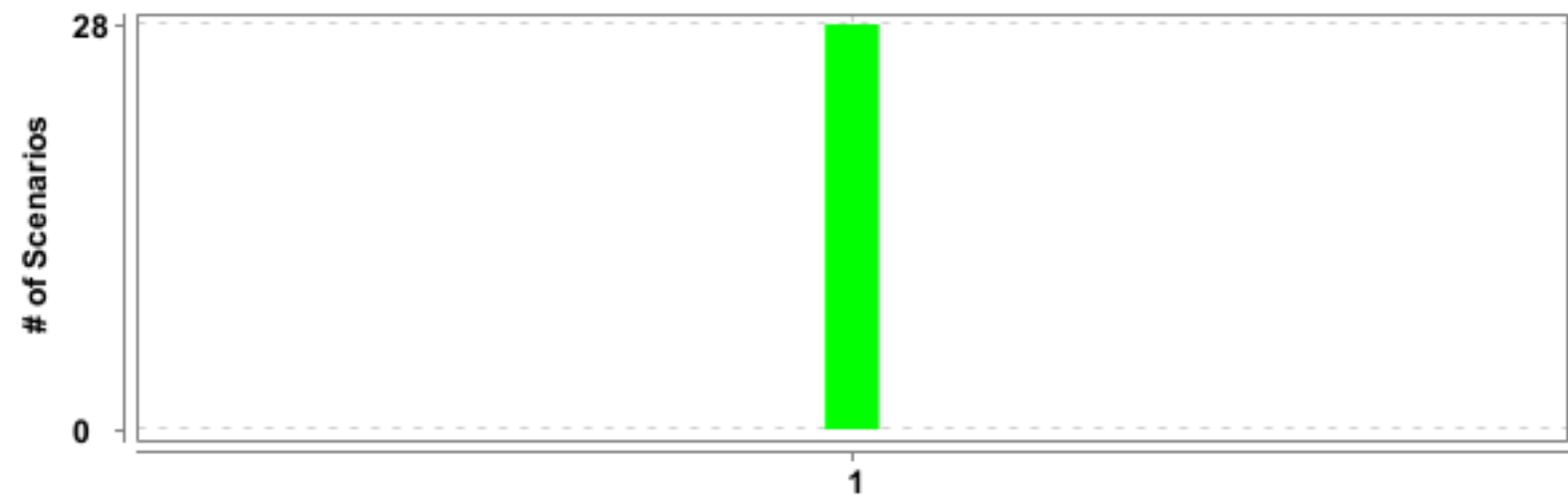
PASSED - 1
FAILED - 0
SKIPPED - 0

PASSED - 28
FAILED - 0
SKIPPED - 0

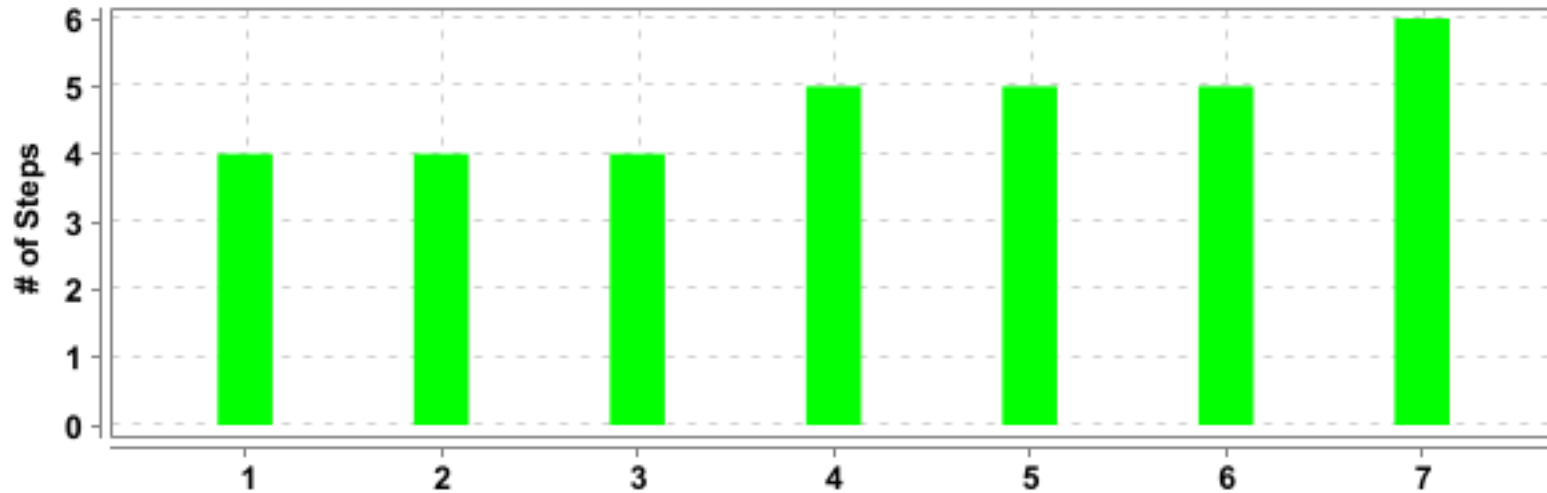
PASSED - 151
FAILED - 0
SKIPPED - 0



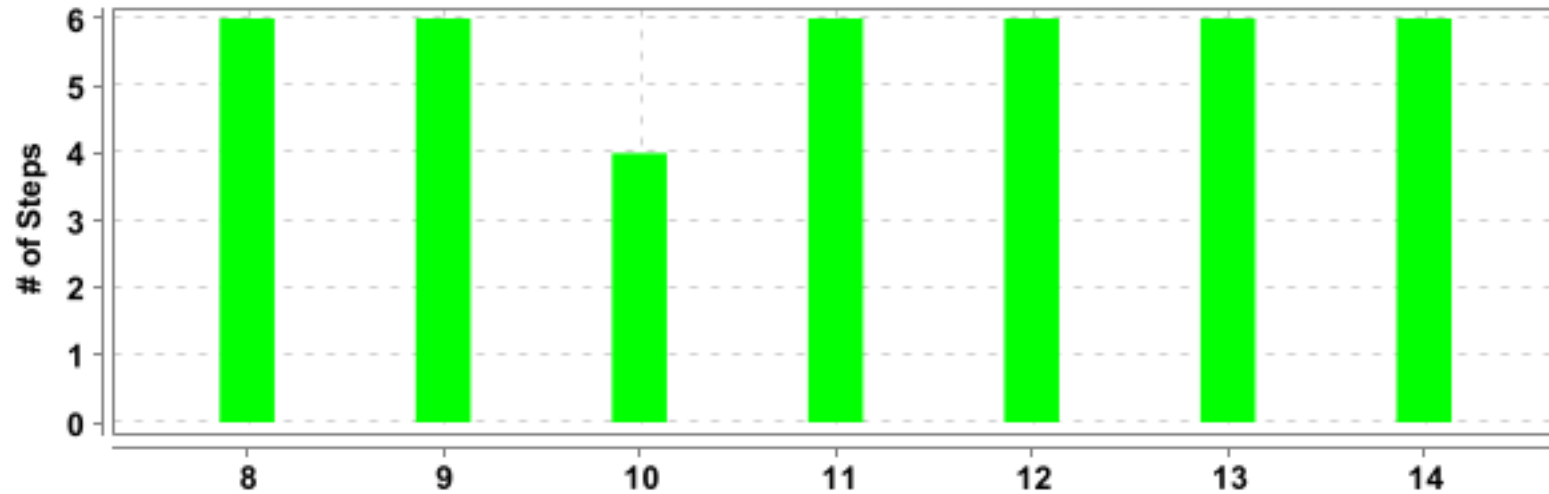
Feature		Scenario				Step			
Name	Duration	T	P	F	S	T	P	F	S
<u>Companies Page Functionality</u>	5 m 51.206 s	28	28	0	0	151	151	0	0



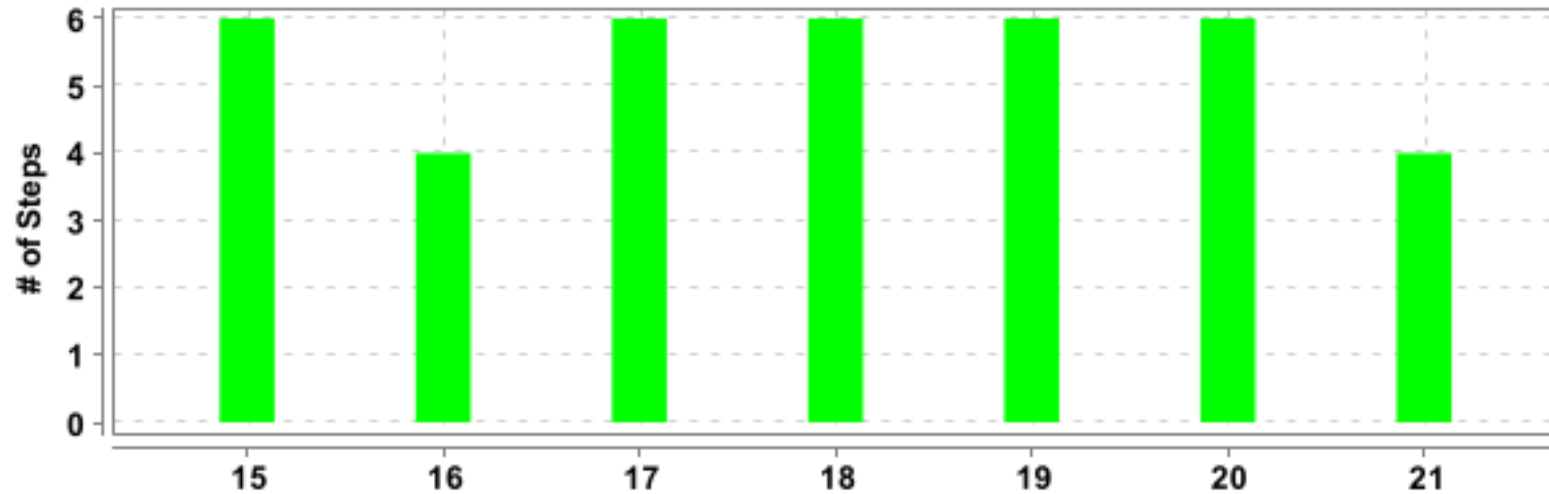
#	Feature Name	T	P	F	S	Duration
1	<u>Companies Page Functionality</u>	28	28	0	0	5 m 51.206 s



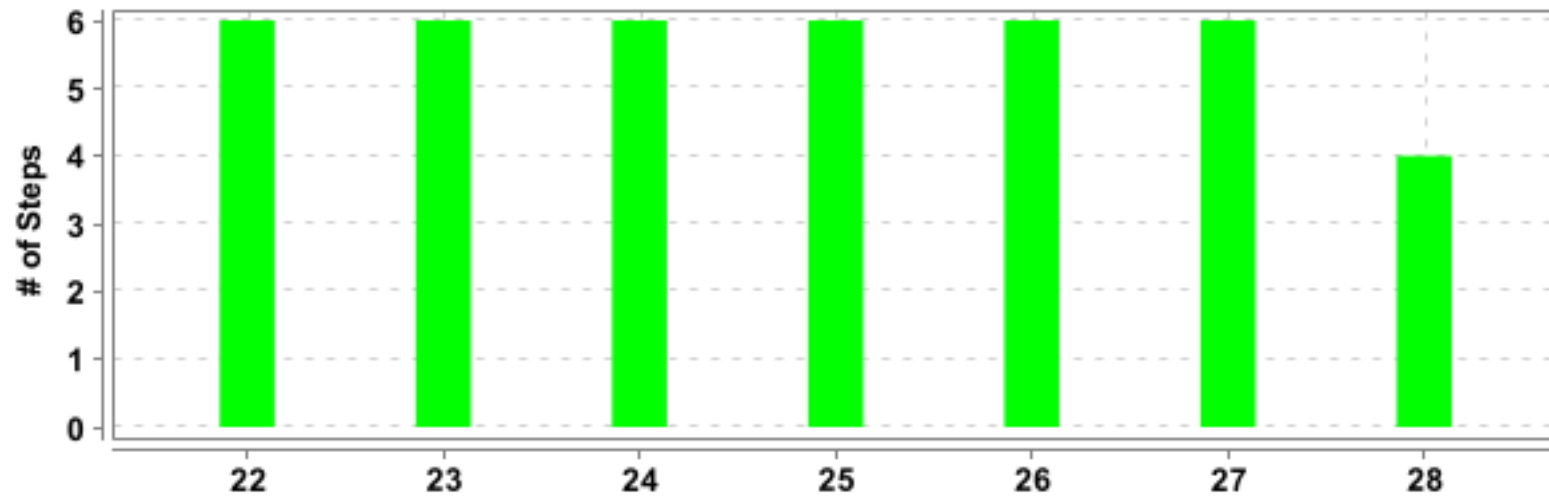
#	Feature Name	Scenario Name	T	P	F	S	Duration
1	<u>Companies Page Functionality</u>	<u>40. user should be on Statistics tab in the company</u>	4	4	0	0	10.924 s
2	<u>Companies Page Functionality</u>	<u>41. Royalty & Fidesic widget should be displayed</u>	4	4	0	0	10.200 s
3	<u>Companies Page Functionality</u>	<u>42. Add button should be displayed</u>	4	4	0	0	9.673 s
4	<u>Companies Page Functionality</u>	<u>43. Create Royalty & Fidesic record title should be displayed on PopUp</u>	5	5	0	0	14.282 s
5	<u>Companies Page Functionality</u>	<u>44. add button should be displayed on Royalty & Fidesic PopUp</u>	5	5	0	0	13.479 s
6	<u>Companies Page Functionality</u>	<u>45. close button should be displayed on Royalty & Fidesic PopUp</u>	5	5	0	0	12.239 s
7	<u>Companies Page Functionality</u>	<u>46. Licence number error message should be displayed on Royalty & Fidesic PopUp</u>	6	6	0	0	12.334 s



#	Feature Name	Scenario Name	T	P	F	S	Duration
8	<u>Companies Page Functionality</u>	<u>47. user should be able to Create Royalty & Fidesic record</u>	6	6	0	0	17.634 s
9	<u>Companies Page Functionality</u>	<u>48. user should be able to update Royalty & Fidesic record</u>	6	6	0	0	14.331 s
10	<u>Companies Page Functionality</u>	<u>49. user should be able to delete Royalty & Fidesic record</u>	4	4	0	0	10.530 s
11	<u>Companies Page Functionality</u>	<u>50. user should be able to close Check Off List PopUp</u>	6	6	0	0	13.198 s
12	<u>Companies Page Functionality</u>	<u>51. User should see an validation message for Name</u>	6	6	0	0	12.538 s
13	<u>Companies Page Functionality</u>	<u>52. User should see an validation message for Date</u>	6	6	0	0	11.687 s
14	<u>Companies Page Functionality</u>	<u>53. User should be able to create Check Off List Record</u>	6	6	0	0	16.109 s


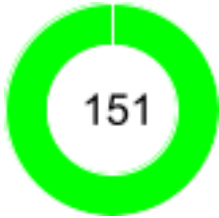


#	Feature Name	Scenario Name	T	P	F	S	Duration
15	<u>Companies Page Functionality</u>	<u>54. user should be able to update Check Off List record</u>	6	6	0	0	13.018 s
16	<u>Companies Page Functionality</u>	<u>55. user should be able to delete check off list record</u>	4	4	0	0	10.434 s
17	<u>Companies Page Functionality</u>	<u>56. user should be able to close Reconciled Date PopUp</u>	6	6	0	0	11.606 s
18	<u>Companies Page Functionality</u>	<u>57. User should see an validation message for Account Name</u>	6	6	0	0	9.720 s
19	<u>Companies Page Functionality</u>	<u>58. User should be able to create Reconciled Dates record</u>	6	6	0	0	14.201 s
20	<u>Companies Page Functionality</u>	<u>59. User should be able to Edit Reconciled Dates record</u>	6	6	0	0	15.871 s
21	<u>Companies Page Functionality</u>	<u>60. user should be able to delete Reconciled Date record</u>	4	4	0	0	10.138 s

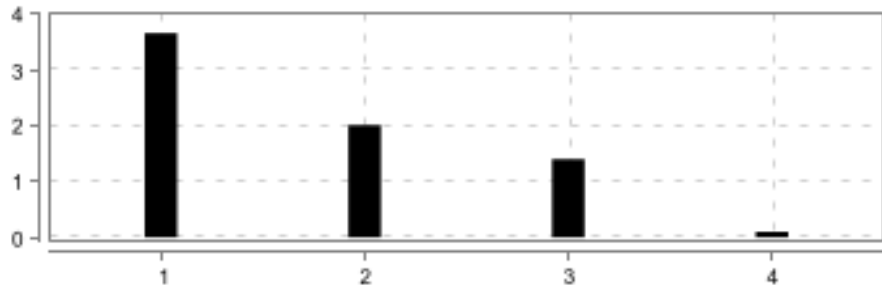



#	Feature Name	Scenario Name	T	P	F	S	Duration
22	<u>Companies Page Functionality</u>	<u>61. user should be able to close New Loan Payment PopUp</u>	6	6	0	0	10.501 s
23	<u>Companies Page Functionality</u>	<u>62. User should see an validation message for Loan Name</u>	6	6	0	0	10.235 s
24	<u>Companies Page Functionality</u>	<u>63. User should see an validation message for Payment Date</u>	6	6	0	0	9.536 s
25	<u>Companies Page Functionality</u>	<u>64. User should see an validation message for Amount</u>	6	6	0	0	9.450 s
26	<u>Companies Page Functionality</u>	<u>65. User should be able to create loan payment Record</u>	6	6	0	0	17.763 s
27	<u>Companies Page Functionality</u>	<u>66. User should be able to edit loan payment Record</u>	6	6	0	0	16.708 s
28	<u>Companies Page Functionality</u>	<u>67. user should be able to delete Loan Payment record</u>	4	4	0	0	11.823 s

Companies Page Functionality

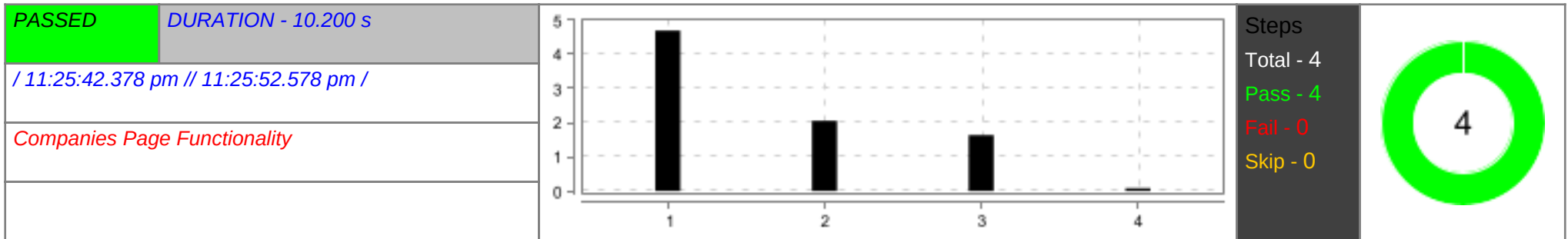
PASSED	DURATION - 5 m 51.206 s	Scenarios Total - 28 Pass - 28 Fail - 0 Skip - 0		Steps Total - 151 Pass - 151 Fail - 0 Skip - 0	
/ 11:25:31.341 pm // 11:31:22.547 pm /					

40. user should be on Statistics tab in the company

<div>PASSED</div>	<div>DURATION - 10.924 s</div>	<div></div>	<div>Steps</div> <div>Total - 4</div> <div>Pass - 4</div> <div>Fail - 0</div> <div>Skip - 0</div>	<div></div>
<div>/ 11:25:31.347 pm // 11:25:42.271 pm /</div>				
<div>Companies Page Functionality</div>				

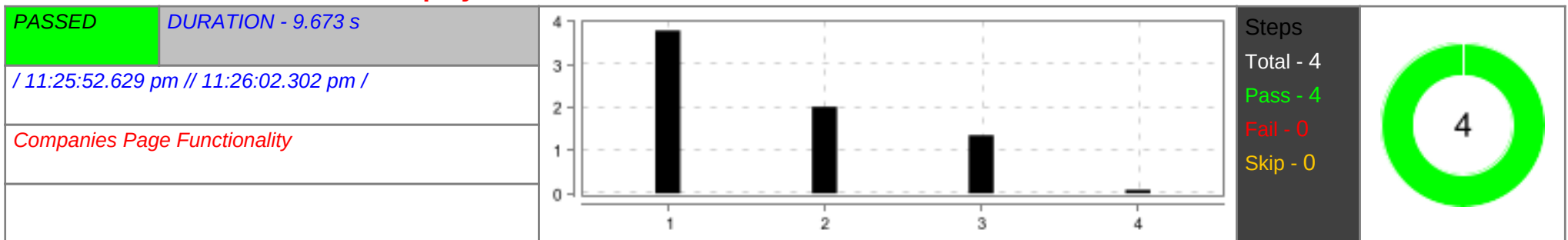
#	Step / Hook Details		Status	Duration
1	Given User has already logged in to application		PASSED	3.657 s
	username	password		
	admin@ontrack.com	Admin@12345		
2	And User is on Companies page url "https://beta.cisin.com:4991/"		PASSED	2.014 s
3	When user should be able to select company in the company page		PASSED	1.401 s
4	Then user should be on Statistics tab in the company"Statistics"		PASSED	0.102 s

41. Royalty & Fidesic widget should be displayed



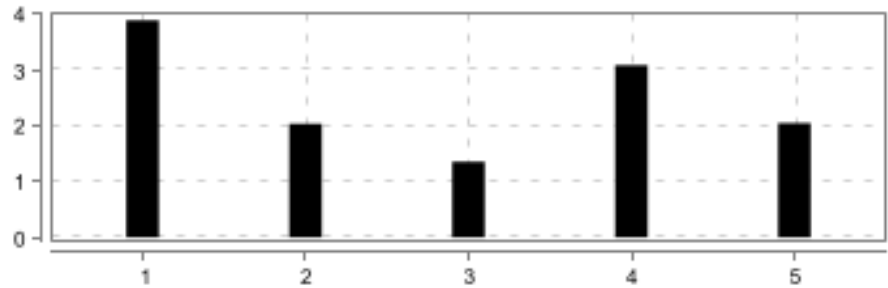

#	Step / Hook Details	Status	Duration	
1	Given User has already logged in to application	PASSED	4.695 s	
	username			password
	admin@ontrack.com			Admin@12345
2	And User is on Companies page url "https://beta.cisin.com:4991/"	PASSED	2.052 s	
3	When user should be able to select company in the company page	PASSED	1.633 s	
4	Then "Royalty & Fidesic" widget should be displayed	PASSED	0.079 s	

42. Add button should be displayed



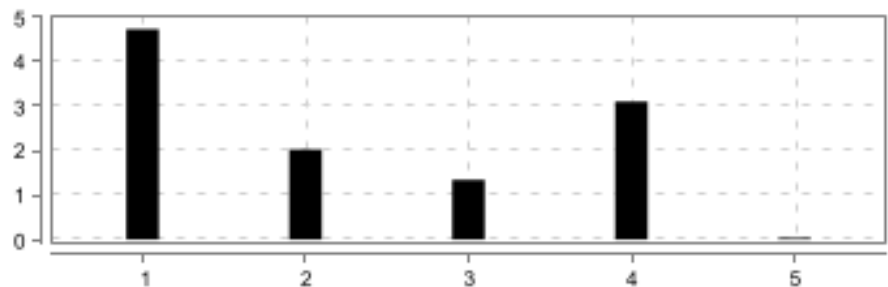

#	Step / Hook Details	Status	Duration	
1	Given User has already logged in to application	PASSED	3.794 s	
	username			password
	admin@ontrack.com			Admin@12345
2	And User is on Companies page url "https://beta.cisin.com:4991/"	PASSED	2.015 s	
3	When user should be able to select company in the company page	PASSED	1.356 s	
4	Then Add button should be displayed	PASSED	0.085 s	

43. Create Royalty & Fidesic record title should be displayed on PopUp

<div>PASSED</div>	<div>DURATION - 14.282 s</div>	<div></div>	<div>Steps</div> <div>Total - 5</div> <div>Pass - 5</div> <div>Fail - 0</div> <div>Skip - 0</div>	<div></div>
<div>/ 11:26:02.359 pm // 11:26:16.641 pm /</div>				
<div>Companies Page Functionality</div>				

#	Step / Hook Details	Status	Duration	
1	Given User has already logged in to application	PASSED	3.888 s	
	username			password
	admin@ontrack.com			Admin@12345
2	And User is on Companies page url "https://beta.cisin.com:4991/"	PASSED	2.035 s	
3	When user should be able to select company in the company page	PASSED	1.353 s	
4	And user should be clicked on add button of Royalty & Fidesic record	PASSED	3.083 s	
5	Then "Create Royalty & Fidesic record" title should be displayed	PASSED	2.046 s	

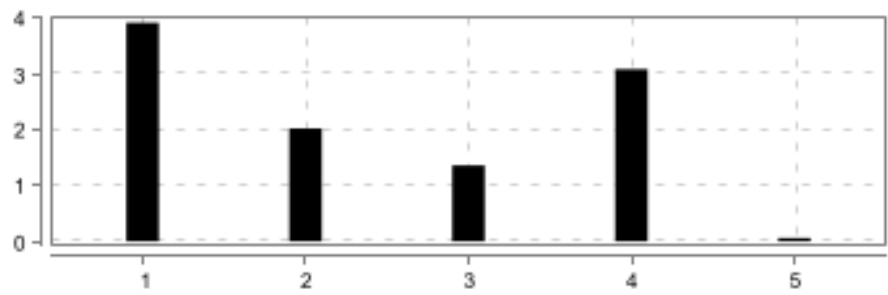

44. add button should be displayed on Royalty & Fidesic PopUp

<div>PASSED</div>	<div>DURATION - 13.479 s</div>	<div></div>	<div><div>Steps</div><div>Total - 5</div><div>Pass - 5</div><div>Fail - 0</div><div>Skip - 0</div></div>	<div></div>
<div>/ 11:26:16.692 pm // 11:26:30.171 pm /</div>				
<div>Companies Page Functionality</div>				

#	Step / Hook Details	Status	Duration	
1	Given User has already logged in to application	PASSED	4.727 s	
	username			password
	admin@ontrack.com			Admin@12345
2	And User is on Companies page url "https://beta.cisin.com:4991/"	PASSED	2.020 s	
3	When user should be able to select company in the company page	PASSED	1.342 s	

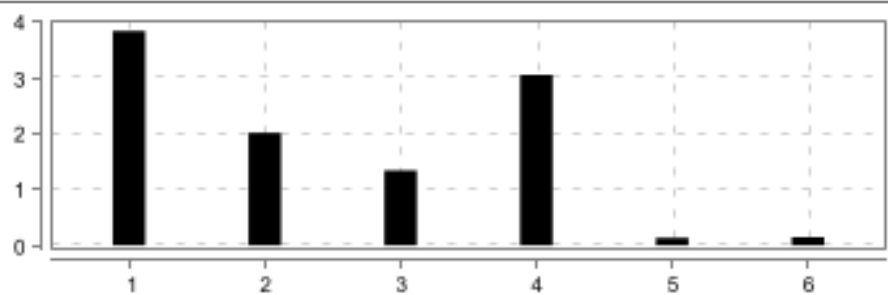
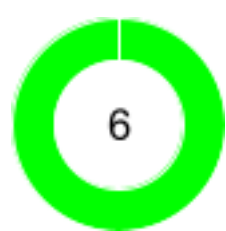
#	Step / Hook Details	Status	Duration
4	And user should be clicked on add button of Royalty & Fidesic record	PASSED	3.098 s
5	Then add button should be displayed on Royalty & Fidesic PopUp	PASSED	0.034 s

45. close button should be displayed on Royalty & Fidesic PopUp

PASSED		DURATION - 12.239 s			<div>Steps</div> <div>Total - 5</div> <div>Pass - 5</div> <div>Fail - 0</div> <div>Skip - 0</div>	
/ 11:26:30.221 pm // 11:26:42.460 pm /						
Companies Page Functionality						

#	Step / Hook Details		Status	Duration
1	Given User has already logged in to application		PASSED	3.920 s
	username	password		
	admin@ontrack.com	Admin@12345		
2	And User is on Companies page url "https://beta.cisin.com:4991/"		PASSED	2.022 s
3	When user should be able to select company in the company page		PASSED	1.358 s
4	And user should be clicked on add button of Royalty & Fidesic record		PASSED	3.085 s
5	Then close button should be displayed on Royalty & Fidesic PopUp		PASSED	0.057 s

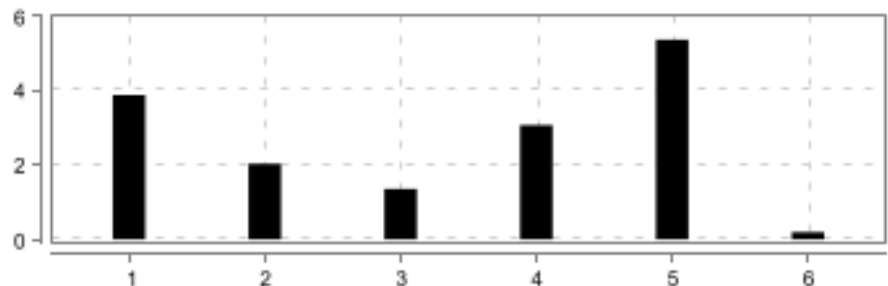

46. Licence number error message should be displayed on Royalty & Fidesic PopUp

PASSED		DURATION - 12.334 s			Steps Total - 6 Pass - 6 Fail - 0 Skip - 0	
/ 11:26:42.512 pm // 11:26:54.846 pm /						
Companies Page Functionality						

#	Step / Hook Details	Status	Duration
1	Given User has already logged in to application	PASSED	3.843 s

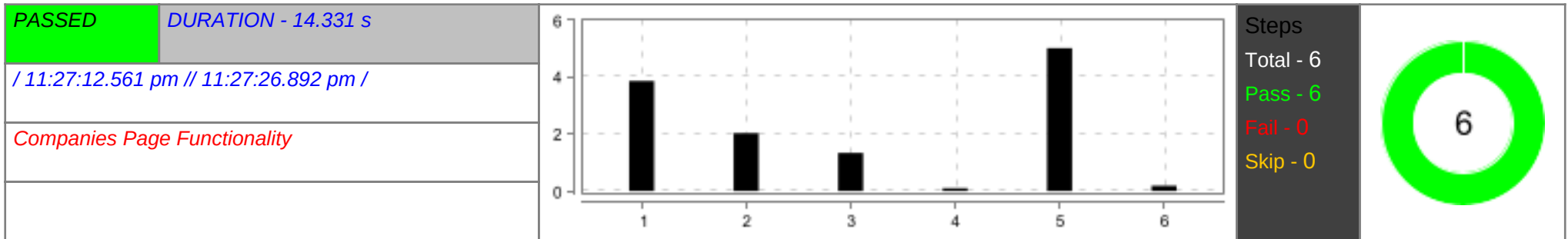
#	Step / Hook Details		Status	Duration
	username	password		
	admin@ontrack.com	Admin@12345		
2	And User is on Companies page url "https://beta.cisin.com:4991/"		PASSED	2.015 s
3	When user should be able to select company in the company page		PASSED	1.342 s
4	And user should be clicked on add button of Royalty & Fidesic record		PASSED	3.056 s
5	And user should be clicked add button on Royalty & Fidesic PopUp		PASSED	0.133 s
6	Then user should be able to see the licence error message"License number can't be blank.License number is not a number"		PASSED	0.144 s

47. user should be able to Create Royalty & Fidesic record

PASSED		DURATION - 17.634 s			Steps Total - 6 Pass - 6 Fail - 0 Skip - 0	
/ 11:26:54.888 pm // 11:27:12.522 pm /						
Companies Page Functionality						

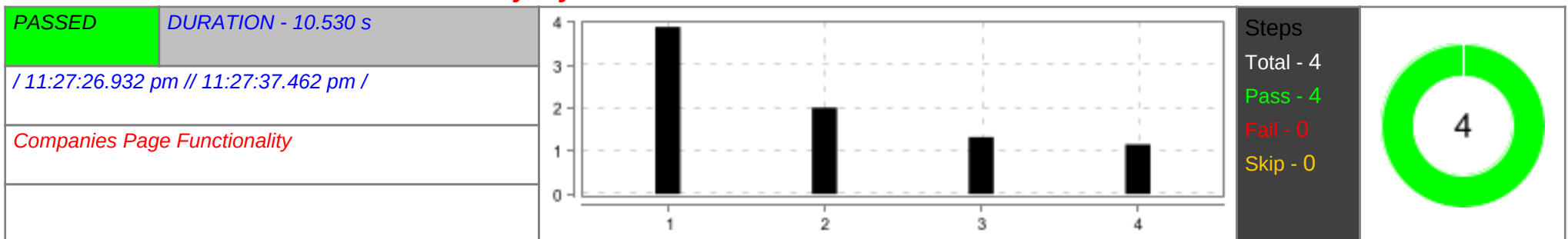
#	Step / Hook Details					Status	Duration
1	Given User has already logged in to application					PASSED	3.882 s
	username		password				
	admin@ontrack.com		Admin@12345				
2	And User is on Companies page url "https://beta.cisin.com:4991/"					PASSED	2.028 s
3	When user should be able to select company in the company page					PASSED	1.352 s
4	And user should be clicked on add button of Royalty & Fidesic record					PASSED	3.071 s
5	And user should be able to enter all the fields of Royalty & Fidesic record					PASSED	5.367 s
	title	royalty filed date	royalty audit date	royalty paid date	royalty invoice date		
	12345	February 20, 2024	February 20, 2024	February 20, 2024	February 20, 2024		
6	Then Royalty & Fidesic record should be displayed on Royalty & Fidesic widget					PASSED	0.193 s

48. user should be able to update Royalty & Fidesic record



#	Step / Hook Details					Status	Duration	
1	Given User has already logged in to application					PASSED	3.866 s	
	username		password					
	admin@ontrack.com		Admin@12345					
2	And User is on Companies page url "https://beta.cisin.com:4991/"					PASSED	2.032 s	
3	When user should be able to select company in the company page					PASSED	1.338 s	
4	And user should be clicked on edit button					PASSED	0.094 s	
5	And user should be able to update Royalty & Fidesic record					PASSED	5.018 s	
	title		royalty filed date	royalty audit date	royalty paid date			royalty invoice date
	45689		February 21, 2024	February 21, 2024	February 21, 2024			February 21, 2024
6	Then user should be able to see the update Royalty & Fidesic record"45689"					PASSED	0.184 s	

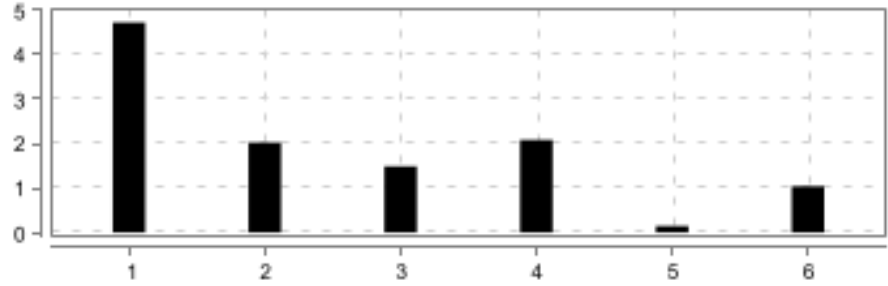

49. user should be able to delete Royalty & Fidesic record



#	Step / Hook Details	Status	Duration	
1	Given User has already logged in to application	PASSED	3.893 s	
	username			password
	admin@ontrack.com			Admin@12345

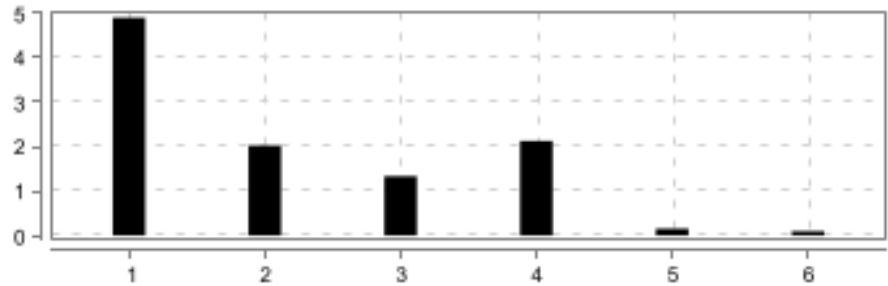

#	Step / Hook Details	Status	Duration
2	And User is on Companies page url "https://beta.cisin.com:4991/"	PASSED	2.009 s
3	When user should be able to select company in the company page	PASSED	1.328 s
4	And user should be able to delete Royalty & Fidesic record	PASSED	1.157 s

50. user should be able to close Check Off List PopUp

PASSED	DURATION - 13.198 s		Steps Total - 6 Pass - 6 Fail - 0 Skip - 0	
/ 11:27:37.532 pm // 11:27:50.730 pm /				
Companies Page Functionality				

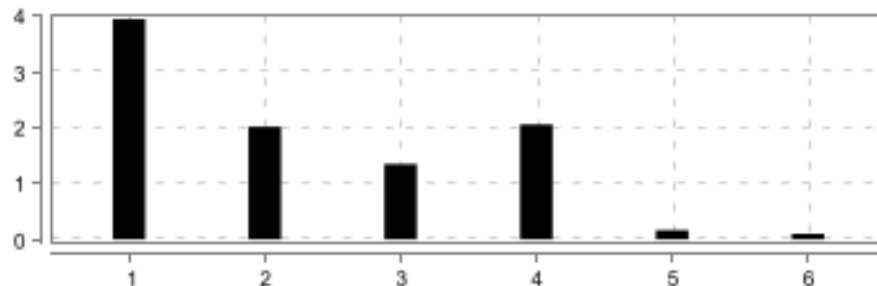

#	Step / Hook Details		Status	Duration
1	Given User has already logged in to application		PASSED	4.723 s
	username	password		
	admin@ontrack.com	Admin@12345		
2	And User is on Companies page url "https://beta.cisin.com:4991/"		PASSED	2.020 s
3	When user should be able to select company in the company page		PASSED	1.485 s
4	And user should be clicked on add button of check of list		PASSED	2.083 s
5	And user should be able to close Check Off List PopUp		PASSED	0.144 s
6	Then user should be close check off list popup successfully		PASSED	1.039 s

51. User should see an validation message for Name

PASSED		DURATION - 12.538 s			Steps Total - 6 Pass - 6 Fail - 0 Skip - 0	
/ 11:27:50.764 pm // 11:28:03.302 pm /						
Companies Page Functionality						

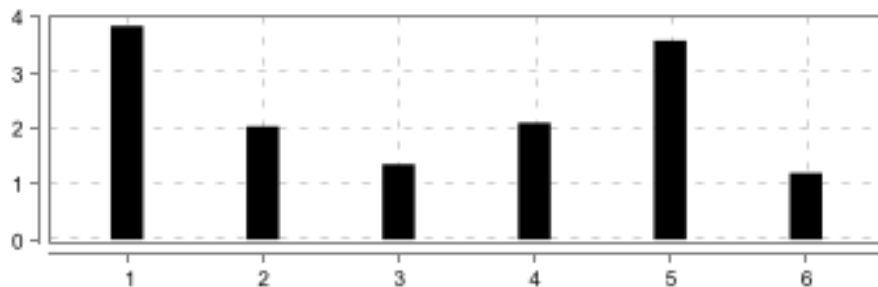

#	Step / Hook Details	Status	Duration
1	Given User has already logged in to application <div> <div>username</div> <div>password</div> <div>admin@ontrack.com</div> <div>Admin@12345</div> </div>	PASSED	4.894 s
2	And User is on Companies page url "https://beta.cisin.com:4991/"	PASSED	2.020 s
3	When user should be able to select company in the company page	PASSED	1.335 s
4	And user should be clicked on add button of check of list	PASSED	2.128 s
5	And user should be clicked on add button of check of list popup	PASSED	0.151 s
6	Then User should see an validation message for Name"Name can't be blank."	PASSED	0.094 s

52. User should see an validation message for Date

PASSED		DURATION - 11.687 s			<div>Steps</div> <div>Total - 6</div> <div>Pass - 6</div> <div>Fail - 0</div> <div>Skip - 0</div>	
/ 11:28:03.334 pm // 11:28:15.021 pm /						
Companies Page Functionality						

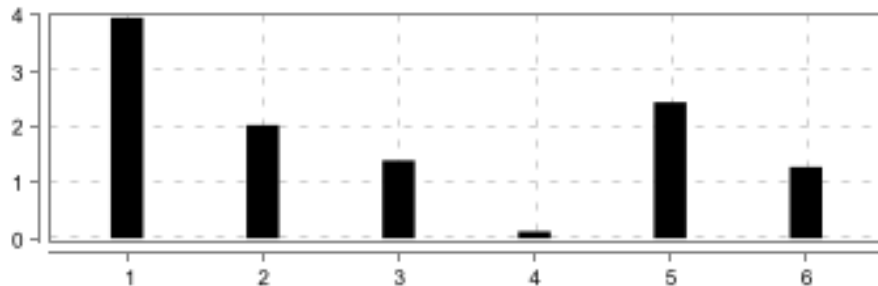

#	Step / Hook Details	Status	Duration
1	Given User has already logged in to application <div> <div>username</div> <div>password</div> <div>admin@ontrack.com</div> <div>Admin@12345</div> </div>	PASSED	3.946 s
2	And User is on Companies page url "https://beta.cisin.com:4991/"	PASSED	2.016 s
3	When user should be able to select company in the company page	PASSED	1.348 s
4	And user should be clicked on add button of check of list	PASSED	2.058 s
5	And user should be clicked on add button of check of list popup	PASSED	0.167 s
6	Then User should see an validation message for Date"Date can't be blank."	PASSED	0.097 s

53. User should be able to create Check Off List Record

PASSED	DURATION - 16.109 s		Steps Total - 6 Pass - 6 Fail - 0 Skip - 0	
/ 11:28:15.062 pm // 11:28:31.171 pm /				
Companies Page Functionality				

#	Step / Hook Details	Status	Duration	
1	Given User has already logged in to application	PASSED	3.839 s	
	username			password
	admin@ontrack.com			Admin@12345
2	And User is on Companies page url "https://beta.cisin.com:4991/"	PASSED	2.036 s	
3	When user should be able to select company in the company page	PASSED	1.357 s	
4	And user should be clicked on add button of check of list	PASSED	2.098 s	
5	And user should be able to enter all the fields of Check Off List	PASSED	3.578 s	
	name			date
	Ravi			February 20, 2024
6	Then user should be able to see the check off list"Ravi"	PASSED	1.198 s	

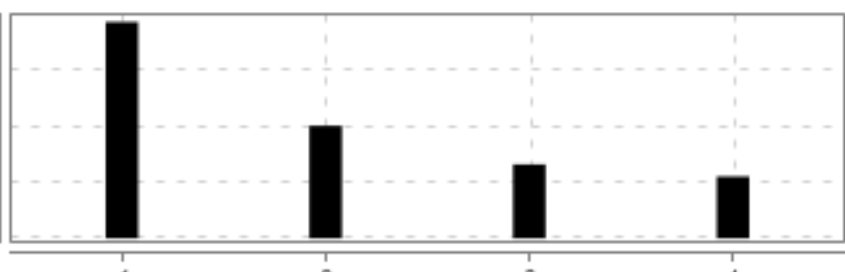

54. user should be able to update Check Off List record

PASSED	DURATION - 13.018 s		Steps Total - 6 Pass - 6 Fail - 0 Skip - 0	
/ 11:28:31.205 pm // 11:28:44.223 pm /				
Companies Page Functionality				

#	Step / Hook Details	Status	Duration				
1	Given User has already logged in to application	PASSED	3.952 s				
	<table><tr><td>username</td><td>password</td></tr><tr><td>admin@ontrack.com</td><td>Admin@12345</td></tr></table>	username	password	admin@ontrack.com	Admin@12345		
username	password						
admin@ontrack.com	Admin@12345						

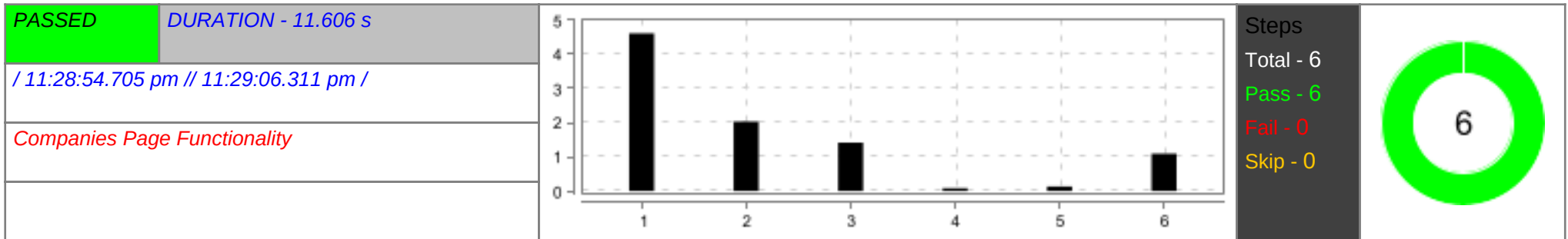
#	Step / Hook Details	Status	Duration	
2	And User is on Companies page url "https://beta.cisin.com:4991/"	PASSED	2.031 s	
3	When user should be able to select company in the company page	PASSED	1.396 s	
4	And user should be clicked on edit button of Check Off List	PASSED	0.124 s	
5	And user should be able to update Check Off List record	PASSED	2.437 s	
	<table><tr><td>name</td><td>date</td></tr><tr><td>Janvi</td><td>February 21, 2024</td></tr></table>			name
name	date			
Janvi	February 21, 2024			
6	Then user should be able to see the update Check Off Listc record"Janvi"	PASSED	1.277 s	

55. user should be able to delete check off list record

PASSED		DURATION - 10.434 s			<div>Steps</div> <div>Total - 4</div> <div>Pass - 4</div> <div>Fail - 0</div> <div>Skip - 0</div>	
/ 11:28:44.246 pm // 11:28:54.680 pm /						
Companies Page Functionality						

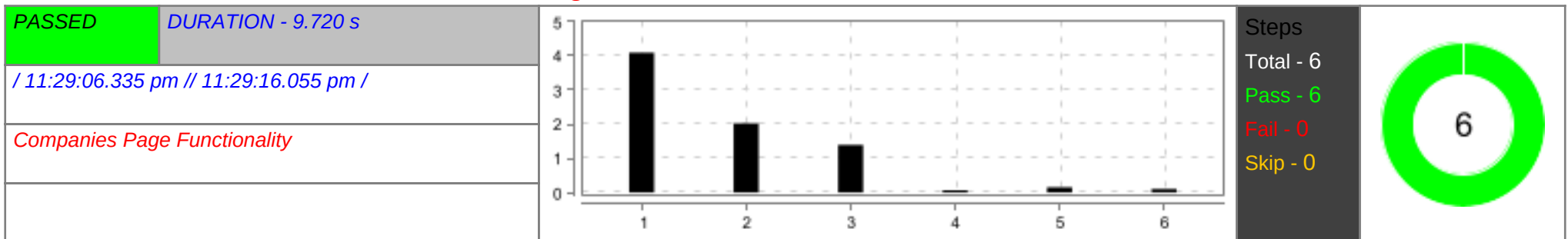
#	Step / Hook Details		Status	Duration
1	Given User has already logged in to application		PASSED	3.878 s
	username	password		
	admin@ontrack.com	Admin@12345		
2	And User is on Companies page url "https://beta.cisin.com:4991/"		PASSED	2.020 s
3	When user should be able to select company in the company page		PASSED	1.328 s
4	And user should be able to delete check off list record		PASSED	1.109 s

56. user should be able to close Reconciled Date PopUp



#	Step / Hook Details		Status	Duration
1	Given User has already logged in to application		PASSED	4.614 s
	username	password		
	admin@ontrack.com	Admin@12345		
2	And User is on Companies page url "https://beta.cisin.com:4991/"		PASSED	2.030 s
3	When user should be able to select company in the company page		PASSED	1.412 s
4	And user should be clicked on add button of Reconciled Date		PASSED	0.083 s
5	And user should be able to close Reconciled Date PopUp		PASSED	0.134 s
6	Then user should be close Reconciled Date popup successfully		PASSED	1.094 s

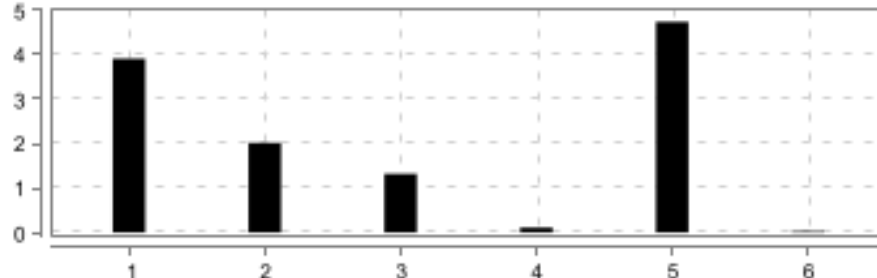

57. User should see an validation message for Account Name



#	Step / Hook Details	Status	Duration	
1	Given User has already logged in to application	PASSED	4.088 s	
	username			password
	admin@ontrack.com			Admin@12345
2	And User is on Companies page url "https://beta.cisin.com:4991/"	PASSED	2.022 s	
3	When user should be able to select company in the company page	PASSED	1.394 s	

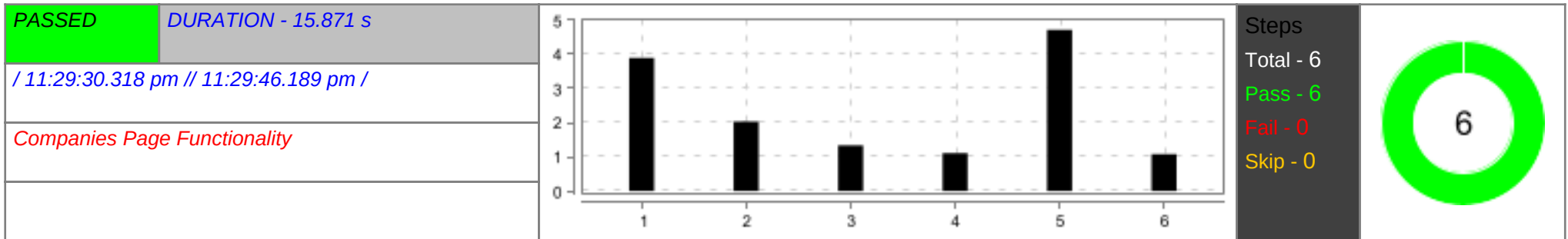
#	Step / Hook Details	Status	Duration
4	And user should be clicked on add button of Reconciled Date	PASSED	0.064 s
5	And user should be clicked on add button of Reconciled Date popup	PASSED	0.151 s
6	Then User should see an validation message for Account Name"Account name can't be blank."	PASSED	0.106 s

58. User should be able to create Reconciled Dates record

PASSED	DURATION - 14.201 s		Steps Total - 6 Pass - 6 Fail - 0 Skip - 0	
/ 11:29:16.090 pm // 11:29:30.291 pm /				
Companies Page Functionality				

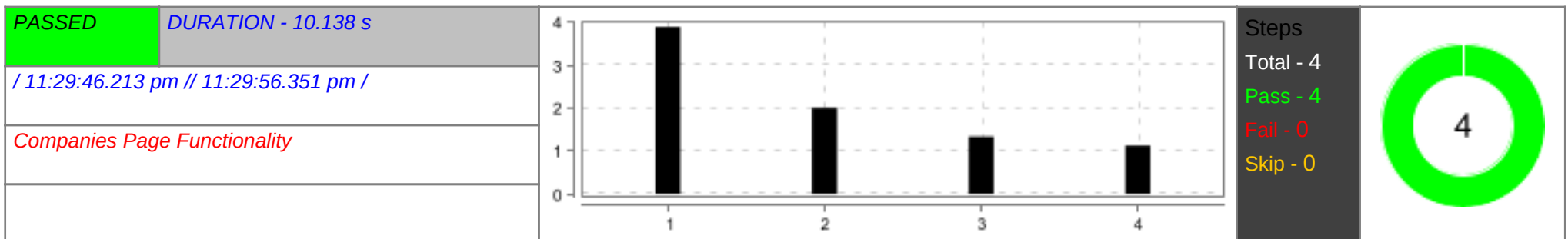
#	Step / Hook Details			Status	Duration	
1	Given User has already logged in to application			PASSED	3.909 s	
	username		password			
	admin@ontrack.com	Admin@12345				
2	And User is on Companies page url "https://beta.cisin.com:4991/"			PASSED	2.014 s	
3	When user should be able to select company in the company page			PASSED	1.318 s	
4	And user should be clicked on add button of Reconciled Date			PASSED	0.112 s	
5	And User should be able to create Reconciled Dates record			PASSED	4.738 s	
	AccountName		report date			auditor date
	ICICI0000456123	February 20, 2024	February 20, 2024			
6	Then user should be able to see the Reconciled Dates record"ICICI0000456123"			PASSED	0.029 s	

59. User should be able to Edit Reconciled Dates record



#	Step / Hook Details			Status	Duration
1	Given User has already logged in to application			PASSED	3.894 s
	username	password			
	admin@ontrack.com	Admin@12345			
2	And User is on Companies page url "https://beta.cisin.com:4991/"			PASSED	2.030 s
3	When user should be able to select company in the company page			PASSED	1.334 s
4	And user should be clicked on edit button of Reconciled Date			PASSED	1.108 s
5	And User should be able to edit Reconciled Dates record			PASSED	4.714 s
	AccountName	report date	auditor date		
	ICICI0000356214	February 21, 2024	February 21, 2024		
6	Then user should be able to see the update Reconciled Dates record"ICICI0000356214"			PASSED	1.076 s

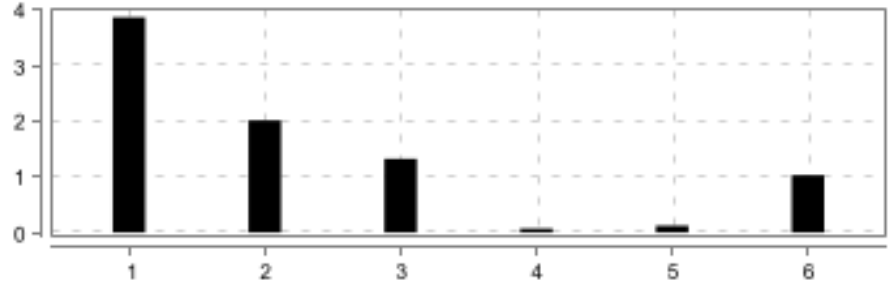

60. user should be able to delete Reconciled Date record



#	Step / Hook Details	Status	Duration	
1	Given User has already logged in to application	PASSED	3.896 s	
	username			password
	admin@ontrack.com			Admin@12345

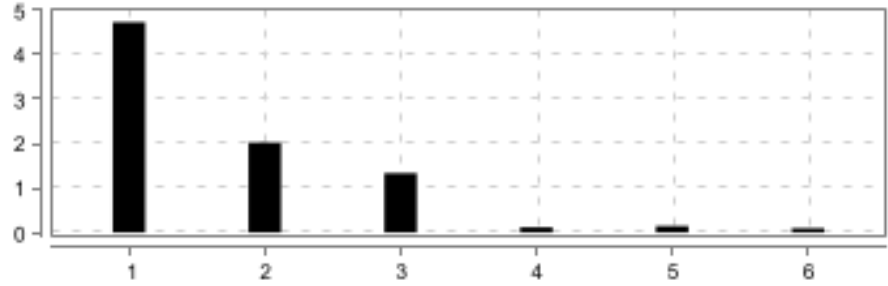

#	Step / Hook Details	Status	Duration
2	And User is on Companies page url "https://beta.cisin.com:4991/"	PASSED	2.013 s
3	When user should be able to select company in the company page	PASSED	1.338 s
4	And user should be able to delete Reconciled Date record	PASSED	1.125 s

61. user should be able to close New Loan Payment PopUp

PASSED	DURATION - 10.501 s		Steps Total - 6 Pass - 6 Fail - 0 Skip - 0	
/ 11:29:56.381 pm // 11:30:06.882 pm /				
Companies Page Functionality				

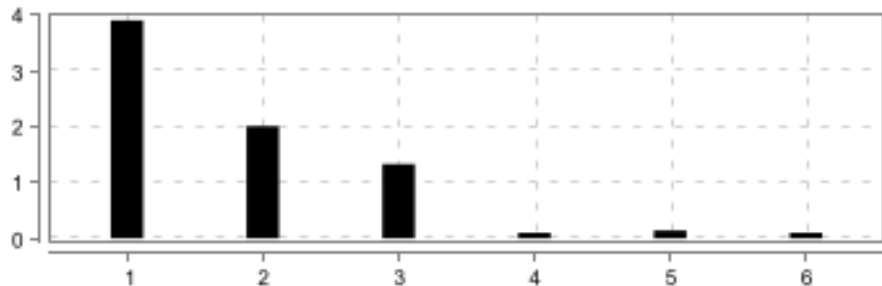

#	Step / Hook Details		Status	Duration
1	Given User has already logged in to application		PASSED	3.870 s
	username	password		
	admin@ontrack.com	Admin@12345		
2	And User is on Companies page url "https://beta.cisin.com:4991/"		PASSED	2.016 s
3	When user should be able to select company in the company page		PASSED	1.323 s
4	And user should be clicked on add button of New Loan Payment		PASSED	0.070 s
5	And user should be able to close New Loan Payment PopUp		PASSED	0.121 s
6	Then user should be close New Loan Payment popup successfully		PASSED	1.033 s

62. User should see an validation message for Loan Name

PASSED	DURATION - 10.235 s		Steps Total - 6 Pass - 6 Fail - 0 Skip - 0	
/ 11:30:06.904 pm // 11:30:17.139 pm /				
Companies Page Functionality				

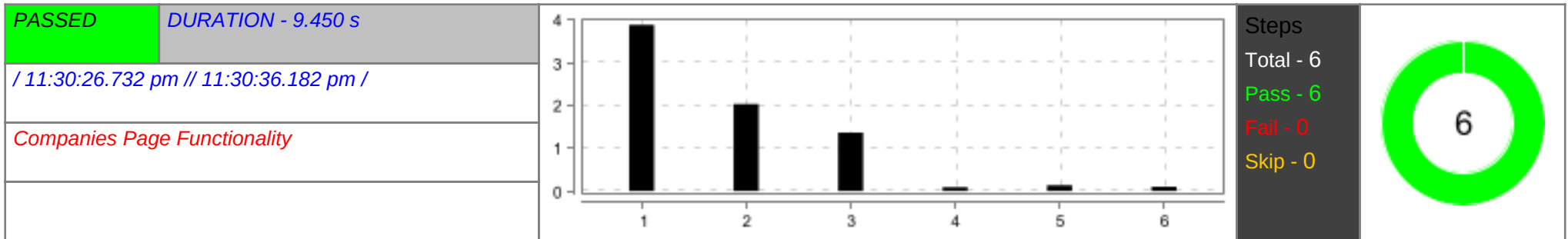
#	Step / Hook Details	Status	Duration
1	Given User has already logged in to application <div> <div>username</div> <div>password</div> <div>admin@ontrack.com</div> <div>Admin@12345</div> </div>	PASSED	4.732 s
2	And User is on Companies page url "https://beta.cisin.com:4991/"	PASSED	2.026 s
3	When user should be able to select company in the company page	PASSED	1.337 s
4	And user should be clicked on add button of New Loan Payment	PASSED	0.119 s
5	And user should be clicked on add button of New Loan Payment popup	PASSED	0.144 s
6	Then User should see an validation message for Loan Name"Loan name can't be blank."	PASSED	0.096 s

63. User should see an validation message for Payment Date

PASSED		DURATION - 9.536 s			Steps Total - 6 Pass - 6 Fail - 0 Skip - 0	
/ 11:30:17.171 pm // 11:30:26.707 pm /						
Companies Page Functionality						

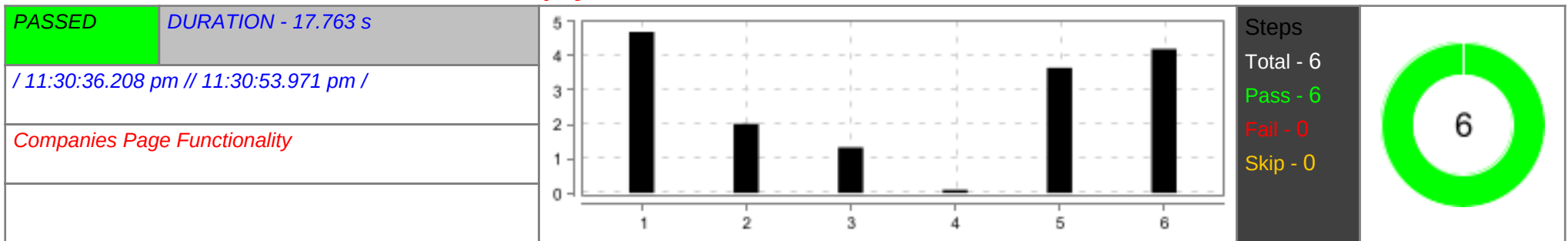
#	Step / Hook Details	Status	Duration
1	Given User has already logged in to application <div> <div>username</div> <div>password</div> <div>admin@ontrack.com</div> <div>Admin@12345</div> </div>	PASSED	3.907 s
2	And User is on Companies page url "https://beta.cisin.com:4991/"	PASSED	2.014 s
3	When user should be able to select company in the company page	PASSED	1.333 s
4	And user should be clicked on add button of New Loan Payment	PASSED	0.098 s
5	And user should be clicked on add button of New Loan Payment popup	PASSED	0.141 s
6	Then User should see an validation message for Payment Date"Payment date can't be blank."	PASSED	0.098 s

64. User should see an validation message for Amount



#	Step / Hook Details		Status	Duration
1	Given User has already logged in to application		PASSED	3.887 s
	username	password		
	admin@ontrack.com	Admin@12345		
2	And User is on Companies page url "https://beta.cisin.com:4991/"		PASSED	2.033 s
3	When user should be able to select company in the company page		PASSED	1.367 s
4	And user should be clicked on add button of New Loan Payment		PASSED	0.086 s
5	And user should be clicked on add button of New Loan Payment popup		PASSED	0.133 s
6	Then User should see an validation message for Amount"Amount can't be blank."		PASSED	0.101 s

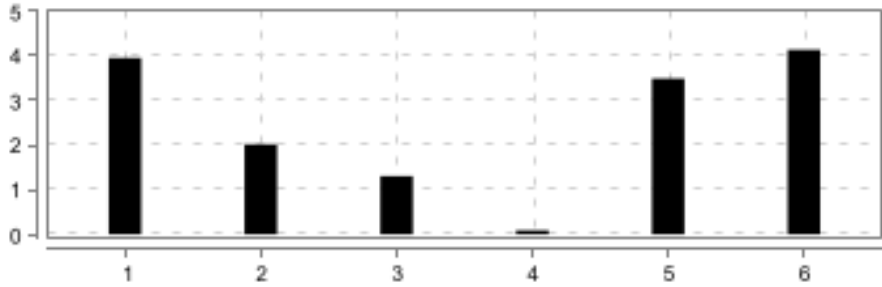

65. User should be able to create loan payment Record



#	Step / Hook Details	Status	Duration	
1	Given User has already logged in to application	PASSED	4.700 s	
	username			password
	admin@ontrack.com			Admin@12345
2	And User is on Companies page url "https://beta.cisin.com:4991/"	PASSED	2.014 s	
3	When user should be able to select company in the company page	PASSED	1.326 s	

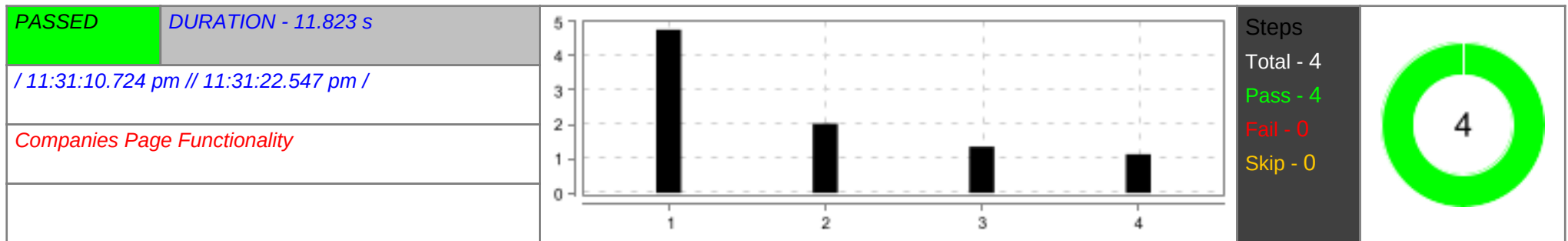
#	Step / Hook Details	Status	Duration		
4	And user should be clicked on add button of New Loan Payment	PASSED	0.087 s		
5	And user should be able to enter all the fields of new loan payment	PASSED	3.650 s		
	loan name			payment date	loan amount
	Ravi			February 20, 2024	10000
6	Then user should be able to see the loan payment"Ravi"	PASSED	4.201 s		

66. User should be able to edit loan payment Record

PASSED	DURATION - 16.708 s		Steps Total - 6 Pass - 6 Fail - 0 Skip - 0	
/ 11:30:53.995 pm // 11:31:10.703 pm /				
Companies Page Functionality				

#	Step / Hook Details	Status	Duration		
1	Given User has already logged in to application	PASSED	3.950 s		
	username			password	
	admin@ontrack.com			Admin@12345	
2	And User is on Companies page url "https://beta.cisin.com:4991/"	PASSED	2.013 s		
3	When user should be able to select company in the company page	PASSED	1.306 s		
4	And user should be clicked on edit button of New Loan Payment	PASSED	0.086 s		
5	And user should be able to edit all the fields of new loan payment	PASSED	3.487 s		
	loan name			payment date	loan amount
	Janvi			February 21, 2024	20000
6	Then user should be able to see the edit loan payment"Janvi"	PASSED	4.135 s		

67. user should be able to delete Loan Payment record



#	Step / Hook Details		Status	Duration
1	Given User has already logged in to application		PASSED	4.762 s
	username	password		
	admin@ontrack.com	Admin@12345		
2	And User is on Companies page url "https://beta.cisin.com:4991/"		PASSED	2.024 s
3	When user should be able to select company in the company page		PASSED	1.346 s
4	And user should be able to delete Loan payment record		PASSED	1.132 s