

Cucumber Report

17 Dec 2023, 23:19:52

Start : Dec 17, 11:19:11.356 pm

End : Dec 17, 11:19:48.965 pm

Duration : 37.609 s

Features

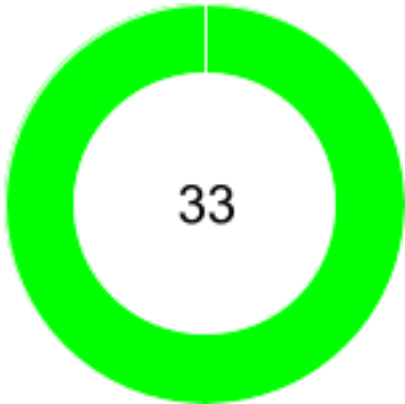
Scenarios

Steps

PASSED - 1
FAILED - 0
SKIPPED - 0

PASSED - 3
FAILED - 0
SKIPPED - 0

PASSED - 33
FAILED - 0
SKIPPED - 0

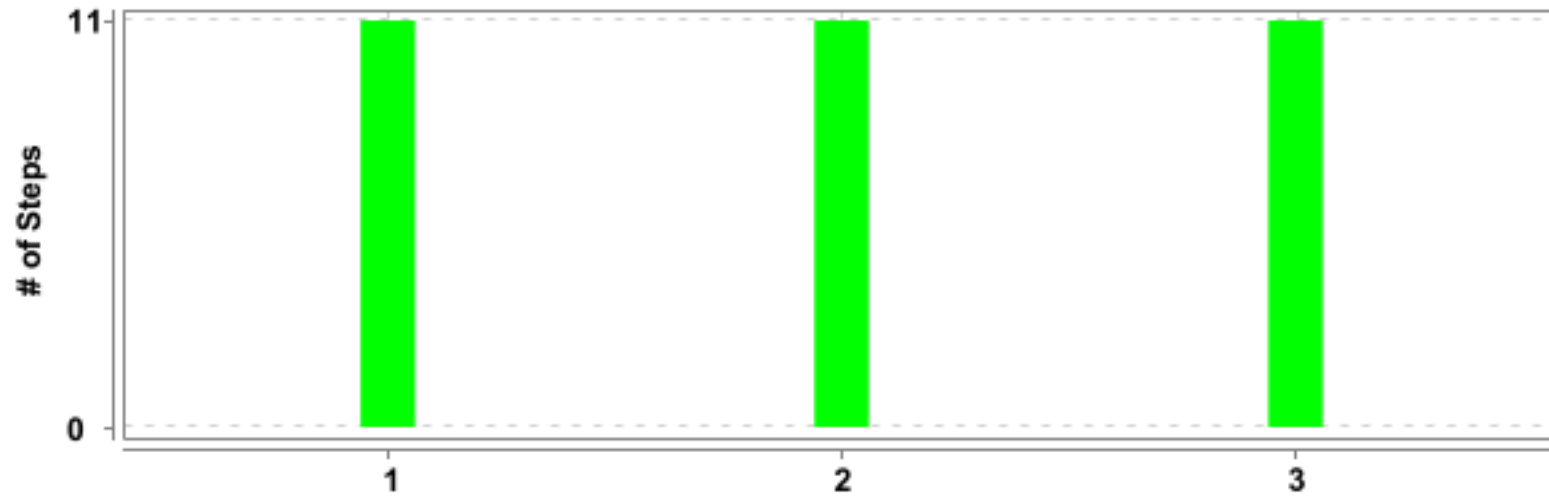


Feature		Scenario				Step			
Name	Duration	T	P	F	S	T	P	F	S
<u>Computer page functionality</u>	37.609 s	3	3	0	0	33	33	0	0

TAG	Scenario				Feature			
Name	<i>T</i>	<i>P</i>	<i>F</i>	<i>S</i>	<i>T</i>	<i>P</i>	<i>F</i>	<i>S</i>
@regression	3	3	0	0	1	1	0	0
@sanity	3	3	0	0	1	1	0	0





#	Feature Name	T	P	F	S	Duration
1	<u>Computer page functionality</u>	3	3	0	0	37.609 s

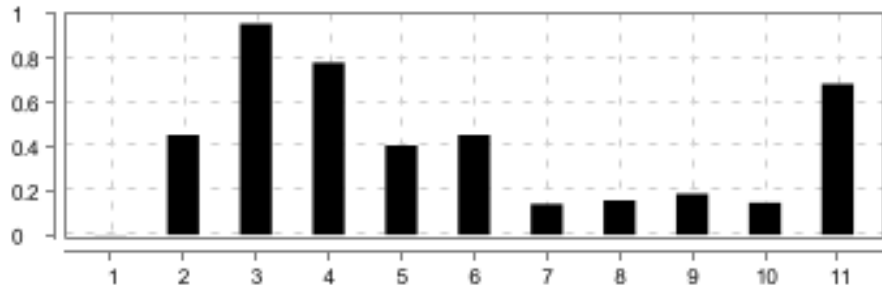



#	Feature Name	Scenario Name	T	P	F	S	Duration
1	<u>Computer page functionality</u>	<u>VerifyThatUserShouldBuildYouOwnComputerAndAddThem-ToCartSuccessfully</u>	11	11	0	0	14.702 s
2		<u>VerifyThatUserShouldBuildYouOwnComputerAndAddThem-ToCartSuccessfully</u>	11	11	0	0	10.775 s
3		<u>VerifyThatUserShouldBuildYouOwnComputerAndAddThem-ToCartSuccessfully</u>	11	11	0	0	12.051 s

Computer page functionality

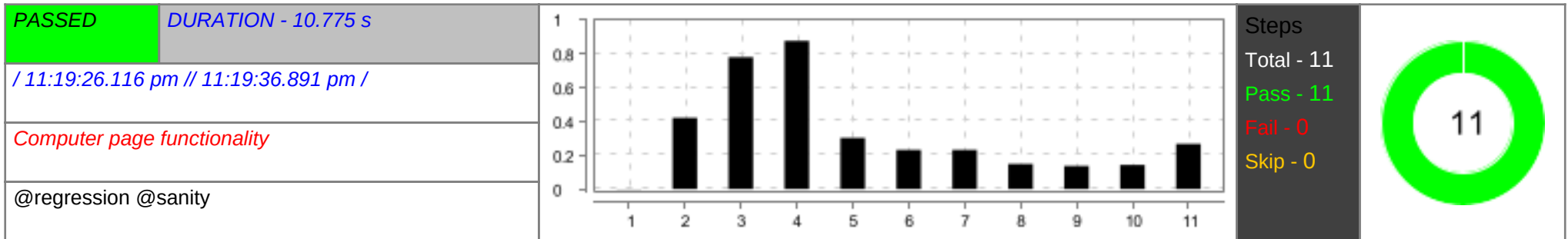
PASSED	DURATION - 37.609 s	Scenarios Total - 3 Pass - 3 Fail - 0 Skip - 0		Steps Total - 33 Pass - 33 Fail - 0 Skip - 0	
/ 11:19:11.356 pm // 11:19:48.965 pm /					

VerifyThatUserShouldBuildYouOwnComputerAndAddThemToCartSuccessfully

<div>PASSED</div>	<div>DURATION - 14.702 s</div>	<div></div>	<div>Steps</div> <div>Total - 11</div> <div>Pass - 11</div> <div>Fail - 0</div> <div>Skip - 0</div>	<div></div>
<div>/ 11:19:11.370 pm // 11:19:26.072 pm /</div>				
<div>Computer page functionality</div>				
<div>@regression @sanity</div>				

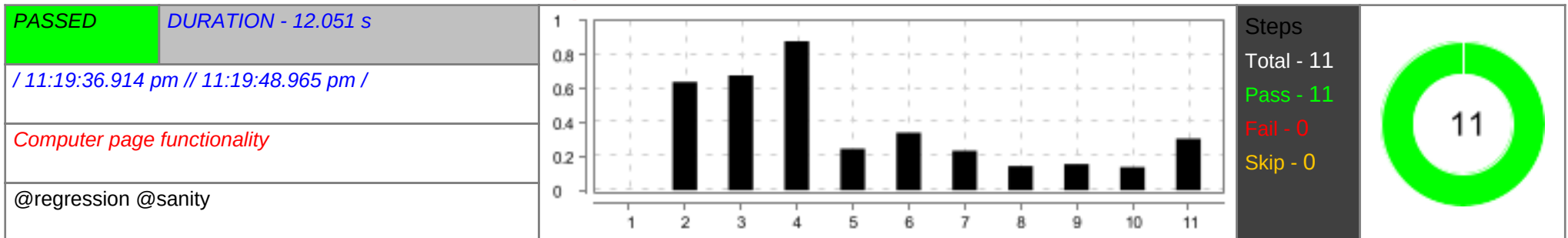
#	Step / Hook Details	Status	Duration
1	Given I am on Home Page	PASSED	0.002 s
2	When I click on Computer tab	PASSED	0.453 s
3	And I click on Desktops link	PASSED	0.957 s
4	And I click on product name "Build your own computer"	PASSED	0.780 s
5	And Select processor "2.2 GHz Intel Pentium Dual-Core E2200"	PASSED	0.405 s
6	And Select RAM "2 GB"	PASSED	0.452 s
7	And Select HDD "320 GB"	PASSED	0.140 s
8	And Select OS "Vista Home [+\$50.00]"	PASSED	0.156 s
9	And Select Software "Microsoft Office [+\$50.00]"	PASSED	0.186 s
10	And Click on "ADD TO CART" Button	PASSED	0.146 s
11	Then I Verify "The product has been added to your shopping cart"	PASSED	0.684 s

VerifyThatUserShouldBuildYouOwnComputerAndAddThemToCartSuccessfully



#	Step / Hook Details	Status	Duration
1	Given I am on Home Page	PASSED	0.001 s
2	When I click on Computer tab	PASSED	0.422 s
3	And I click on Desktops link	PASSED	0.781 s
4	And I click on product name "Build your own computer"	PASSED	0.877 s
5	And Select processor "2.5 GHz Intel Pentium Dual-Core E2200 [+\$15.00]"	PASSED	0.302 s
6	And Select RAM "4GB [+\$20.00]"	PASSED	0.231 s
7	And Select HDD "400 GB [+\$100.00]"	PASSED	0.232 s
8	And Select OS "Vista Premium [+\$60.00]"	PASSED	0.149 s
9	And Select Software "Acrobat Reader [+\$10.00]"	PASSED	0.137 s
10	And Click on "ADD TO CART" Button	PASSED	0.142 s
11	Then I Verify "The product has been added to your shopping cart"	PASSED	0.267 s

VerifyThatUserShouldBuildYouOwnComputerAndAddThemToCartSuccessfully



#	Step / Hook Details	Status	Duration
1	Given I am on Home Page	PASSED	0.000 s
2	When I click on Computer tab	PASSED	0.640 s

#	Step / Hook Details	Status	Duration
3	And I click on Desktops link	PASSED	0.678 s
4	And I click on product name "Build your own computer"	PASSED	0.879 s
5	And Select processor "2.5 GHz Intel Pentium Dual-Core E2200 [+\$15.00]"	PASSED	0.245 s
6	And Select RAM "8GB [+\$60.00]"	PASSED	0.340 s
7	And Select HDD "320 GB"	PASSED	0.233 s
8	And Select OS "Vista Home [+\$50.00]"	PASSED	0.143 s
9	And Select Software "Total Commander [+\$5.00]"	PASSED	0.155 s
10	And Click on "ADD TO CART" Button	PASSED	0.137 s
11	Then I Verify "The product has been added to your shopping cart"	PASSED	0.304 s