



HR ANALYTICS DASHBOARD

Human
Resources

Research &
Development

Sales

Male

145

Female

84

Count Of Attrition

1413

Count Of Attrition

229

Attrition Rate

16.21%

Average Age

37

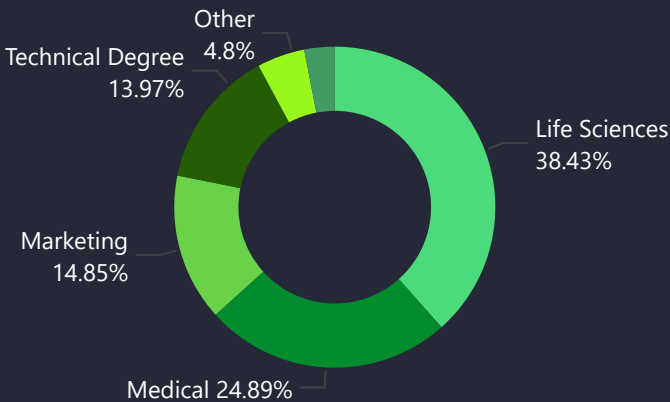
Average Salary

7K

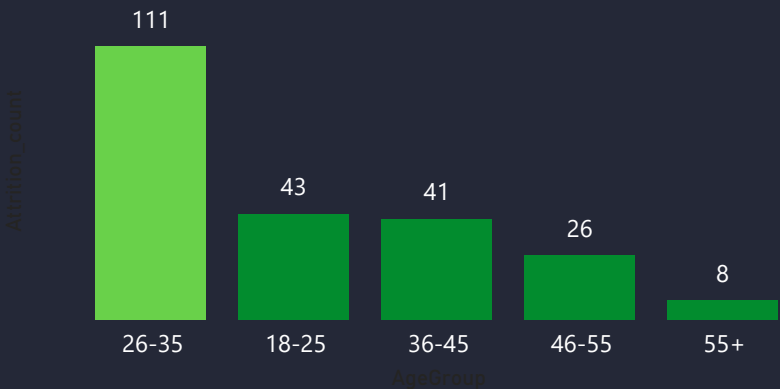
Average Working
Years

7

Attrition By Education



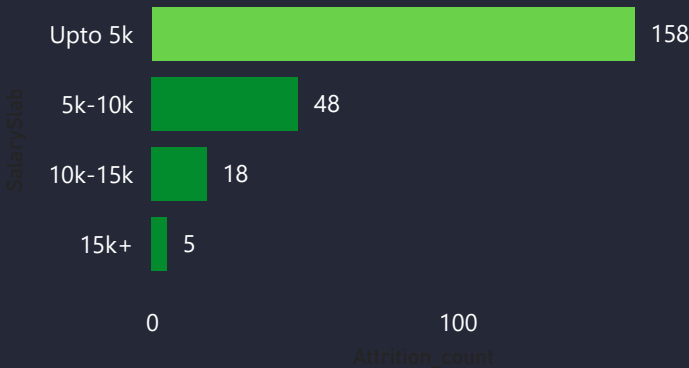
Attrition By Age Group



Attrition By Satisfaction Rating

JobRole	1	2	3	4	Total
Healthcare Representative	2	2	1	4	9
Human Resources	5	2	3	2	12
Laboratory Technician	18	8	21	13	60
Manager	1	2	1	1	5
Manufacturing Director	2	2	3	2	9
Research Director	0	1	1	0	2
Research Scientist	11	10	14	9	44
Sales Executive	16	9	18	12	55
Sales Representative	7	10	9	7	33
Total	62	46	71	50	229

Attrition By Salary Slab



Attrition By Years At Company



Attrition By Salary Slab

