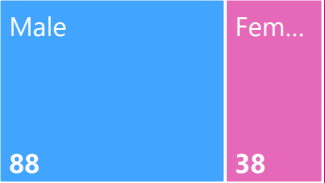


HR Analytics Dashboard

Attrition by Age



Human Resources

Research & Development

Sales

Count of Emp

961

Attrition

133

Attrition Rate

13.8%

Average Age

37

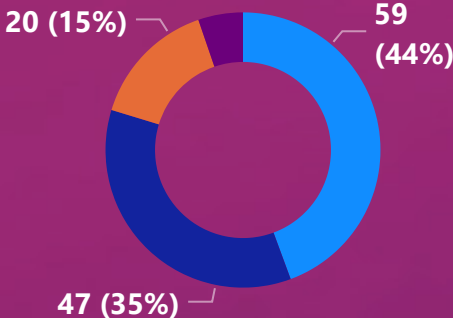
Monthly Income

6.3K

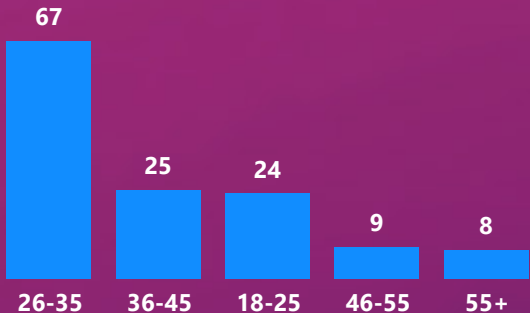
Years at Comp

6.9

Attrition by Education

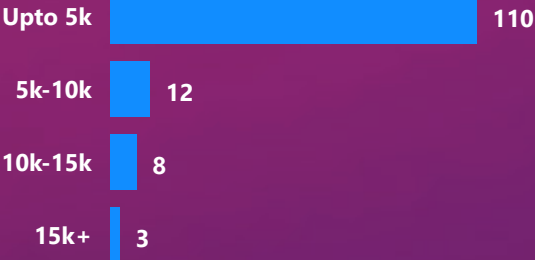


Attrition by Age

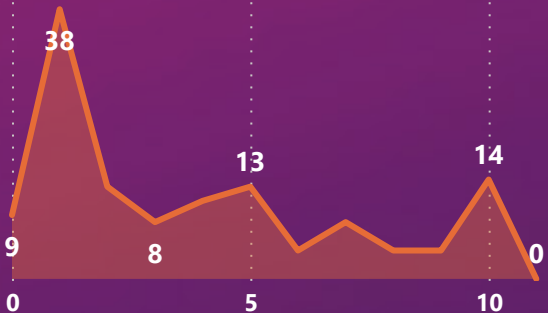


JobRole	1	2	3	4
Healthcare Representative	2	2	1	4
Laboratory Technician	20	8	21	13
Manager	1	1	1	1
Manufacturing Director	2	2	4	2
Research Director	0	1	1	1
Research Scientist	13	10	15	9
Total	38	24	43	28

Attrition by Age



Attrition by Age



Attrition by Age

