

# Super Store Report 2014

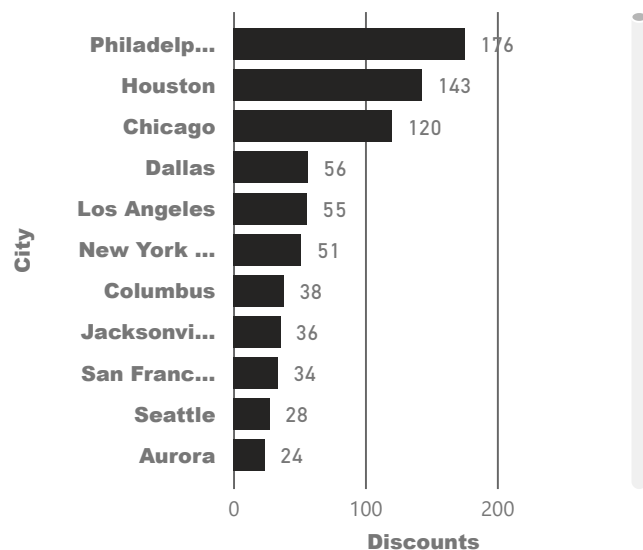
2.30M

Sum of Sales

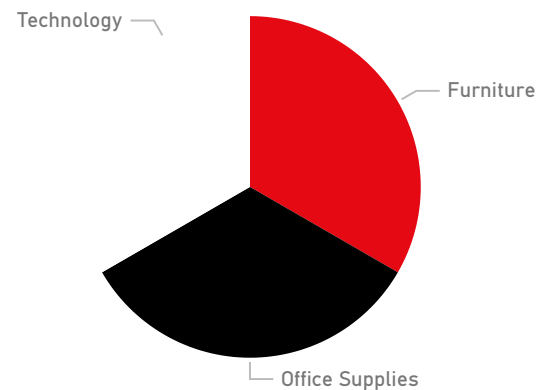
286.40K

Sum of Profit

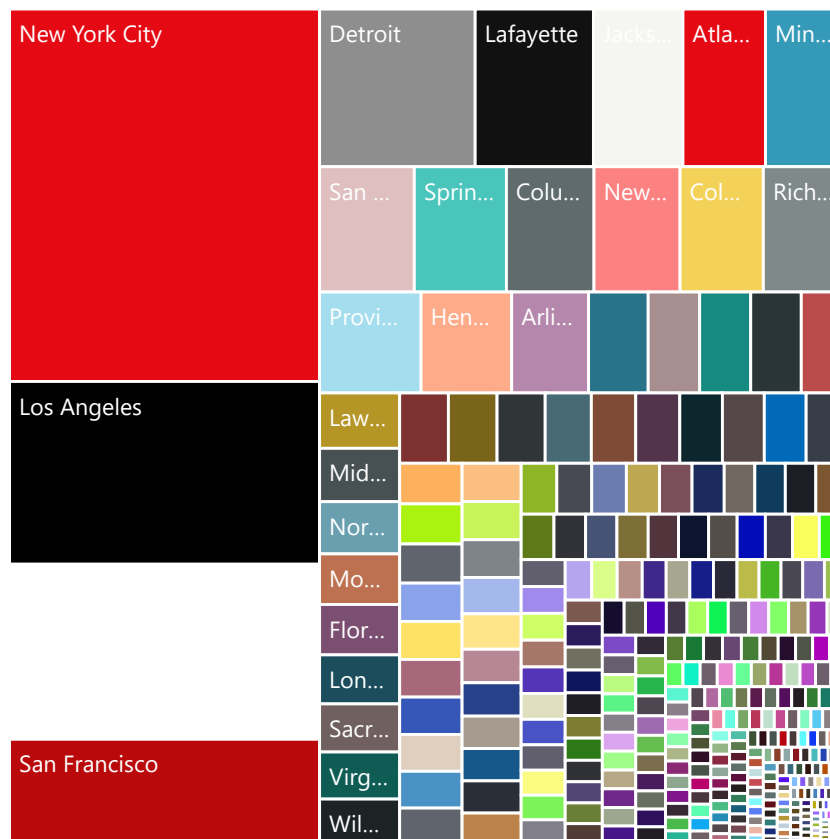
Discount By City



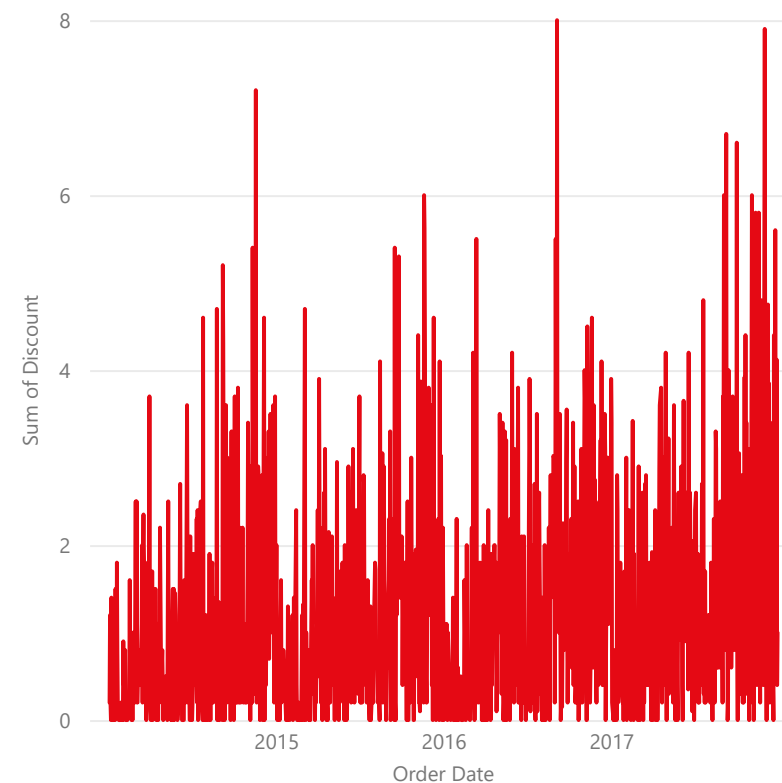
Sum of Sales by Category



Tree Map

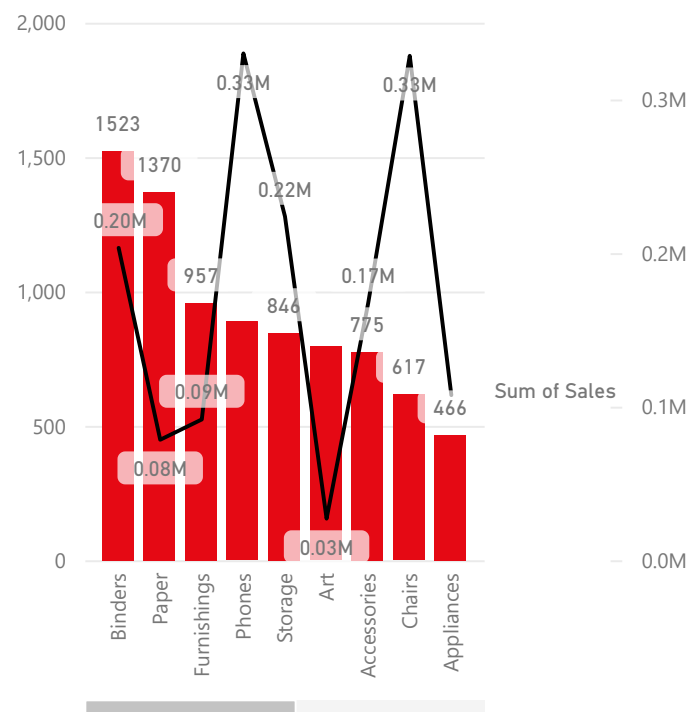


Discounts by Order Date



Count of Region and Sum of Sales by Sub-Category

● Count of Region ● Sum of Sales



Customer ID	Order Date	Region
AA-10480	26 August 2016	Central
AB-10060	06 November 2017	West
AB-10105	25 September 2016	West
AC-10420	12 July 2014	West
AC-10615	02 September 2017	East
AF-10870	22 May 2016	East
AG-10330	22 December 2017	West
AG-10495	24 October 2015	Central
AG-10525	07 September 2015	East
AG-10675	07 May 2015	Central
AH-10075	23 October 2017	East
AH-10120	18 December 2016	West
AH-10465	05 May 2016	West
AH-10690	30 May 2016	South
AH-10690	31 July 2016	West
AJ-10780	31 October 2014	East
AM-10705	31 October 2014	East
AM-10705	25 June 2017	West
AO-10810	16 August 2016	West
AP-10720	19 November 2017	East
AP-10915	03 November 2016	South
AR-10345	30 December 2014	East