

HR ANALYTICS DASHBOARD

Associates D...

Bachelor's D...

Doctoral Deg...

High School

Master's Deg...

Overall Employees

1470

Attrition

237

Attrition Rate

16.12%

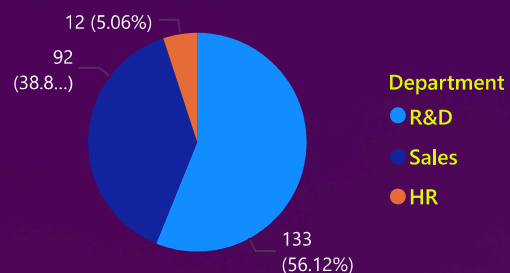
Active Employees

1233

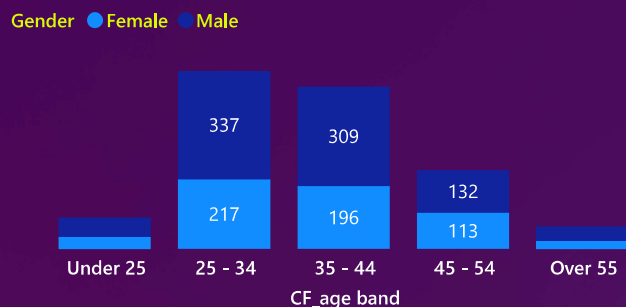
Average Age

37

Department Wise Attenuation



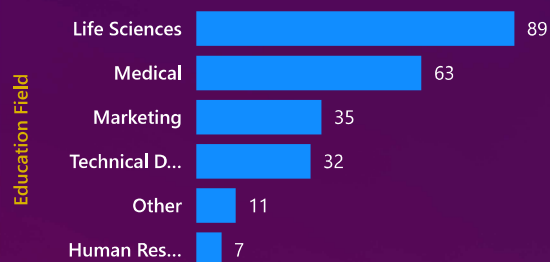
No of Employees By Age Group



Job Satisfaction Rating

Job Role	1	2	3	4	Total
Healthcare Representative	26	19	43	43	131
Human Resources	10	16	13	13	52
Laboratory Technician	56	48	75	80	259
Manager	21	21	27	33	102
Manufacturing Director	26	32	49	38	145
Research Director	15	16	27	22	80

Education Field Wise Attrition



Attrition Rate By Gender For Different Age Groups

