



Android app deployment



bhuvaneshwaran

Personal account • Account ID: 4771682378953218176

Pinned apps 




Pin apps here to access them quickly and view key metrics

1 app Create app

Filter by

All

Search by app or package name

App	Installed audience	App status	Update status	Last updated	
 Achieve App com.bettervice.achieve	42	Production		2 Oct 2023	 

Show rows 10 1 - 1 of 1 < > >|

Create the application

Create app

App details

App name

This is how your app will appear on Google Play0 / 30

Default language

English (United Kingdom) – en-GB

App or game

You can change this later in Store settings


☐ App

☐ Game

Free or paid

You can edit this later on the paid app page

the creation of the android app deployment



bhuvaneshwaran

Personal account · Account ID: 4771682378953218176

Pinned apps ⓘ

Pin apps here to access them quickly and view key metrics








2 apps

Create app

Filter by

All


Search by app or package name

App	Installed audience	App status	Update status	Last updated	
 test	0	Draft		6 Feb 2024	  
 Achieve App com.betterservice.achieve	42	Production		2 Oct 2023	 

Show rows 10 1 - 2 of 2 |< < > >|

set up all the necessary details

Set up your app



Provide information about your app and set up your Store Listing

Let us know about the content of your app, and manage how it is organised and presented on Google Play

Hide tasks ^

LET US KNOW ABOUT THE CONTENT OF YOUR APP

Set privacy policy >

App access >

Ads >

Content rating >

Target audience >

News apps >

COVID-19 contact tracing and status apps >

Data safety >

Government apps >

Financial features >

MANAGE HOW YOUR APP IS ORGANISED AND PRESENTED

Select an app category and provide contact details >

Set up your Store Listing >

add privacy policy url : use webpages or github or any

Privacy policy

Add a privacy policy to your Store Listing to help provide transparency about how you treat sensitive user and device data. [Learn more](#)

You must add a privacy policy if your target audience includes children under the age of 13. Check the [user data policy](#) to avoid common violations.

https://github.com/bhuvaneshwaranoffl/privacypolicy

Enter a URL, for example https://example.com/privacy

If you save, changes will be saved in Publishing overview, ready for you to send for review.

Discard

Save

App access

- location-based access
- memberships and subscriptions
- any actions required to be carried out on another device

If we can't review your entire app, you may be prevented from releasing updates, or your app may be removed from Google Play.

Reviewers are unable to:

- create accounts or use their own existing accounts to access your app
- use free trials to access your app
- contact you for more information


[Read guidance](#) [Take Play Academy course](#)

☒ All functionality in my app is available without any access restrictions

☐ All or some functionality in my app is restricted

the creation of the android app deployment

Main store listing

 Ready for review - Edit your app's name, icon, screenshots and more to present how your app will look to users on Google Play. [Show more](#)



Grow your app with Rs 20,000 on Google Ads

App campaigns help you to boost installs and engagement for your Android or iOS app. Start reaching users with a Rs 20,000 credit when you spend Rs 20,000.

[Create a campaign](#) [Terms and conditions](#) [Dismiss](#)

Default - English (United Kingdom) - en-GB [Manage translations](#) ▼

* - Required fields. Enter all fields in English (United Kingdom) - en-GB

Listing assets

Check the [Metadata policy](#) and [Help Centre guidance](#) to avoid common issues with your Store Listing. Review all [programme policies](#) before submitting your app.

If you're eligible to [provide advance notice](#) to the app review team, contact us before publishing your Store Listing.

App name *

test

This is how your app will appear on Google Play

4 / 30

Short description *

A short description for your app. Users can expand to view your full description.

0 / 80

Full description *

0 / 4000

Graphics

Manage your app icon, screenshots and videos to promote your app on Google Play. Review the [content guidelines](#) before uploading new graphics. If you add translations for your Store Listing without localised graphics, we will use the graphics from your default language.

App icon *




the creation of the android app deployment

Graphics


Manage your app icon, screenshots and videos to promote your app on Google Play. Review the [content guidelines](#) before uploading new graphics. If you add translations for your Store Listing without localised graphics, we will use the graphics from your default language.

App icon *



Your app icon must be a PNG or JPEG, up to 1 MB, 512 px by 512 px, and meet our [design specifications](#) and [metadata policy](#).

Feature graphic *



Your feature graphic must be a PNG or JPEG, up to 15 MB and 1,024 px by 500 px.

Video

<https://www.youtube.com/watch?v=>

Add a video by entering a YouTube URL. This video must be public or unlisted, ads must be turned off, it must not be age-restricted and it should be landscape.

Phone


Phone screenshots *




the creation of the android app deployment

Phone

Phone screenshots *




Upload 2–8 phone screenshots. Screenshots must be PNG or JPEG, up to 8 MB each, 16:9 or 9:16 aspect ratio, with each side between 320 px and 3,840 px.

 To be eligible for promotion, include at least 4 screenshots at a minimum of 1080 px on each side.

[View content guidelines](#)

Tablet

7-inch tablet screenshots *



Upload up to eight 7-inch tablet screenshots. Screenshots must be PNG or JPEG, up to 8 MB each, 16:9 or 9:16 aspect ratio, with each side between 320 px and 3,840 px.

10-inch tablet screenshots *



Create and publish a release

Publish your app to real users on Google Play by releasing it to your production track

Hide tasks ^

☐ Select countries and regions >

CREATE AND ROLL OUT A RELEASE

☐ Create a new release >

☒ Preview and confirm the release

☒ Send the release to Google for review

In this production release we will upload the .abb file

Create production release

Production releases are available to all users in your chosen countries

Your app signing key choice will be fixed once you publish to an open track

1 Create release

2 Preview and confirm

Discard release

App integrity

Releases signed by Google Play

Google Play's integrity and signing services help you to ensure that your apps and games are experienced the way you intend

[Get integrity protection](#)[Change signing key](#)

App bundles

Drop app bundles here to upload

[Upload](#)[Add from library](#)

Discard

Save as draft

Next

The app bundle uploaded

Create production release

[Get integrity protection](#)[Change signing key](#)

App bundles

Drop app bundles here to upload

[Upload](#)[Add from library](#)

app-release.aab

File type	Version	API levels	Target SDK	Screen layouts	ABIs	Required features
App bundle	1 (1.0)	24+	34	4	All	1 <div></div> →

Release details

Release name *

travel test

11 / 50

This is so that you can identify this release, and isn't shown to users on Google Play. We've suggested a

the creation of the android app deployment

Possible errors may come check all and save

Search Play Console

test

Create production release

1 Create release

2 Preview and confirm

Discard release

Errors, warnings and messages

2 Warnings

Show more

Release delivery

Size for new installs

Time to download

Size for updates

14.9 MB

11 s

New app bundles

File type	Version	API levels	Target SDK	Screen layouts	ABIs	Required features
App bundle	1 (1.0)	24+	34	4	All	1

If you save, changes will be saved in Publishing overview, ready for you to send for review.

Back

Save

After saved the publishing overview page will display

Search Play Console

Publishing overview

See an overview of the changes made to your app and control when changes are sent for review or published.

Managed publishing

Managed publishing on

When you send your changes to Google for review, you'll need to publish them manually after they're approved

Changes ready to publish

Changes that are ready to be published will appear here once they're approved by Google

Changes in review

Item changed	Description
Production	
travel test	Start full rollout
Countries/regions	Add 1 country/region: India
Open testing	
Countries/regions	Add 1 country/region: India
Closed testing - Alpha	
Countries/regions	Add 1 country/region: India
Main store listing	
English (United Kingdom) - en-GB	Add language. Provided app name (test), and all other required information.
App content	
Content Rating	Submit new questionnaire
Target audience and content	Update Target audience and content information. Target age is 13 and older.
Privacy policy	Set privacy policy URL to https://github.com/bhuvaneshwaranoff/privacypolicy

the creation of the android app deployment

After the review the verification message will show in the free space and then we can publish

The review will take 3-4 working days or it will take more or less