



AtliQ Grands Hospitality dashboard



Overall View



Revenue



Cancellation



Filter By City

All

Filter By Room Type

All

May 22

Jun 22

Jul 22

W
19W
20W
21W
22W
23W
24W
25W
26W
27W
28W
29W
30W
31Revenue
1.69bnRevPar
7,337DSRN
2,528

↑ 0.20%

↑ 0.20%

→ 0.00%

ADR
12.70KDBRN
1,461DURN
1,025

↑ 0.19%

↑ 0.01%

↓ -0.02%

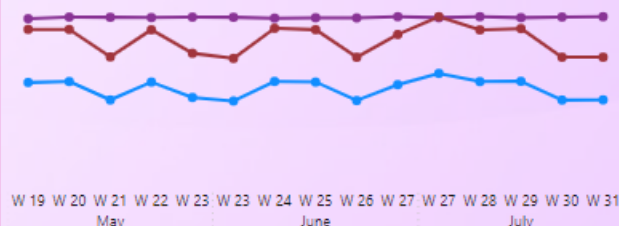
Occupancy %
57.79%Realisation %
70.1%

↑ 0.01%

↓ -0.03%

Trend By Key Metrics

● RevPar ● ADR ● Occupancy %



Realisation % and ADR by Platform

● Realisation % ● ADR

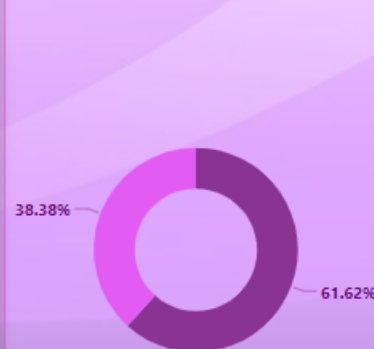


Property By Key Metrics

property_id	property_name	city	Revenue	RevPar	Occupancy %	ADR	DSRN	DBRN	DURN	Realisation %	Cancellation %	Average ratings
16559	Atliq Exotica	Mumbai	117M	10,629	65.9%	16141	121	80	56	70.4%	24.6%	4.32
17563	Atliq Palace	Mumbai	100M	10,592	66.1%	16016	104	69	49	70.7%	24.4%	4.29
17559	Atliq Exotica	Mumbai	93M	10,107	66.1%	15293	101	67	47	70.8%	24.0%	4.32
16563	Atliq Palace	Delhi	88M	8,269	66.3%	12480	117	78	54	70.0%	25.2%	4.27
17560	Atliq City	Mumbai	87M	7,763	53.1%	14629	123	65	45	69.5%	25.1%	3.04
19562	Atliq Bay	Bangalore	81M	9,312	65.7%	14183	96	63	44	70.5%	24.3%	4.28
19560	Atliq City	Bangalore	81M	8,965	65.5%	13680	99	65	45	69.0%	26.5%	4.28
17558	Atliq Grands	Mumbai	74M	7,953	53.6%	14839	102	55	38	69.9%	25.7%	3.05
17561	Atliq Blu	Mumbai	73M	9,447	66.2%	14271	85	56	39	70.1%	24.4%	4.30
19561	Atliq Blu	Bangalore	72M	6,774	53.2%	12722	117	62	43	69.8%	24.6%	3.08
18562	Atliq Bay	Hyderabad	68M	6,216	65.8%	9446	121	80	56	70.2%	24.7%	4.31
19563	Atliq Palace	Bangalore	68M	6,768	53.4%	12670	110	59	41	69.5%	25.4%	3.02
17564	Atliq Seasons	Mumbai	65M	7,397	44.6%	16597	97	43	31	70.6%	24.8%	2.30
18560	Atliq City	Hyderabad	60M	6,068	66.1%	9185	109	72	51	70.9%	24.1%	4.26
19559	Atliq Exotica	Bangalore	59M	6,851	53.7%	12751	95	51	36	70.8%	24.5%	3.04
Total			1688M	7,337	57.8%	12696	2,528	1,461	1,025	70.1%	24.8%	3.62

% Revenue by category

● Luxury ● Business



Values at the bottom are Week on Week Change %

day type	RevPar	Occupancy %	ADR	Realisation %
Weekday	7,083	55.8%	12682	69.9%
Weekend	7,972	62.6%	12725	70.6%
Total	7,337	57.8%	12696	70.1%

RevPAR - Revenue per available room | DSRN - Daily sellable room nights | ADR - Average Daily Rate | DBRN - Daily Booked Room Nights | DURN - Daily Utilized Room Nights



Filter by Properties

All

Filter by City

All

Filter by Status

All

Filter by Platform

All

Filter by Month

All

Filter by Week no

All



Revenue on Weekday

1.16bn

Revenue on Weekend

523.96M

Occupancy %

57.8%

RevPar

7.34K


Avg Rating

3.62

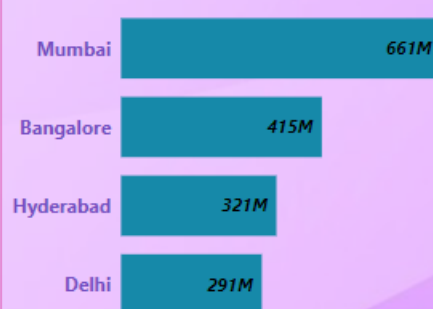
Cancellation %

24.8%

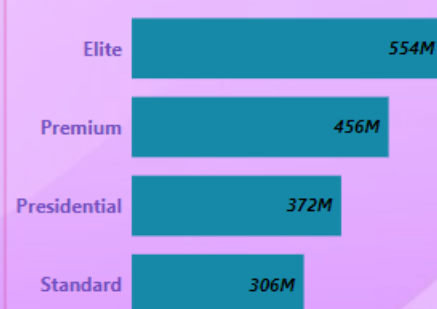
Revenue by Property



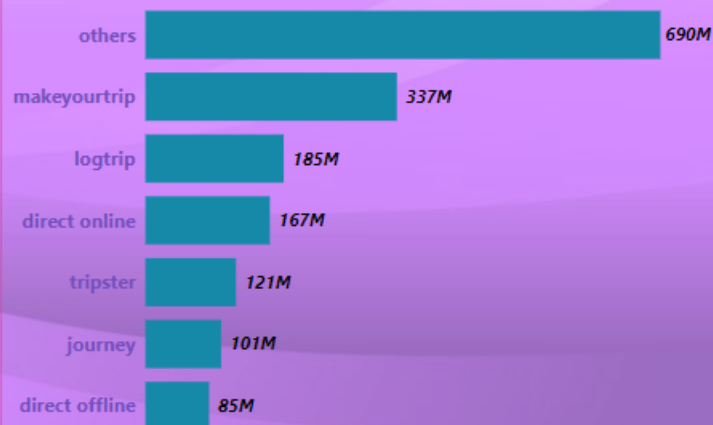
Revenue by City



Revenue by Room class



Revenue by Platform



property_id	property_name	city	Total Bookings	Total Checked Out	Revenue	Occupancy %	Average ratings	Cancellation %
16558	Atliq Grands	Delhi	3114	2180	36M	65.8%	4.25	25.1%
16559	Atliq Exotica	Mumbai	7251	5104	117M	65.9%	4.32	24.6%
16560	Atliq City	Delhi	4635	3300	54M	53.6%	3.01	24.0%
16561	Atliq Blu	Delhi	4362	3047	57M	65.7%	4.28	25.6%
16562	Atliq Bay	Delhi	4762	3302	56M	53.4%	3.07	25.2%
16563	Atliq Palace	Delhi	7054	4939	88M	66.3%	4.27	25.2%
17558	Atliq Grands	Mumbai	4975	3478	74M	53.6%	3.05	25.7%
17559	Atliq Exotica	Mumbai	6074	4301	93M	66.1%	4.32	24.0%
17560	Atliq City	Mumbai	5940	4129	87M	53.1%	3.04	25.1%
17561	Atliq Blu	Mumbai	5120	3591	73M	66.2%	4.30	24.4%
17562	Atliq Bay	Mumbai	3388	2358	51M	44.9%	2.37	25.4%
17563	Atliq Palace	Mumbai	6259	4423	100M	66.1%	4.29	24.4%
17564	Atliq Seasons	Mumbai	3934	2777	65M	44.6%	2.30	24.8%
Total			132939	93242	1688M	57.8%	3.62	24.8%



Filter by Properties

All

Filter by City

All

Filter by Status

All

Filter by Platform

All

Filter by Month

All

Filter by Week no

All



Revenue

1.69bn

Total Bookings

132.94K

Total Cancellation

33.02K

Cancellation %

24.84%

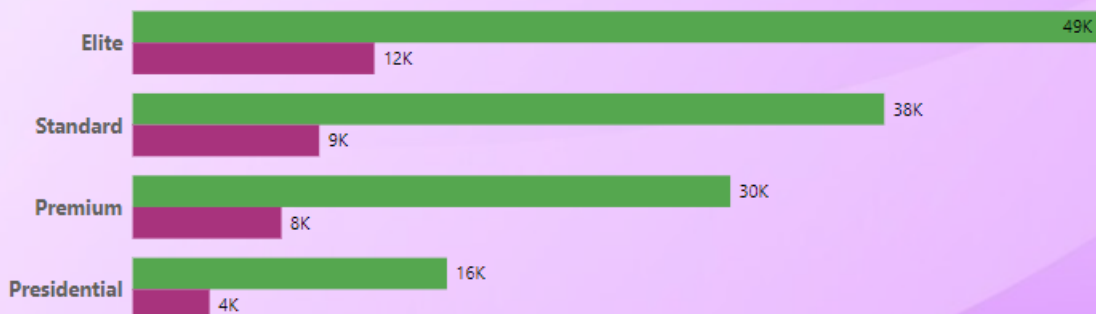
Avg Rating

3.62

Occupancy %

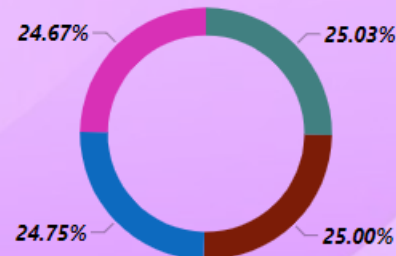
57.8%

Bookings vs Cancellation by room class

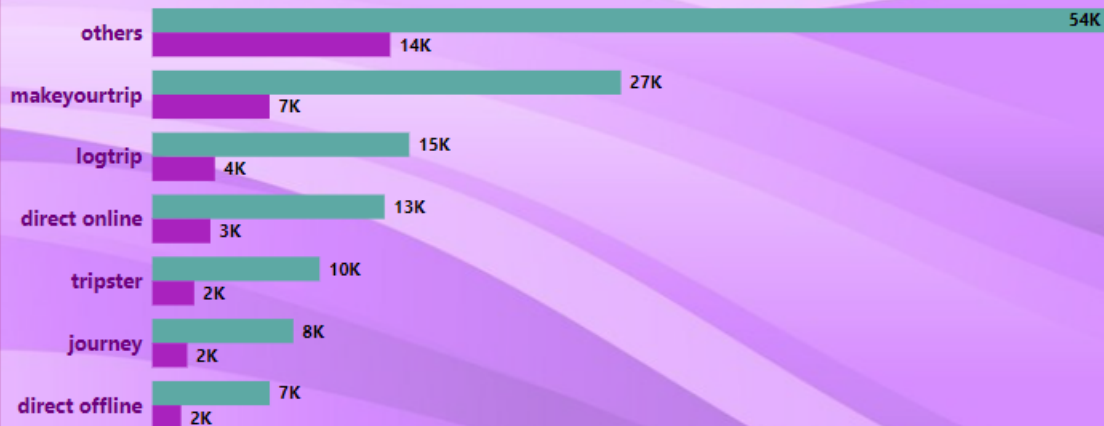


Cancellation% by City

● Delhi ● Bangalore ● Mumbai ● Hyderabad



Bookings vs Cancellation by Platform



Cancellation% by Room Class

● Elite ● Premium ● Standard ● Presidential

