




































region All  
market All  
division All

## Customer

## Net Sales Report

All values are in USD

Customer	2019	2020	2021	21 vs 20
Acclaimed Stores	1.4M	2.9 M	10.9M	 378.1%
All-Out		0.2 M	0.8M	 495.7%
Amazon	12.2M	37.5 M	82.1M	 218.9%
Argos (Sainsbury's)	0.4M	0.7 M	2.3M	 306.0%
Atlas Stores	0.2M	0.7 M	3.2M	 470.3%
Atliq e Store	7.2M	23.7 M	53.0M	 223.8%
AtliQ Exclusive	9.6M	17.7 M	61.1M	 345.8%
BestBuy	0.9M	1.8 M	6.3M	 356.1%
Boulanger	0.2M	0.8 M	4.1M	 492.9%
Chip 7	0.6M	1.3 M	5.5M	 416.1%
Chiptec		0.4 M	3.0M	 722.0%
Control	0.9M	2.2 M	7.7M	 349.2%
Coolblue	0.5M	1.2 M	4.2M	 360.0%
Costco	1.1M	2.8 M	9.3M	 337.4%
Croma	1.7M	2.5 M	7.5M	 305.1%
Currys (Dixons Carphone)	0.3M	0.8 M	1.9M	 246.9%
Digimarket	0.8M	1.7 M	4.1M	 241.1%
Ebay	2.6M	6.3 M	15.2M	 242.2%
Electricalsara Stores	0.1M	0.6 M	1.9M	 286.0%
Electricalsbea Stores		0.1 M	0.7M	 504.6%
Electricalslance Stores	0.1M	0.7 M	2.3M	 313.3%
Electricalslytical	1.8M	2.6 M	11.9M	 457.5%
Electricalsocity	2.3M	3.5 M	12.4M	 358.8%
Electricalsquipo Stores	0.2M	0.7 M	3.6M	 535.3%
Elite	0.4M	0.8 M	4.1M	 495.5%
Elkj�p	0.5M	1.3 M	5.2M	 391.9%
Epic Stores	0.4M	0.9 M	4.2M	 446.1%
Euronics	0.4M	0.9 M	3.9M	 444.7%
Expert	0.8M	1.8 M	6.4M	 364.0%
Expression	1.7M	3.0 M	9.8M	 328.2%
Ezone	1.5M	2.0 M	7.9M	 391.6%
Flawless Stores	0.1M	0.5 M	1.8M	 396.3%
Flipkart	2.9M	8.3 M	19.3M	 231.0%
Fnac-Darty	0.5M	0.8 M	2.9M	 349.8%
Forward Stores	0.6M	1.5 M	4.1M	 272.0%

## AtliQ Hardwares



Girias	1.5M	2.1 M	8.7M		419.3%
Info Stores	0.1M	0.5 M	1.8M		384.1%
Insight	0.4M	1.0 M	2.8M		271.8%
Integration Stores		0.2 M	1.4M		887.2%
Leader	4.7M	6.0 M	18.8M		314.8%
Logic Stores	0.2M	0.9 M	4.8M		515.2%
Lotus	1.5M	2.1 M	8.1M		382.6%
Neptune	1.0M	3.4 M	16.1M		471.5%
Nomad Stores	0.5M	1.6 M	4.0M		246.9%
Notebillig	0.2M	0.4 M	1.1M		287.4%
Nova		0.0 M	0.4M		2664.9%
Novus	1.9M	3.7 M	9.9M		264.2%
Otto	0.3M	0.4 M	1.2M		298.6%
Premium Stores	0.5M	1.1 M	3.9M		353.1%
Propel	1.6M	2.5 M	10.8M		440.6%
Radio Popular	0.5M	1.5 M	5.3M		362.6%
Radio Shack	0.8M	1.7 M	5.4M		311.5%
Reliance Digital	1.6M	2.6 M	9.7M		377.9%
Relief	0.4M	1.0 M	4.1M		403.6%
Sage	4.8M	6.4 M	20.7M		321.5%
Saturn	0.2M	0.4 M	1.2M		310.5%
Sorefoz	0.6M	1.1 M	4.7M		433.6%
Sound	0.6M	1.7 M	4.4M		260.3%
Staples	1.2M	2.9 M	8.8M		307.0%
Surface Stores	0.1M	0.5 M	2.1M		398.8%
Synthetic	1.9M	4.4 M	12.2M		276.0%
Taobao	0.2M	1.3 M	3.3M		248.7%
UniEuro	0.6M	1.6 M	7.3M		457.0%
Vijay Sales	1.7M	2.1 M	8.5M		397.8%
Viveks	1.6M	2.2 M	7.8M		348.1%
walmart	1.3M	2.6 M	9.7M		370.4%
Zone	0.3M	1.6 M	5.3M		336.2%
<b>Grand Total</b>	<b>87.5M</b>	<b>196.7 M</b>	<b>598.9M</b>		<b>304.5%</b>