

blinkit!

Kelly's Last minute app

FILTER PANEL

Outlet Location Type

All

Outlet Size

All

Item Type

All

P1.20M

TOTAL SALES



3.9

AVG RATING



P141

AVG SALES



8523

NO OF ITEMS



METRICS

Total Sales

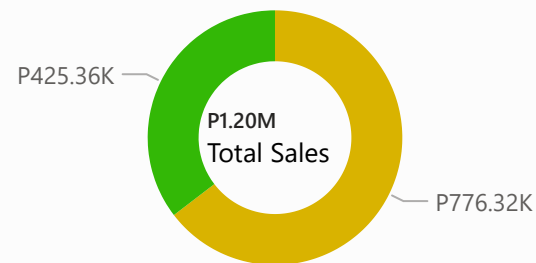
Avg Sales

No of Items

Avg Rating

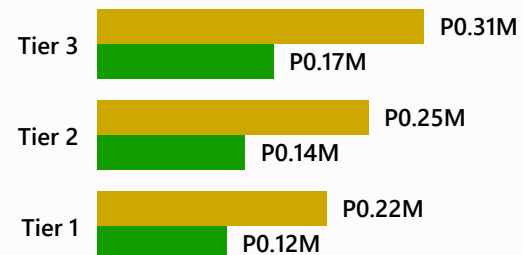
FAT CONTENT

Low Fat Regular

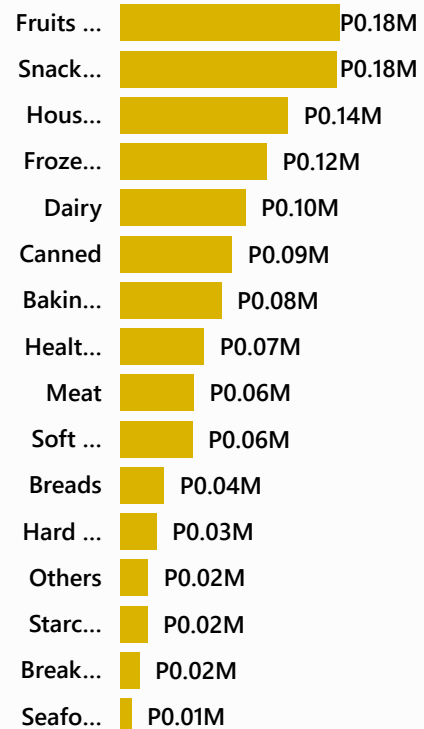


FAT BY OUTLET

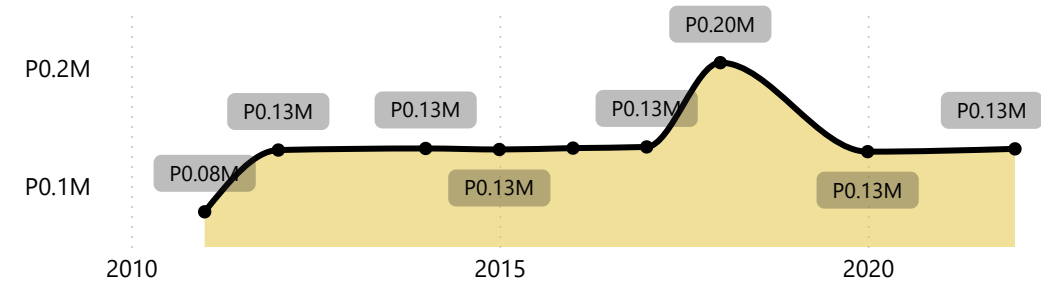
Low Fat Regular



ITEM TYPE

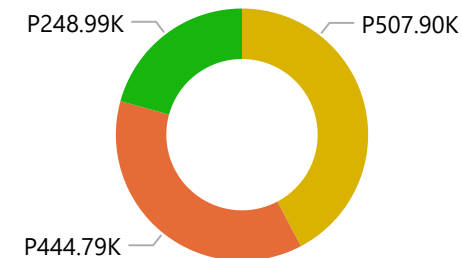


OUTLET ESTABLISHMENT

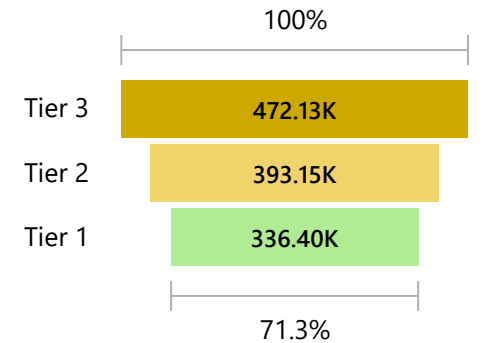


Outlet Size

Medium Small High



OUTLET LOCATION



OUTLET TYPE

Outlet Type	Total Sales	No of Items	Avg Sales	Avg Rating	Item Visibility
Supermarket Type3	P130.71K	935	P140	4	54.80
Grocery Store	P151.94K	1083	P140	4	113.57
Supermarket Type1	P787.55K	5577	P141	4	338.65
Supermarket Type2	P131.48K	928	P142	4	56.62