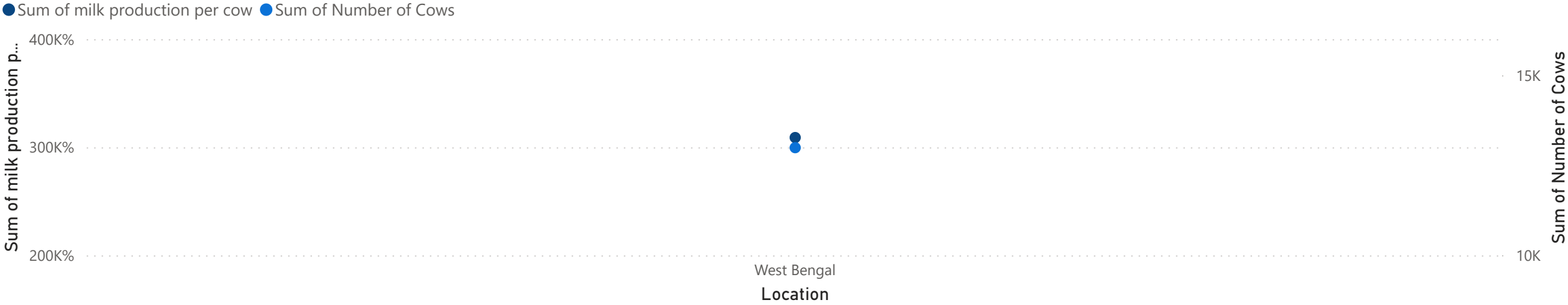
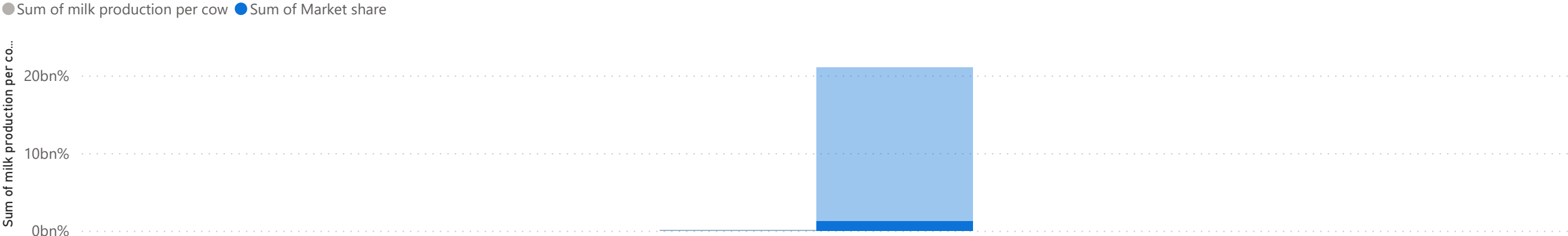


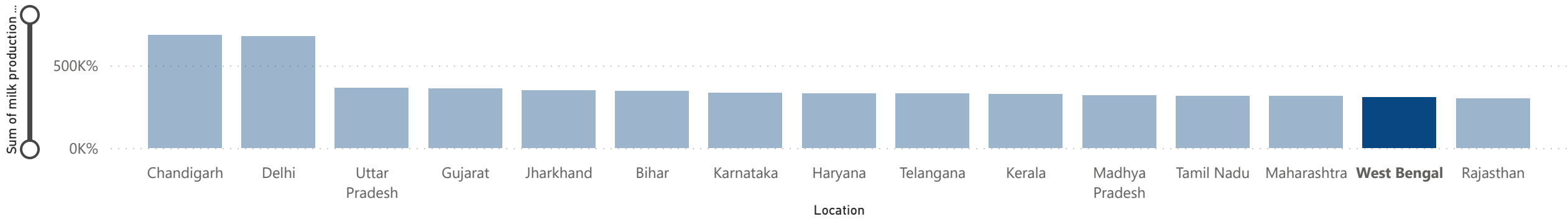
Sum of milk production per cow and Sum of Number of Cows by Location



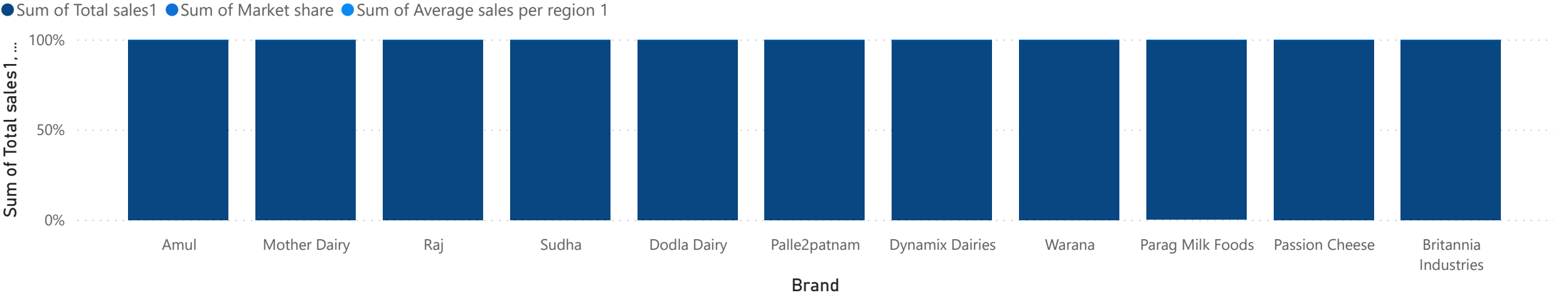
Sum of milk production per cow and Sum of Market share



Sum of milk production per cow by Location



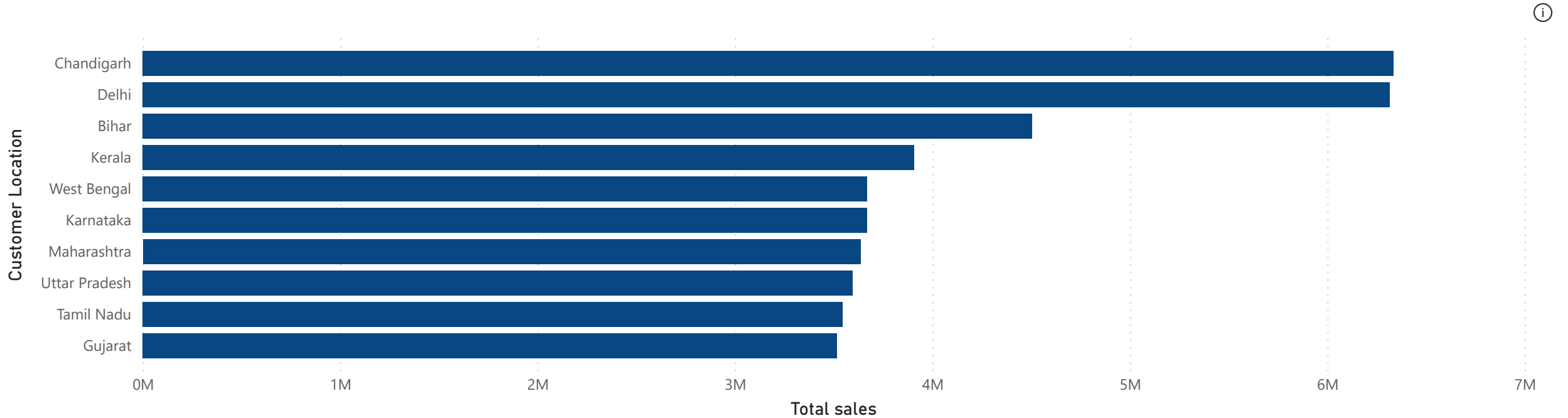
Sum of Total sales1, Sum of Market share and Sum of Average sales per region 1 by Brand



top customer locations by total sales



Showing results for *Top 10 customer location of dairy datasets by total sales of those dairy datasets*



Storage Condition	Sum of Shelf Life	Availability Score
Ambient	42508	252.07
Frozen	33646	252.07
Polythene Packet	331	252.07
Refrigerated	44279	252.07
Tetra Pack	5213	252.07
Total	125977	

Minimum Stock Threshold (liters/kg)	Sum of Reorder quantity gap	Sum of Quantity in Stock (liters/kg) ▼
26	-11889	17755
88	-11190	17422
42	-10213	17301
78	-9606	16870
46	-11046	16686
71	-10011	16241
18	-9857	15858
61	-10075	15856
16	-8327	15134
83	-8745	14657
92	-8536	14621
97	-8183	14602
62	-9423	14204
94	-8879	14183
90	-7949	14181
59	-8066	14146
12	-8763	14097
64	-8547	14079
74	-8885	14015
34	-8009	13911
19	-8133	13904
56	-8682	13750
33	-8175	13681
95	-7283	13621
66	-7646	13427
25	-7758	13401
51 Total	-7812 -616152	13202 1090197