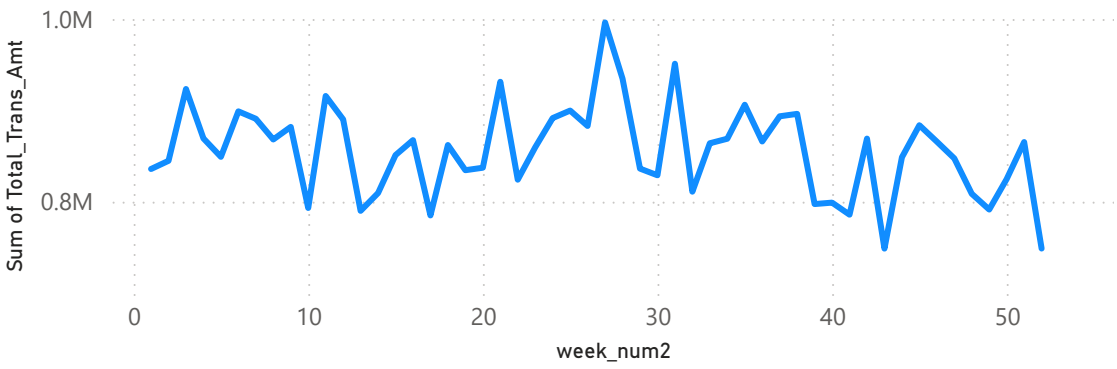


week_num2	Previous_week_Revenue	Current_week_Revenue	Week_over_week_revenue
52	1070439	933134	-12.8%
51	1026549	1070439	4.3%
50	980152	1026549	4.7%
49	1008777	980152	-2.8%
48	1047120	1008777	-3.7%

Delinquent_Acc	%GT Count of Delinquent_Acc
0	93.93%
1	6.07%
Total	100.00%

Sum of Total\_Trans\_Amt by week\_num2



Activation_30_Days	%GT Count of Activation_30_Days
0	42.53%
1	57.47%
Total	100.00%

Delinquent_Acc	Blue-collar	Businessman	Govt	Retirees	Selfemployeed	White-collar	Total
0	14.76%	17.81%	13.97%	9.15%	23.82%	14.41%	93.93%
1	0.86%	1.00%	1.12%	0.60%	1.65%	0.84%	6.07%
Total	15.62%	18.81%	15.09%	9.75%	25.47%	15.26%	100.00%

# Credit Card Transaction Report

Revenue

55M

Amount

44.5M

Total Interest

7.8M

Count

655.7K

Card_Category	Current_week_Revenue	Sum of Total_Trans_Amt	Sum of Interest_Earned
Blue	933134	36957875	6495888
Silver	933134	4586746	812081
Gold	933134	2024078	373784
Platinum	933134	953314	161629
Total	933134	44522013	7843382

Q4

Q3

Q2

Q1

Silver

Blue

Gold

Platinum

Week\_Start\_Date

All

F

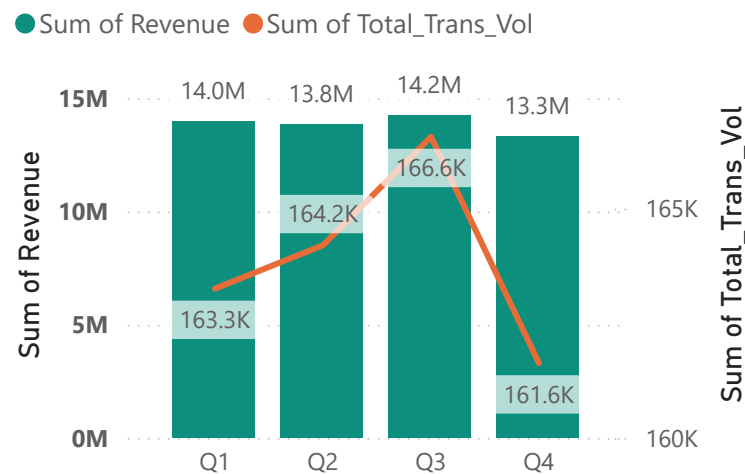
M

Medium

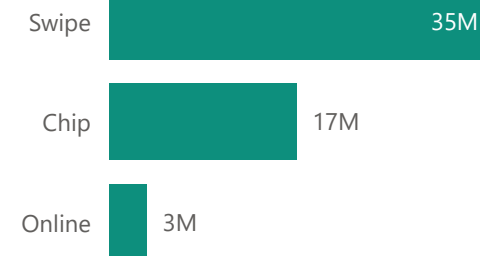
Low

High

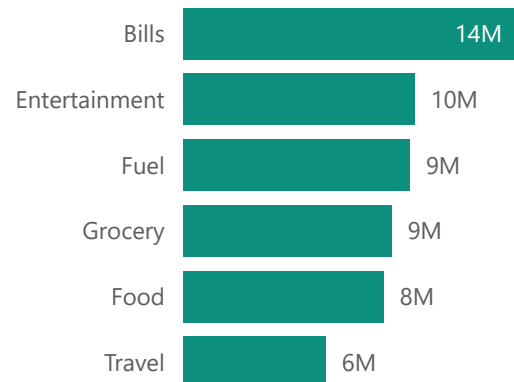
QTR Revenue and Total trans count



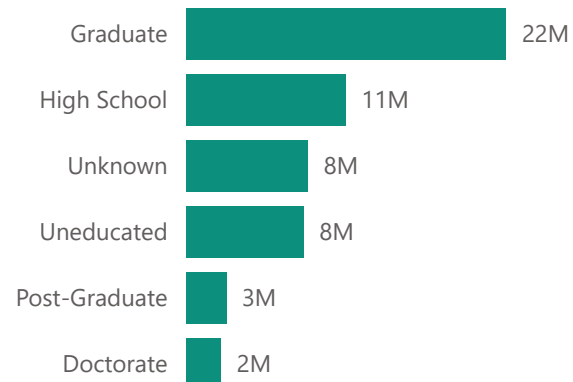
Revenue by Expenditure Type



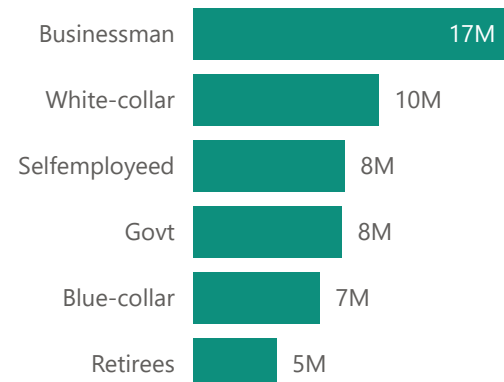
Revenue by Expenditure Type



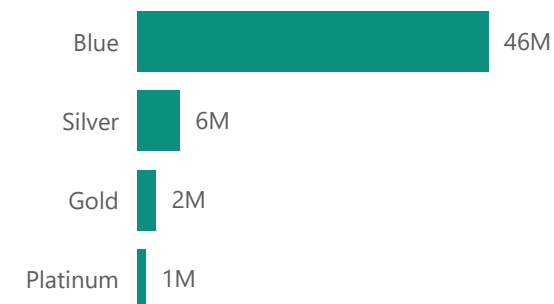
Revenue by Expenditure Type



Revenue by Expenditure Type



Revenue by Expenditure Type



# Credit Card Customer Report

Revenue

55M

Total Interest

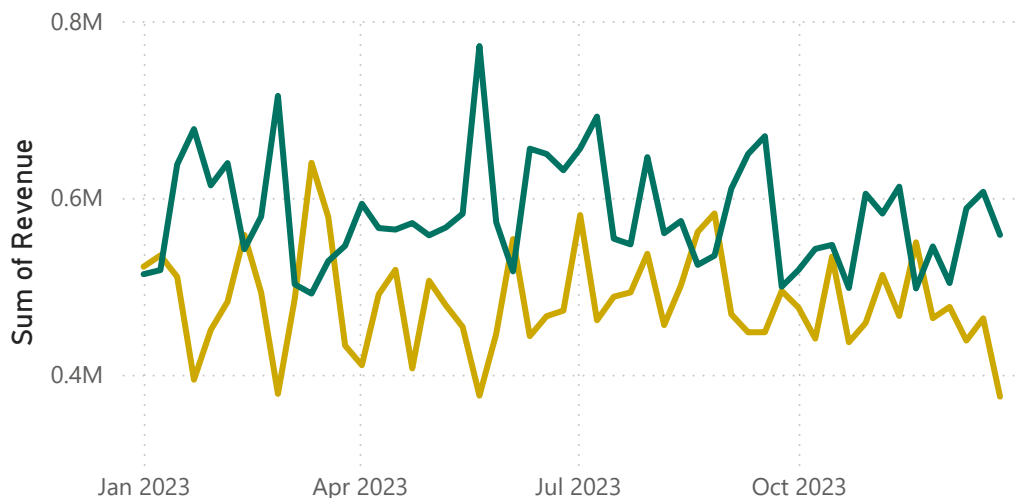
8M

Income

576M

CSS

3.19



Q4

Q3

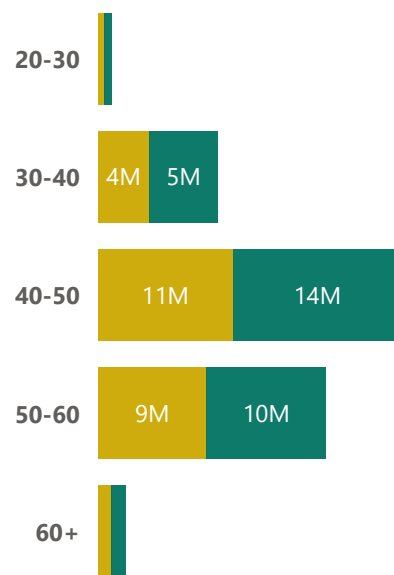
Q2

Q1

Week\_Start\_Date

All

## Revenue by Age Group



M

30M

F

25M

Silver

Blue

Gold

Platinum

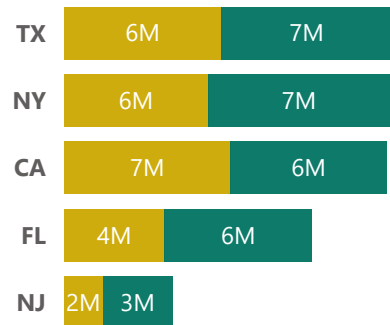
Swipe

Online

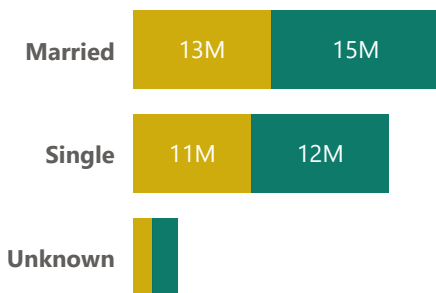
Chip

Customer_Job	Sum of Revenue	Sum of Interest_Earned	Sum of Income
White-collar	10114656	1441074	103930055
Selfemployed	8261758	1119742	75313288
Retirees	4535184	630359	48675030
Govt	8111701	1160016	88773989
Businessman	17387832	2539390	186959919
Blue-collar	6904279	952801	72262158
Total	55315410	7843382	575914439

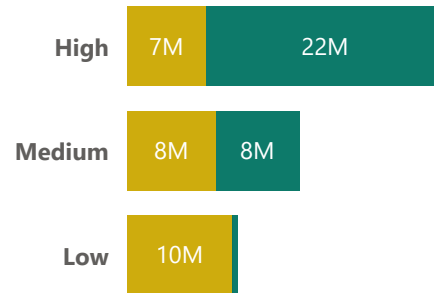
## Top 5 States



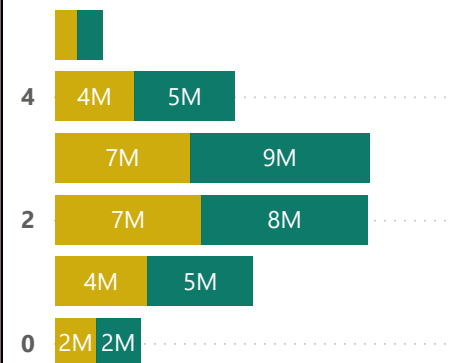
## Revenue by Martial Status



## Revenue by Income Group



## Revenue by Dependent



## Revenue by Education

