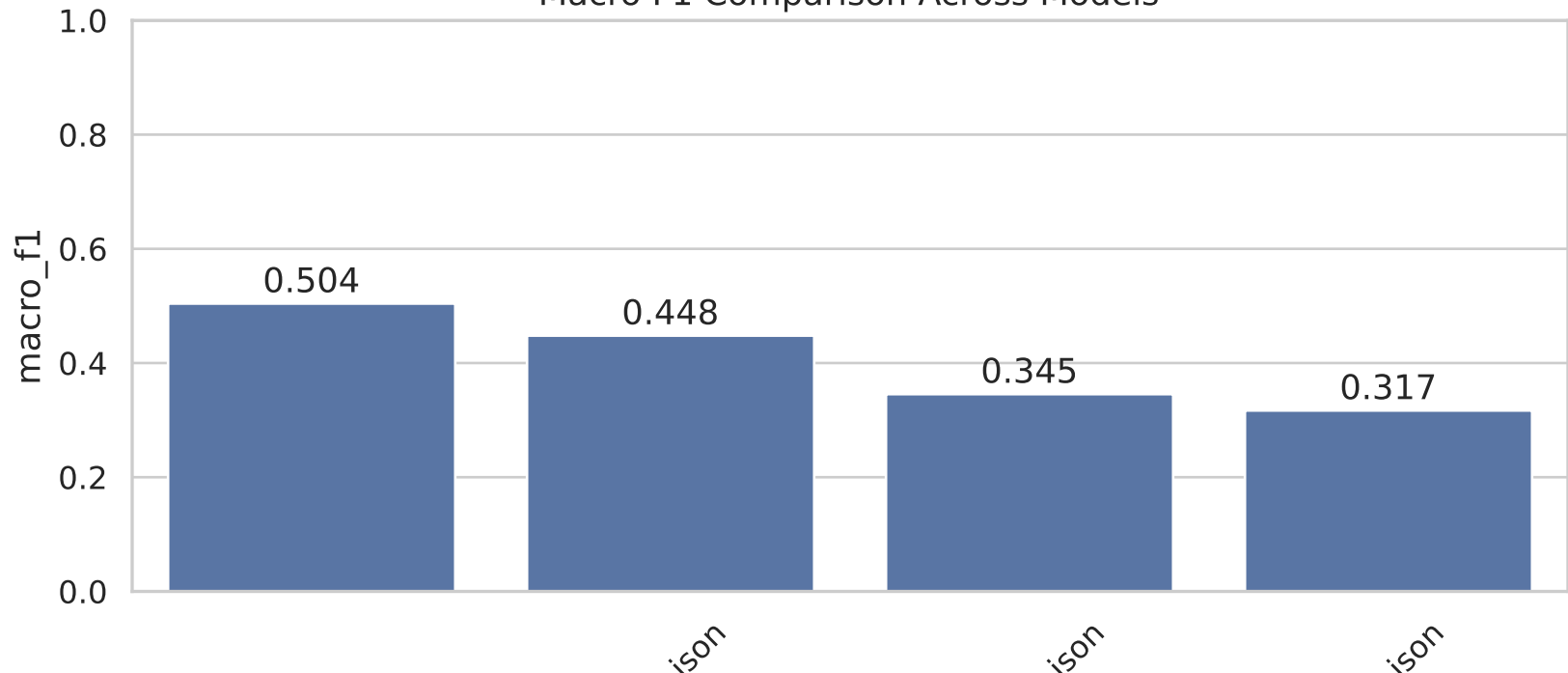


Macro F1 Comparison Across Models



ROC-AUC Comparison Across Models

roc\_auc

1.0  
0.8  
0.6  
0.4  
0.2  
0.0

ison

ison

ison

ie

Confusion Matrix — local\_evaluation\_results\_miner\_model123.onnx\_11-25-2025\_23-10-44.json

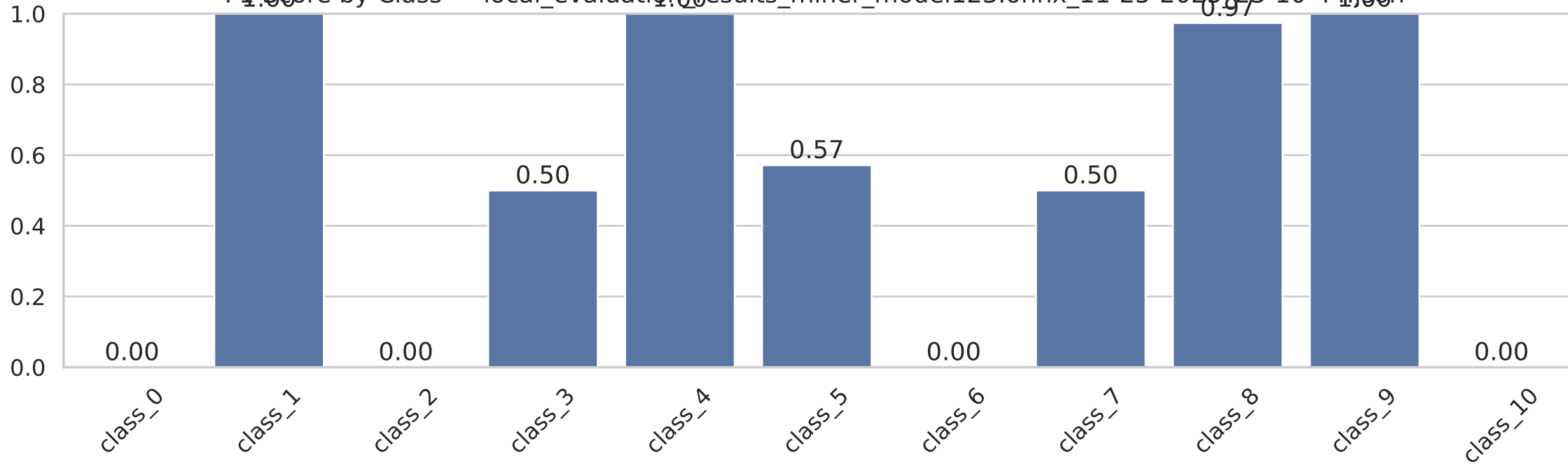
True

class_0	0	0	0	0	0	1	0	0	0	0	0
class_1	0	2	0	0	0	0	0	0	0	0	0
class_2	0	0	0	0	0	0	0	0	0	0	0
class_3	0	0	0	1	0	1	0	1	0	0	0
class_4	0	0	0	0	1	0	0	0	0	0	0
class_5	0	0	0	0	0	2	0	0	0	0	0
class_6	0	0	0	0	0	0	0	0	0	0	0
class_7	0	0	0	0	0	0	0	1	1	0	0
class_8	0	0	0	0	0	1	0	0	37	0	0
class_9	0	0	0	0	0	0	0	0	0	1	0
class_10	0	0	0	0	0	0	0	0	0	0	0

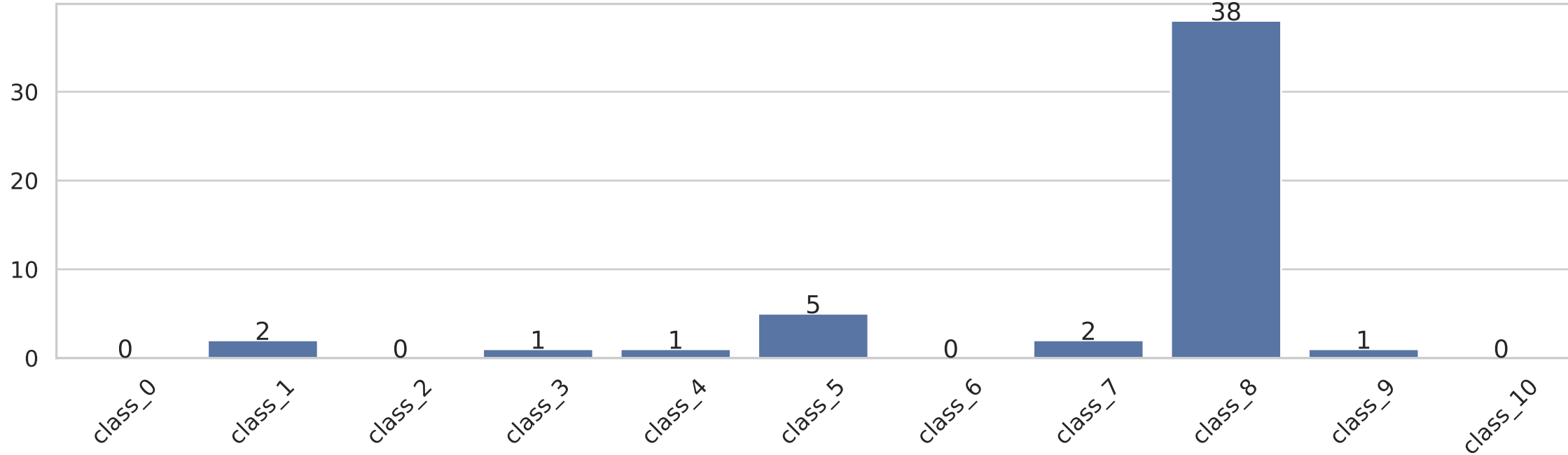
Predicted

35  
30  
25  
20  
15  
10  
5  
0

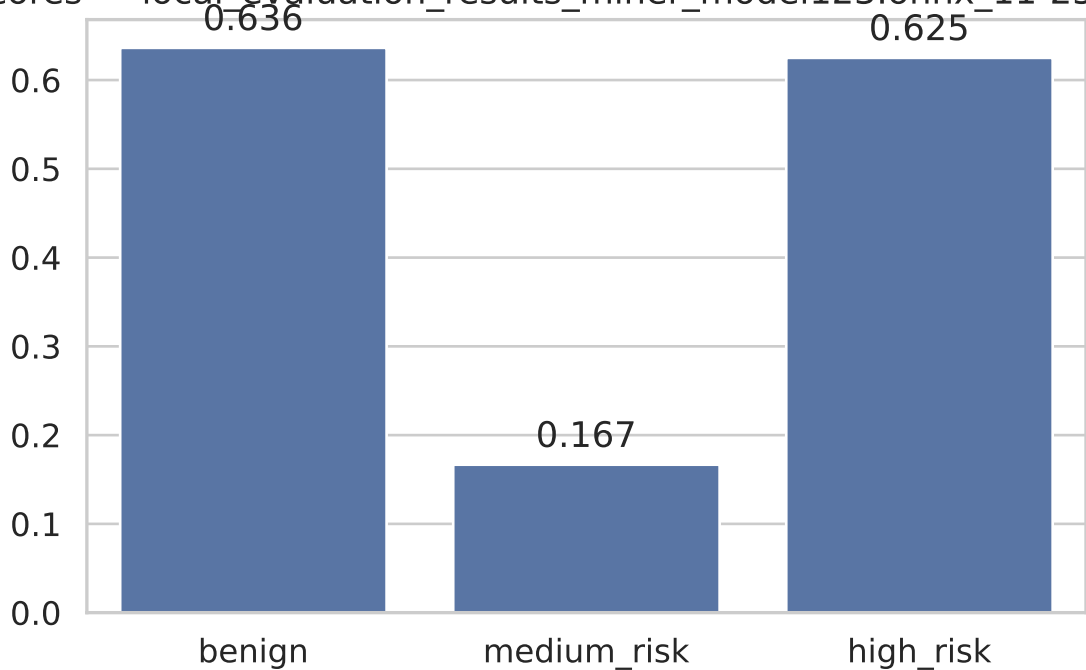
F1 Score by Class — local\_evaluation\_results\_miner\_model123.onnx\_11-25-2025\_23-10-44.json



Prediction Distribution per Miner — local\_evaluation\_results\_miner\_model123.onnx\_11-25-2025\_23-10-44.json



Scores — local\_evaluation\_results\_miner\_model123.onnx\_11-25-2



ions	local_evaluation_results_miner_model123.onnx	11-25-20
1	8	8
1	8	8
3	8	8
3	8	8
3	8	8
4	8	8
5	8	8
5	8	8