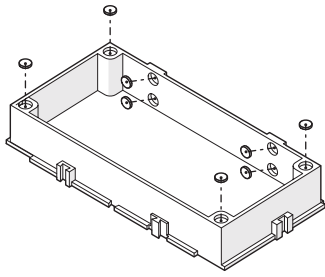
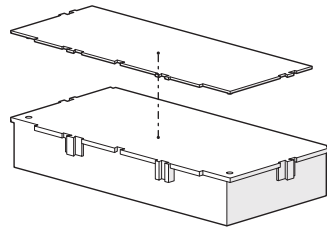


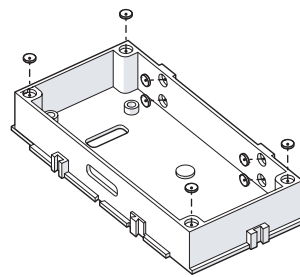
# PUTRID POWERSTATION - BUILD INSTRUCTIONS



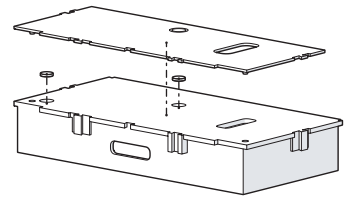
**GLUE IN MAGNETS**



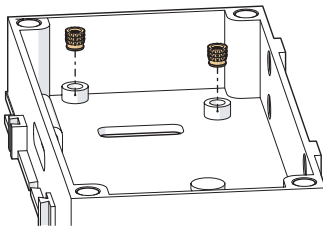
**GLUE ON "B" TOP**



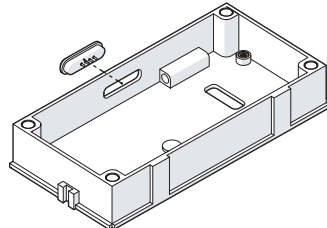
**GLUE IN MAGNETS**



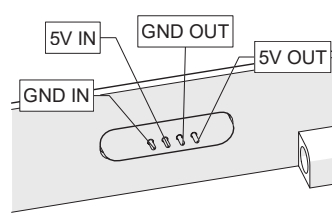
**GLUE ON "A" TOP  
WITH MAGNETS**



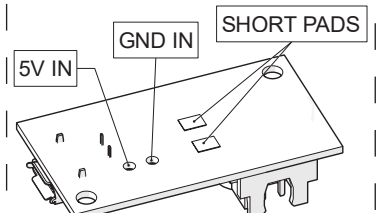
**HEATSTAKE INSERTS**



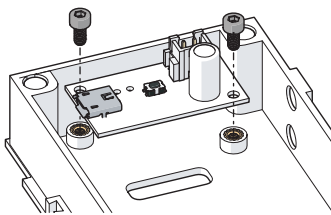
**GLUE IN 4P M  
CONNECTOR**



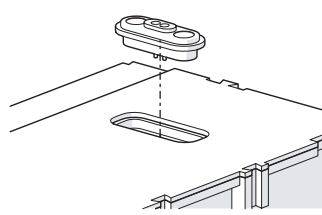
**WIRE 4P M CONNECTOR**



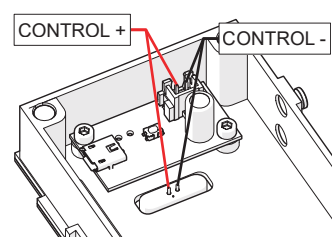
**WIRE PCB**



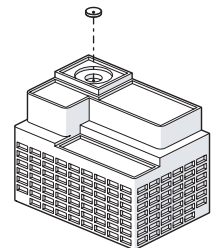
**ATTACH PCB**



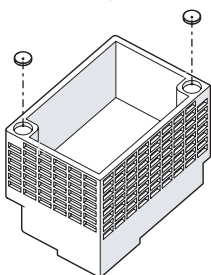
**GLUE IN 2P F  
CONNECTOR**



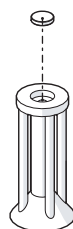
**WIRE IN 2P F  
CONNECTOR**



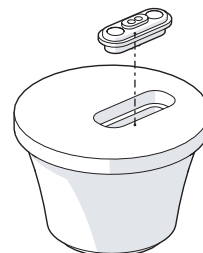
**GLUE IN MAGNET**



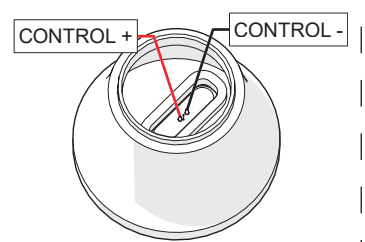
**GLUE IN MAGNETS**



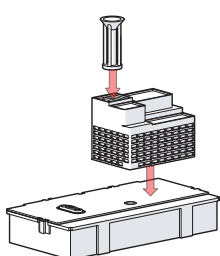
**GLUE IN MAGNET**



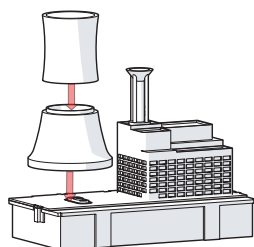
**GLUE IN 2P M  
CONNECTOR**



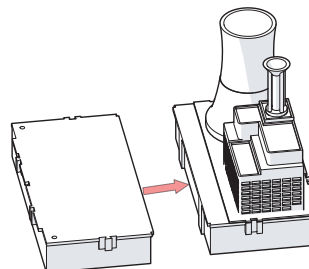
**WIRE IN 2P F  
CONNECTOR**



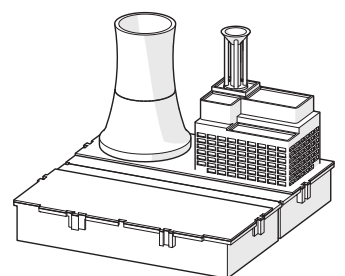
**ASSEMBLE POWER  
STATION**



**ASSEMBLE COOLING  
TOWER**



**ASSEMBLE "A" AND "B"**



**COMPLETED SET**