



Brand: KIPRÉ - City Electric Bike

Model: KEV - KTN-006

Electric system		Main components	
Motor	Brushless hub motor 36V 350W geared motor or 36V 500W gearless	Frame	6061 Al alloy
		Tyres	26"*1.95
		Rim	Al alloy Double
		Front fork	Al alloy Suspension
		Front brake	V Brake (C.STAR)
Battery	36V/10Ah Lithium battery, with electric protection circuit	Rear brake	V Brake (C.STAR)
PAS	1:1 pedal assistant system SSP	Speed gears	Shimano six Speed gears
Accelerator	Hand twist(optional)	Derailleur	SHIMANO Tourney TX-31/ Revo Shift
Controller	36V PAS, brushless	Stem	Al alloy (adjustable)
Charger	100V-230V, 1.8 amps smart charger,Charge time:4-6 hours	Brake lever	Al alloy,cut-off when braking(WuXing)
		Chain	Rust resistant chain
		Chain wheel	42T
		Mudguard	Aluminium
Performance		Rear rack	Al alloy
Max.speed	25km/h(EU), 32km/h(USA/CA)	Saddle	Soft Comfortable
Range	40-45KMS	Seat post	foldable
Max load	100KGS	Pedal	Aluminum and with reflector
Weight	N.W:23.0KGS, G.W:27.0KGS	Light	front/rear lights
Dimension	1620x250x750mm	Others	LED battery meter/ 3 mode PAS, all color available
Capacity	90pcs/20ft, 200/40HQ container		
Free 36V 10AH lithium-ion battery			
LCD 213 digital display: +25USD			
Front disc brake:+15USD ; rear disc brake: + 12USD			
UNIT PRICE: COST, INSURANCE AND FREIGHT			
<div>43</div>		<div>\$790 USD CIF/pc</div>	



Brand: KIPRÉ - City Electric Bike

Model: KEV - KTN-007

Electric system

Main components

Motor	brushless hub motor 36V 350W geared motor or 36V 500W gearless	Frame	6061 Al alloy
		Tyres	26*1.95
		Rim	Al alloy Double
		Front fork	Al alloy Suspension
		Front brake	V Brake (C.STAR)-disc for option
Battery	36V/10Ah Lithium battery,with electric protection circuit	Rear brake	V Brake (C.STAR)-disc for option
		Speed gears	Shimano six Speed gears
		Derailleur	SHIMANO Tourney TX-31/ Revo Shift
PAS	1:1 pedal assistant system SSP	Stem	Al alloy (adjustable)
Accelerator	Hand twist(optional)	Brake lever	Al alloy,cut-off when braking(WuXing)
Controller	36V PAS, brushless	Chain	Rust resistant chain
Charger	100V-230V, 1.8 amps smart charger,Charge time:4-6 hours	Chain wheel	42T
		Mudguard	Aluminium
		Rear rack	Al alloy
Performance		Saddle	Soft Comfortable
Max.speed	25km/h(EU), 32km/h(USA/CA)	Seat post	foldable
Range	40-45KMS	Pedal	Aluminum and with reflector
Max load	100KGS	Light	front/rear lights
Weight	N.W:23.0KGS, G.W:27.0KGS	Others	LED battery meter/ 3 mode PAS, all color available
Dimension	1620x250x750mm		
Capacity	90pcs/20ft, 200/40HQ container		

36V 10AH lithium-ion battery

Front disc brake:+15USD ; rear disc brake: + 12USD

LCD 213 digital display: +25USD





Brand: KIPRÉ - City Electric Bike

Model: KEV - KTN-008

Electric system		Main components	
Motor	brushless hub motor 36V 350W geared motor or 36V 500W gearless	Frame	6061 Al alloy
		Tyres	26**1.95
		Rim	Al alloy Double
		Front fork	Al alloy Suspension
		Front brake	V Brake (C.STAR)-disc for option
Battery	36V/10Ah Lithium battery,with electric protection circuit	Rear brake	V Brake (C.STAR)-disc for option
PAS	1:1 pedal assistant system SSP	Speed gears	Shimano six Speed gears
Accelerator	Hand twist(optional)	Derailleur	SHIMANO Tourney TX-31/ Revo Shift
Controller	36V PAS, brushless	Stem	Al alloy (adjustable)
Charger	100V-230V, 1.8 amps smart charger,Charge time:4-6 hours	Brake lever	Al alloy,cut-off when braking(WuXing)
		Chain	Rust resistant chain
		Chain wheel	42T
		Mudguard	Aluminium
Performance		Rear rack	Al alloy
Max.speed	25km/h(EU), 32km/h(USA/CA)	Saddle	Soft Comfortable
Range	40-45KMS	Seat post	foldable
Max load	100KGS	Pedal	Aluminum and with reflector
Weight	N.W:23.0KGS, G.W:27.0KGS	Light	front/rear lights
Dimension	1620x250x750mm	Others	LED battery meter/ 3 mode PAS, all color available
Capacity	90pcs/20ft, 200/40HQ container		

Free 36V 10AH lithium-ion battery

Front disc brake:+15USD ; rear disc brake: + 12USD

LCD 213 digital display: +25USD





Brand: KIPRÉ - City Electric Bike

Model:KEV- KTN-012

Electric system

Main components

Motor	brushless hub motor 36V 350W geared motor or 36V 500W gearless	Frame	6061 Al alloy
		Tyres	26"x1.95, 700C*38C
		Rim	Al alloy Double-deck
		Front fork	Al alloy Suspension
		Front brake	V Brake (C.STAR)
Battery	36V/10Ah rear rack Lithium battery,with electric protection circuit	Rear brake	Shimano Roller or coaster brake
		Speed gears	SHIMANO Nexus inner 3 Speed gears
PAS	1:1 pedal assistant system SSP	Derailleur	SHIMANO nexus 3/ Revo Shift
Accelerator	Hand twist(optional)	Stem	Al alloy (adjustable)
Controller	36V PAS, brushless	Brake lever	Al alloy,cut-off when braking(WuXing)
Charger	100V-230V, 1.8 amps smart charger,Charge time:4-6 hours	Chain	Rust resistant chain
		Chain wheel	38T
		Mudguard	Aluminium
Performance		Rear rack	Al alloy
Max.speed	25km/h(EU), 32km/h(USA/CA)	Saddle	Soft Comfortable
Range	40-45KMS	Seat post	suspension
Max load	100KGS	Pedal	Aluminum and with reflector
Weight	N.W:26.0KGS, G.W:30.0KGS	Light	front/rear lights
Dimension	1650x280x820mm	Others	front basket/rear bag, LED battery meter/3 speed mode, all color available
Capacity	87pcs/20ft, 128/40HQ container		

Free 36V 10AH lithium-ion battery

LCD 213 digital display: +25USD





Brand: KIPRÉ - City Electric Bike

Model: KEV- KTN-013

Electric system		Main components	
Motor	brushless hub motor 36V 250W geared motor	Frame	6061 Al alloy
		Tyres	700C*38C
		Rim	Al alloy Double-deck
		Front fork	Al alloy Suspension
		Front brake	V Brake (C.STAR)
Battery	36V/10Ah rear rack Lithium battery,with electric protection circuit	Rear brake	V Brake (C.STAR)
PAS	1:1 pedal assistant system SSP	Speed gears	Shimano six Speed gears
Accelerator	Hand twist(optional)	Derailleur	SHIMANO Tourney TX-35
Controller	36V PAS, brushless	Stem	Al alloy (adjustable)
Charger	100V-230V, 1.8 amps smart charger,Charge time:4-6 hours	Brake lever	Al alloy,cut-off when braking(WuXing)
		Chain	Rust resistant chain
		Chain wheel	42T
		Mudguard	Aluminium
Performance		Rear rack	Al alloy
Max.speed	25km/h(EU), 32km/h(USA/CA)	Saddle	Soft Comfortable
Range	40-45KMS	Seat post	suspension
Max load	100KGS	Pedal	Aluminum and with reflector
Weight	N.W:26.0KGS, G.W:30.0KGS	Light	front/rear lights
Dimension	1650x280x820mm	Others	LED battery meter/3 speed mode, all color available
Capacity	64pcs/20ft, 128/40HQ container		
Free 36V 10AH lithium-ion battery			
LCD 213 digital display: +25USD			
<div><div><div>47</div></div><div><div>\$790 USD</div><div>CIF/pc</div></div></div>			



Brand: KIPRÉ - City Electric Bike

Model: KEV-KTN-014

Electric system		Main components	
Motor	brushless hub motor 36V 350W geared motor or 36V 500W gearless	Frame	6061 Al alloy
		Tyres	26"x1.95, 700C*38C
		Rim	Al alloy Double
		Front fork	Al alloy Suspension
		Front brake	V Brake (C.STAR)-disc for option
Battery	36V/10Ah Lithium battery,with electric protection circuit	Rear brake	V Brake (C.STAR)-disc for option
PAS	1:1 pedal assistant system SSP	Speed gears	Shimano six Speed gears
Accelerator	Hand twist(optional)	Derailleur	SHIMANO Tourney TX-31/ Revo Shift
Controller	36V PAS, brushless	Stem	Al alloy (adjustable)
Charger	100V-230V, 1.8 amps smart charger,Charge time:4-6 hours	Brake lever	Al alloy,cut-off when braking(WuXing)
		Chain	Rust resistant chain
		Chain wheel	42T
		Mudguard	Aluminium
Performance		Rear rack	Al alloy
Max.speed	25km/h(EU), 32km/h(USA/CA)	Saddle	Soft Comfortable
Range	40~45KMS	Seat post	Aluminum
Max load	100KGS	Pedal	Aluminum and with reflector
Weight	N.W:23.0KGS, G.W:27.0KGS	Light	front/rear lights
Dimension	1620x250x750mm	Others	LED battery meter/ 3 mode PAS, all color available
Capacity	90pcs/20ft, 200/40HQ container		

Free 36V 10AH lithium-ion battery

Front disc brake:+15USD ; rear disc brake: + 12USD

LCD 213 digital display: +18USD





Brand: KIPRE - Electric Mountain Bike

Model: KEV - Electric Butterfly Mountain Bike

Electric system		Main components	
Motor	brushless hub motor 36V 350W geared motor or 36V 500W gearless	Frame	6061 Al alloy
		Tyres	26"1.95
		Rim	Al alloy Double-deck
		Front fork	Al alloy Suspension
		Front brake	V Brake (C.STAR)-disc for optional
Battery	36V/10Ah Lithium battery,with electric protection circuit	Rear brake	V Brake (C.STAR)-disc for optional
PAS	1:1 pedal assistant system SSP	Speed gears	SHIMANO 7 Speed gears
Accelerator	Hand twist(optional)	Derailleur	SHIMANO Tourney TX-31 / Revo Shift
Controller	36V PAS, brushless	Stem	Al alloy (adjustable)
Charger	100V-230V, 1.8 amps smart charger,Charge time:4-6 hours	Brake lever	Al alloy,cut-off when braking(WuXing)
		Chain	Rust resistant chain
		Chain wheel	42T
		Mudguard	Aluminium
Performance		Rear rack	Al alloy
Max.speed	25km/h(EU), 32km/h(USA/CA)	Saddle	Soft Comfortable
Range	About 40~45KMS for 36V	Seat post	Aluminum
Max load	100KGS	Pedal	Aluminum and with reflector
Weight	N.W:25.0KGS, G.W:30.0KGS	Light	front/rear lights
Dimension	1620x250x750mm	Others	LED battery meter/ 3 mode PAS, all color available
Capacity	90pcs/20ft, 200/40HQ container		
Free 36V 10AH lithium-ion battery			
Front disc brake:+15USD ; rear disc brake: + USD12			
LCD 213 digital display: +18USD			







Brand: KIPRÉ- Electric Mountain Bike		Model: KEV-QD-006	
Electric system		Main components	
Motor	brushless hub motor 36V 350W geared motor or 36V 500W gearless	Frame	6061 Al alloy
		Tyres	26*1.95
		Rim	Al alloy Double-deck
		Front fork	Al alloy Suspension
Battery	36V/10Ah Lithium battery,with electric protection circuit	Front brake	V Brake (C.STAR)-disc for optional
		Rear brake	V Brake (C.STAR)-disc for optional
PAS	1:1 pedal assistant system SSP	Speed gears	SHIMANO 7 Speed gears
Accelerator	Hand twist(optional)	Derailleur	SHIMANO Tourney TX-31
Controller	36V PAS, brushless	Stem	Al alloy (adjustable)
Charger	100V-230V, 1.8 amps smart charger,Charge time:4-6 hours	Brake lever	Al alloy,cut-off when braking(WuXing)
		Chain	Rust resistant chain
		Chain wheel	42T
		Mudguard	Plastic
Performance		Rear rack	Al alloy
Max.speed	25km/h	Saddle	Soft Comfortable
Range	About 40~45KMS for 36V	Seat post	Aluminum
Max load	100KGS	Pedal	Aluminum and with reflector
Weight	N.W:25.0KGS, G.W:30.0KGS	Light	front/rear lights
Dimension	1620x250x750mm	Others	LED battery meter/ 3 mode PAS, all color available
Capacity	90pcs/20ft, 200/40HQ container		
36V 10AH lithium-ion battery			
Front disc brake:+1USD ; rear disc brake: + 12USD			
LCD 213 digital display: +USD25			
<div><div><div>50</div></div><div><div>\$790 USD</div><div>CIF/pc</div></div></div>			



Brand: KIPRÉ- Electric Mountain Bike		Model: KEV- Electric Butterfly (M) Mountain Bike	
Electric system		Main components	
Motor	brushless hub motor 36V 350W geared motor or 36V 500W gearless	Frame	6061 Al alloy
		Tyres	26**1.95
		Rim	Al alloy Double-deck
		Front fork	Al alloy Suspension
		Front brake	V Brake (C.STAR)-disc for optional
Battery	36V/10Ah Lithium battery,with electric protection circuit	Rear brake	V Brake (C.STAR)-disc for optional
PAS	1:1 pedal assistant system SSP	Speed gears	SHIMANO 7 Speed gears
Accelerator	Hand twist(optional)	Derailleur	SHIMANO Tourney TX-31
Controller	36V PAS, brushless	Stem	Al alloy (adjustable)
Charger	100V-230V, 1.8 amps smart charger,Charge time:4-6 hours	Brake lever	Al alloy,cut-off when braking(WuXing)
		Chain	Rust resistant chain
		Chain wheel	42T
		Mudguard	Plastic
Performance		Rear rack	Al alloy
Max.speed	25km/h	Saddle	Soft Comfortable
Range	About 40~45KMS for 36V	Seat post	Aluminum
Max load	100KGS	Pedal	Aluminum and with reflector
Weight	N.W:25.0KGS, G.W:30.0KGS	Light	front/rear lights
Dimension	1620x250x750mm	Others	LED battery meter/ 3 mode PAS, all color available
Capacity	90pcs/20ft, 200/40HQ container		
Free 36V 10AH lithium-ion battery			
Front disc brake:+15USD ; rear disc brake: + 12USD			
LCD 213 digital display: +25USD			
<div><div><div>51</div></div><div><div>\$790 USD</div><div>CIF/pc</div></div></div>			



Brand: KIPRÉ - Electric Mountain Bike		Model: KEV Electric Butterfly (SPORT) Mountain Bike	
Electric system		Main components	
Motor	brushless hub motor 36V 350W geared motor or 36V 500W gearless	Frame	6061 Al alloy
		Tyres	26**1.95
		Rim	Al alloy Double-deck
		Front fork	Al alloy Suspension
Battery	36V/10Ah Lithium battery,with electric protection circuit	Front brake	V Brake (C.STAR)-disc for optional
		Rear brake	V Brake (C.STAR)-disc for optional
		Speed gears	SHIMANO 7 Speed gears
		Derailleur	SHIMANO Tourney TX-31
PAS	1:1 pedal assistant system SSP	Stem	Al alloy (adjustable)
Accelerator	Hand twist(optional)	Brake lever	Al alloy,cut-off when braking(WuXing)
Controller	36V PAS, brushless	Chain	Rust resistant chain
Charger	100V-230V, 1.8 amps smart charger,Charge time:4-6 hours	Chain wheel	42T
		Mudguard	Plastic
		Rear rack	Al alloy
		Performance	
Max.speed	25km/h	Seat post	Aluminum
Range	About 40-45KMS for 36V	Pedal	Aluminum and with reflector
Max load	100KGS	Light	front/rear lights
Weight	N.W:25.0KGS, G.W:30.0KGS	Others	LED battery meter/ 3 mode PAS, all color available
Dimension	1620x250x750mm		
Capacity	90pcs/20ft, 200/40HQ container		
36V 10AH lithium-ion battery			
Front disc brake:+15USD ; rear disc brake: + 12USD			
LCD 213 digital display: +25USD			
			



Brand: KIPRÉ - ELECTRIC FOLDABLE BIKE

Model: KEV- ELECTRIC CITY SPACE FOLDABLE BIKE

Electric system		Main components	
Motor	brushless hub motor 36V 350W geared motor or 36V 500W gearless	Frame	6061 Al alloy
		Tyres	20"1.75(Kenda)
		Rim	Al alloy Double-deck(SAMSON)
		Front fork	Al alloy Suspension(ZOOM)
		Front brake	V Brake (C.STAR)-disc for option
Battery	36V/10Ah Lithium battery,with electric protection circuit	Rear brake	V brake(C.STAR)
PAS	1:1 pedal assistant system SSP	Speed gears	SHIMANO 6 Speed gears
Accelerator	Hand twist(optional)	Derailleur	SHIMANO RD-TX31 / Revo Shift
Controller	36V PAS, brushless(Tongde)	Stem	Al alloy (adjustable)
Charger	100V-230V, 1.8 amps smart charger,Charge time:4-6 hours	Brake lever	Al alloy,cut-off when braking(WuXing)
		Chain	Rust resistant chain
		Chain wheel	48T
		Mudguard	Aluminium
Performance		Rear rack	Al alloy
Max.speed	25km/h	Saddle	Soft Comfortable
Range	About 40~45KMS for 36V	Seat post	foldable
Max load	100KGS	Pedal	Aluminum and with reflector
Weight	N.W:23.0KGS, G.W:26.0KGS	Light	front/rear lights
Dimension	650x400x860mm	Others	LED battery meter/ 3 mode PAS, all color available
Capacity	100pcs/20ft, 224/40HQ container		



Free 36V 10AH lithium-ion battery

Front disc brake:+15 USD



LCD 213 digital display: +25 USD





Brand: KIPRÉ - ELECTRIC FOLDABLE EBIKE		Model: KEV-QD-003	
Electric system		Main components	
Motor	brushless hub motor36 250W geared motor or 36V 500W gearless	Frame	6061 Al alloy
		Tyres	20"1.75(Kenda)
		Rim	Al alloy Double-deck(SAMSON)
		Front fork	Al alloy Suspension(ZOOM)
		Front brake	V Brake (C.STAR)-disc for option
Battery	36V/10Ah Lithium battery,with electric protection circuit	Rear brake	V Brake (C.STAR)
		Speed gears	SHIMANO 6 Speed gears
PAS	1:1 pedal assistant system SSP	Derailleur	SHIMANO RD-TX31 / Revo Shift
Accelerator	Hand twist(optional)	Stem	Al alloy (adjustable)
Controller	36V PAS, brushless(Tongde)	Brake lever	Al alloy,cut-off when braking(WuXing)
Charger	100V-230V, 1.8 amps smart charger,Charge time:4-6 hours	Chain	Rust resistant chain
		Chain wheel	48T
		Mudguard	Aluminium
		Performance	
Max.speed	25km/h	Rear rack	Al alloy
Range	About 40-45KMS for 36V	Saddle	Soft Comfortable
		Seat post	foldable
Max load	100KGS	Pedal	Aluminum and with reflector
Weight	N.W:23.0KGS, G.W:26.0KGS	Light	front/rear lights
Dimension	650x400x860mm	Others	LED battery meter/ 3 mode PAS, all color available
Capacity	100pcs/20ft, 224/40HQ container		
Free 36V 10AH lithium-ion battery			
Front disc brake:+15USD			
LCD 213 digital display: +25USD			
			



Brand: KIPRÉ - ELCTRIC FOLDABLE EBIKE		Model: KEV- QD-004	
Electric system		Main components	
Motor	brushless hub motor 36V 350W geared motor or 36V 500W gearless	Frame	6061 Al alloy
		Tyres	20"1.75(Kenda)
		Rim	Al alloy Double-deck(SAMSON)
		Front fork	Steel normal
		Front brake	V Brake (C.STAR)
		Rear brake	V Brake (C.STAR)
Battery	36V/10Ah Lithium battery,with electric protection circuit	Speed gears	SHIMANO 6 Speed gears
PAS	1:1 pedal assistant system SSP	Derailleur	SHIMANO RD-TX31 / Revo Shift
Accelerator	Hand twist(optional)	Stem	Al alloy (adjustable)
Controller	36V PAS, brushless(Tongde)	Brake lever	Al alloy,cut-off when braking(WuXing)
		Chain	Rust resistant chain
Charger	100V-230V, 1.8 amps smart charger,Charge time:4-6 hours	Chain wheel	48T
		Mudguard	plastic
Performance		Rear rack	without
Max.speed	25km/h	Saddle	Soft Comfortable
Range	About 40~45KMS for 36V	Seat post	foldable
Max load	100KGS	Pedal	Aluminum and with reflector
Weight	N.W:23.0KGS, G.W:26.0KGS	Light	front/rear lights
Dimension	650x400x860mm	Others	LED battery meter/ 3 mode PAS, all color available
Capacity	100pcs/20ft, 224/40HQ container		
Free 36V 10AH lithium-ion battery			
LCD 213 digital display: +25USD			
			





Brand: KIPRÉ - ELECTRIC FOLDABLE BIKE

Model: KEV CITY SPACE II FOLDABLE EBIKE

Electric system		Main components	
Motor	brushless hub motor 36V 250W/350W geared motor(Tongde brand)	Frame	6061 Al alloy
		Tyres	20**1.75(Kenda)
		Rim	Al alloy with steel spoke
		Front fork	Steel normal without suspension
		Front brake	V Brake
Battery	36V 10Ah Lithium battery inside the frame	Rear brake	V Brake
		Speed gears	Shimano six Speed gears
PAS	1:1 pedal assistant system SSP	Derailleur	TZ50
Accelerator	Hand twist(optional)	Stem	Al alloy (adjustable)
Controller	36V PAS, brushless; inside the frame	Brake lever	Al alloy,cut-off when braking(WuXing)
Charger	100V-230V, 1.8 amps smart charger,Charge time:4-6 hours	Chain	Rust resistant chain
		Chain wheel	Steel
		Mudguard	Aluminum
Performance		Rear rack	Aluminum
Max.speed	25km/h	Saddle	Comfortable saddle
Range	40~45KMS	Seat post	Aluminum
Max load	100KGS	Pedal	Plastic and foldable with reflector
Weight	N.W:20KGS, G.W:23.0KGS	light	front/rear lights
Dimension	800x330x680mm	Others	LED battery meter/ 3 mode PAS, all color available
Capacity	106pcs/20ft, 258/40HQ container		





Brand: KIPRÉ - ELECTRIC FOLDABLE BIKE		Model: KEV CITY SPACE III FOLDABLE EBIKE	
Electric system		Main components	
Motor	brushless hub motor 36V 250W/350W geared motor(Tongde brand)	Frame	6061 Al alloy with 4-link suspension
Battery	36V 10Ah Lithium battery inside the frame	Tyres	26**1.95(Kenda)
PAS	1:1 pedal assistant system SSP	Rim	dull wall Al alloy
Accelerator	Hand twist(optional)	Front fork	SUSPENSION(SUNTOUR)
Controller	36V PAS, brushless; inside the frame	Front brake	Disc Brake(Tektro)
Charger	100V-230V, 1.8 amps smart charger,Charge time:4-6 hours	Rear brake	Disc Brake(Tektro)
Performance		Speed gears	Shimano six Speed gears
		Derailleur	SHIMANO TOURNEY TX31
Max.speed	25km/h	Stem	Al alloy (adjustable)
Range	40-45KMS	Brake lever	Al alloy,cut-off when braking(WuXing)
Max load	100KGS	Chain	Rust resistant chain
Weight	N.W:25KGS, G.W:28.0KGS	Chain wheel	Alloy
Dimension	800x330x680mm	Mudguard	Plastic
Capacity	90pcs/20ft, 200/40HQ container	Rear rack	N/M
Changzhou Trotter Electricity Machinery Co., Ltd		Saddle	comfortable saddle
Front disc brake:+15USD ; rear disc brake: +12USD		Seat post	Aluminum
LCD 213 digital display: +25USD		Pedal	Plastic and foldable with reflector
		light	front/rear lights
		Others	LED battery meter/ 3 mode PAS, all color available
<div>   </div>			



Brand: KIPRÉ - ELECTRIC MOUTAIN BIKE		Model: KEV- ELCTRIC BUTTERFLY(SAL) MOUNTAIN BIKE	
Electric system		Main components	
Motor	brushless hub motor 36V 250W geared motor(Tongde brand)	Frame	Steel
		Tyres	26"*1.95
		Rim	Al alloy
	brushless hub motor 36V 500W gearless motor(for option)	Front fork	Steel Suspension
		Front brake	V Brake (C.STAR)
Battery	36V/10Ah Lead acid battery	Rear brake	Hub Brake (C.STAR)
		Speed gears	Shimano six Speed gears
PAS	1:1 pedal assistant system SSP	Derailleur	SHIMANO Tourney TZ-50/ Revo Shift
Accelerator	Hand twist(optional)	Handle bar support	Al alloy (adjustable)
Controller	36V PAS, brushless	Brake lever	Al alloy,cut-off when braking(WuXing)
		Chain	Rust resistant chain
Charger	100V-230V, 1.8 amps smart charger,Charge time:6-8 hours	Chain wheel	Steel/Al alloy
		Mudguard	Al alloy
Performance		Rear rack	Steel
Max.speed	25km/h(EU), 32km/h(USA/CA)	Saddle	Soft Comfortable
Range	35-40KMS	Seat post	Steel
		Pedal	Plastic and with reflector
Max load	100KGS	F-wheel hub	Steel
Weight	N.W:38.0KGS, G.W:42.0KGS		
Dimension	1620x250x750mm	Others	front/rear lights, battery meter, all color available
Capacity	90pcs/20ft, 200/40HQ container		

58

\$790 USD
CIF/pc



Brand: KIPRÉ - ELECTRIC CITY BIKE		Model: KEV-KT-0609014	
Electric system		Main components	
Motor	brushless hub motor 36V 250W geared or gearless motor(Tongde brand)	Frame	Steel with plastic cover
		Tyres	26"1.75
		Rim	Al alloy sigle
	brushless hub motor 36V 500W gearless or gearless motor(for option)	Front fork	Steel Suspension
Battery	36V/10Ah Lead acid battery	Front brake	V Brake (C.STAR)
		Rear brake	Hub Brake (C.STAR)
		Speed gears	Shimano six Speed gears
PAS	1:1 pedal assistant system SSP	Derailleur	SHIMANO Tourney TZ-50/ Revo Shift
Accelerator	Hand twist(optional)	Handle bar support	Steel (adjustable)
Controller	36V PAS, brushless	Brake lever	Al alloy,cut-off when braking(WuXing)
Charger	100V-230V, 1.8 amps smart charger,Charge time:6-8 hours	Chain	Rust resistant chain
		Chain wheel	Steel/Al alloy
		Mudguard	Steel
		Performance	
Max.speed	25km/h(EU), 32km/h(USA/CA)	Rear rack	Steel
Range	40-45KMS	Saddle	Soft Comfortable
		Seat post	Foldable
Max load	100KGS	Pedal	Plastic and with reflector
		F-wheel hub	Steel
Weight	N.W:38.0KGS, G.W:42.0KGS	Others	front/rear lights, LCD battery meter/speed meter in front light, front basket/rear box, all color available
Dimension	1620x250x750mm		
Capacity	90pcs/20ft, 200/40HQ container		

59

\$790 USD
CIF/pc

59

\$790 USD
CIF/pc



Brand: KIPRÉ - ELECTRIC TRICYCLE

Model: KEV - KTN-004

Electric system

Main components

Motor	brushless hub gearless motor 250W(350W or 500W for optional)	Frame	Steel
		Tyres	Front 20", rear 16"
		Rim	Al alloy
		Front fork	Steel normal
		Front brake	V
Battery	36V/10Ah Lithium battery	Rear brake	Shimano Roller
PAS	1:1 SSP	Speed gears	Shimano nexus 3 inner
Acceleretor	Thumb twist	Derailleur	nexus 3 inner SP
Controller	36V , brushless	Handle bar support	Aluminium adjustable
Charger	100V-230V, Charge time:4-6 hours	Brake lever	Al alloy,cut-off when braking(WuXing)
		Chain	Rustless
		Chain wheel/Brace	Steel
		Mudguard	Steel
Performance		Rear rack	with rear basket
Max.speed	25km/h	Saddle	Soft Comfortable
Range	About 40-45KMS	Seat post	Steel
		Climb capacity	30
Max load	150KGS	Other function	Swing motion system
Weight	N.W:39.0KGS, G.W:42.0KGS	Others	front/rear lights, LED battery meter, front /rear lights, swing motion system,all color available
Dimension	1550x550x750mm		
Capacity	39pcs/20ft, 84/40HQ container		





Brand: KIPRÉ- ELECTRIC BIKE

Model: KV-TP-300(72V)

Electric system		Main components	
Motor	Brushless 72V3000W	Frame	Steel with dashpot
		Tyres	27.5"x2.6 (KENDA)
		Rim	Al alloy Double-deck
Display	LCD (S900)	Front fork	Al alloy Dashpot (Zoom)
		Front brake	Hydraulic disk Brake (TEKTRO)
Battery	72V/26Ah LG Lithium battery,with electric protection circuit	Rear brake	Hydraulic disk brake(TEKTRO)
		Speed gears	SHIMANO 7 speed gears
PAS	1:1 intelligent pedal assistant system	Derailleur	SHIMANO ARDM310DLC
		Handle bar support	Al alloy (PROMAX)
Controller	72V intelligent PAS, brushless	Brake lever	Al alloy,cut-off when braking(TEKTRO)
Charger	100V-230V, 5 amps smart charger,Charge time:4-6 hours	Chain	Rust resistant chain
		Chain wheel/Brace	Al-alloy (Prowheel)
		Saddle	Soft Comfortable (VELO)
Performance		Seat post	Al alloy(PROMAX)
Max.speed	50-55km/h	Pedal	Al alloy and with reflector
Range	About 100-120KMS	F/R-wheel hub	Al alloy (QUANDO)
Max load	100KGS		
Weight		Options	
Dimension			
Capacity			





Brand: KIPRÉ - ELECTRIC BIKE


Model: KEV-TN-001


Brand: KIPRE - ELECTRIC BIKE		Model: KEV-TN-001	
Electric system		Main components	
Motor	brushless hub motor 36V250W	Frame	6061 Al alloy Suspension
		Tyres	26"x2.3(Kenda)
		Rim	Al alloy
Display	LCD S700	Front fork	Al alloy Dashpot
		Front brake	Disc Brake (C.Star)
Battery	36V/10Ah Lithium battery,with electric protection circuit	Rear brake	Disc Brake (C.Star)
		Speed gears	SHIMANO 7 speed gears
		Derailleur	SHIMANO RD-TX31 / Revo Shift
PAS	1:1 intelligent pedal assistant system	Handle bar support	Al alloy
Controller	36V15A intelligent PAS, brushless	Brake lever	Al alloy,cut-off when braking
		Chain	7 Speed chain
Charger	100V-230V, 2 amps smart charger,Charge time:4-6 hours	Chain wheel/Brace	42 Steel Teeth's AL-ALLOY
		Stem	AL-Alloy
		Rear rack	/
Performance		Saddle	thick keened soft seat
Max.speed	33-40km/h(US)	Seat post	AL-Alloy
Range	About 30-50KMS	Pedal	Bigger Size Al alloy and with reflector
Max load	100KGS	F-wheel hub	Steel
Weight	N.W:27.0KGS, G.W:35.0KGS	Options	front/rear lights
Dimension			





Brand: KIPRÉ - ELECTRIC BIKE		Model: KEV - M-002(27.5)	
Electric system		Main components	
Motor	Brushless 36V250W	Frame	6061 Al alloy
		Tyres	27.5"x2.1 (KENDA)
		Rim	Al alloy Double-deck
Display	LCD (S700)	Front fork	Al alloy Dashpot (MOZO)
		Front brake	disk Brake (C-Star)
Battery	36V/10.4Ah Samsung Lithium battery,with electric protection circuit	Rear brake	disk brake(C-star)
		Speed gears	SHIMANO 7 speed gears
PAS	1:1 intelligent pedal assistant system	Deraillieur	SHIMANO ARDM310DLC
		Handle bar support	Al alloy (PROMAX)
Controller	36V intelligent PAS, brushless	Brake lever	Al alloy,cut-off when braking(PROMAX)
Charger	100V-230V, 1.8 amps smart charger,Charge time:4-6 hours	Chain	Rust resistant chain
		Chain wheel/Brace	Al-alloy (Prowheel1)
		Saddle	Soft Comfortable (VELO)
Performance		Seat post	Al alloy(PROMAX)
Max.speed	28km/h(EU) or 33km/h(USA)	Pedal	Al alloy and with reflector
Range	About 40-55KMS	F/R-wheel hub	Al alloy(QUANDO)
		Size	Size: 700x200x1340Weight: 25 Kg
Max load	100KGS	Options	LED Front light
Weight	N.W:25.0KGS, G.W:32.0KGS		
Dimension	700x200x1340		
Capacity	163pcs/20ft, 357/40HQ container		







Brand: KIPRÉ - ELECTRIC BIKE

Model: KEV-TM-001(27.5)-BSM

Electric system		Main components	
Motor	BB motor 36V350W(BAFANG Speed)	Frame	6061 Al alloy
		Tyres	27.5"x2.1 (KENDA)
		Rim	Al alloy Double-deck
Display	LCD (Bafang)	Front fork	Al alloy Dashpot (MOZO)
		Front brake	disk Brake (PROMAX)
Battery	36V/10.4Ah SAMSUNG Lithium battery,with electric protection circuit	Rear brake	disk brake(PROMAX)
		Speed gears	SHIMANO 7 speed gears
		Derailleur	SHIMANO TY500
PAS	1:1 intelligent pedal assistant system	Handle bar support	Al alloy (PROMAX)
Controller	36V intelligent PAS, brushless	Brake lever	Al alloy,cut-off when braking
Charger	100V-230V, 1.8 amps smart charger,Charge time:4-6 hours	Chain	Rust resistant chain
		Chain wheel/Brace	BB MOTOR (BAFANG)
		Saddle	Soft Comfortable (VELO)
Performance		Seat post	Al allory
Max.speed	28km/h(EU)	Pedal	Al alloy and with reflector
Range	About 40-55KMS	F/R-wheel hub	Al alloy
Max load	100KGS	Size	700x200x1340Weight: 25 Kg
Weight	N.W:25.0KGS, G.W:32.0KGS	Options	LCD display(BAFANG)
Dimension	700x200x1340		
Capacity	163pcs/20ft, 357/40HQ container		

Price: CIF USD 1290





Brand: KIPRÉ - ELECTRIC BIKE		Model: KEV-TH-003(M)	
Electric system		Main components	
Motor	brushless hub motor 36V250W	Frame	6061 Al alloy
		Tyres	27.5"x3.0 (CST)
		Rim	double Al alloy
Display	LCD display S700	Front fork	Al alloy Dashpot
		Front brake	Disc Brake (CSTAT)
Battery	36V/10Ah Lithium battery,with electric protection circuit	Rear brake	Disc Brake (CSTAT)
		Speed gears	SHIMANO 7 speed gears
PAS	1:1 intelligent pedal assistant system	Derailleur	SHIMANO RD-TX31 / Revo Shift
Controller	36V intelligent PAS, brushless	Handle bar support	Al alloy
		Brake lever	Al alloy,cut-off when braking
Charger	100V-230V, 2 amps smart charger,Charge time:4-6 hours	Chain	7 Speed chain
		Chain wheel/Brace	42 Teeth's Double cover AL-ALLOY
		Stem	AL-Alloy
Performance		Rear rack	
Max.speed	25 to 33 km/h	Saddle	thick keened soft seat
Range	About 30-45KMS	Seat post	AL-Alloy
Max load	100KGS	Pedal	Bigger Size Al alloy and with reflector
Weight	N.W:27.0KGS, G.W:35.0KGS	F-wheel hub	AL-Alloy
Dimension	1450x250x740	Options	front/rear lights

65



\$890 USD
 CIF/pc



Brand: KIPRÉ - ELECTRIC BIKE		Model: KEV-TH-003(F)	
Electric system		Main components	
Motor	brushless hub motor 36V250W	Frame	6061 Al alloy
		Tyres	27.5"x2.1 (Kenda)
		Rim	double Al alloy
Display	LCD display S700	Front fork	Al alloy Dashpot
		Front brake	Disc Brake (CSTAR)
Battery	36V/10Ah Lithium battery,with electric protection circuit	Rear brake	Disc Brake (CSTAR)
		Speed gears	SHIMANO 7 speed gears
PAS	1:1 intelligent pedal assistant system	Derailleur	SHIMANO RD-TX31 / Revo Shift
Controller	36V intelligent PAS, brushless	Handle bar support	Al alloy
Charger	100V-230V, 2 amps smart charger,Charge time:4-6 hours	Brake lever	Al alloy,cut-off when braking
		Chain	7 Speed chain
		Chain wheel/Brace	42 Teeth's Double cover AL-ALLOY
		Stem	AL-Alloy
		Rear rack	
		Saddle	thick keened soft seat
		Seat post	AL-Alloy
		Pedal	Bigger Size Al alloy and with reflector
		F-wheel hub	AL-Alloy
		Options	front/rear lights
Performance			
Max.speed	25 to 33 km/h		
Range	About 30-45KMS		
Max load	100KGS		
Weight	N.W:27.0KGS, G.W:35.0KGS		
Dimension	1450x250x740		







Brand: KIPRÉ - ELECTRIC BIKE		Model: KEV-TH-002	
Electric system		Main components	
Motor	brushless hub motor 48V700W	Frame	6061 Al alloy
		Tyres	26"x4.0
		Rim	Al alloy
		Front fork	Al alloy Dashpot
		Front brake	Disc Brake
Battery	48V/13Ah Lithium battery,with electric protection circuit	Rear brake	Disc Brake
		Speed gears	SHIMANO 7 speed gears
PAS	1:1 intelligent pedal assistant system	Deraileur	SHIMANO RD-TX31 / Revo Shift
Controller	48V22A intelligent PAS, brushless	Handle bar support	Al alloy
Charger	100V-230V, 2 amps smart charger,Charge time:4-6 hours	Brake lever	Al alloy,cut-off when braking
		Chain	7 Speed chain
		Chain wheel/Brace	42 Teeth's AL-ALLOY
		Stem	AL-Alloy
Performance		Rear rack	
Max.speed	40 to 45 km/h(EU)	Saddle	thick keened soft seat
Range	About 40-60KMS	Seat post	folding
Max load	100KGS	Pedal	Bigger Size Al alloy and with reflector
Weight	N.W:27.0KGS, G.W:35.0KGS	F-wheel hub	Steel
		Options	front/rear lights
Dimension	1920x300x1070		
			



Brand: KIPRÉ - ELECTRIC BIKE		Model: KEV-TH-001	
Electric system		Main components	
Motor	brushless hub motor 36V500W	Frame	6061 Al alloy
		Tyres	26"x4.0(Kenda)
		Rim	Al alloy
		Front fork	Al alloy Dashpot(MOZO)
		Front brake	Disc Brake (C-Start)
Battery (DWP)	36V/13Ah Lithium battery,with electric protection circuit	Rear brake	Disc Brake (C-Start)
		Speed gears	SHIMANO 7 speed gears
		Derailleur	SHIMANO RD-TX31 / Revo Shift
PAS	1:1 intelligent pedal assistant system	Handle bar support	Al alloy
Controller	36V18A intelligent PAS, brushless	Brake lever	Al alloy,cut-off when braking
Charger	100V-230V, 2 amps smart charger,Charge time:4-6 hours	Chain	7 Speed chain
		Chain wheel/Brace	42 Teeth's AL-Alloy cover
		Stem	AL-Alloy
Performance		Rear rack	/
Max.speed	35to 40km/h(EU)	Saddle	thick keened soft seat
Range	About 40-50KMS	Seat post	Al-Alloy
Max load	100KGS	Pedal	Bigger Size Al alloy and with reflector
Weight	N.W:27.0KGS, G.W:35.0KGS	F-wheel hub	Steel
		Options	front led lights/ LCD display
Dimension	1920x300x1070		
<div><div><div>68</div></div></div> <div><div>\$990 USD</div><div>CIF/pc</div></div>			



Brand: KIPRÉ - ELECTRIC CITY BIKE		Model: KEV CITY SPACE(PLUS)	
Electric system		Main components	
Motor	brushless hub motor 36V250W(BAFANG)	Frame	6061 Al alloy
		Tyres	20"x4.0(KENDA)
		Rim	Al alloy
Display	LCD M3S(5 Speeds)	Front fork	Al alloy Dashpot
		Front brake	Disc Brake
Battery	48V/10.4Ah SAMSUNG Lithium battery ,	Rear brake	Disc Brake
		Speed gears	SHIMANO 7 speed gears
		Derailleur	SHIMANO RD-TX35
PAS	1:1 intelligent pedal assistant system ,	Handle bar support	Al alloy
Controller	48V14A intelligent PAS, brushless	Brake lever	Al alloy,cut-off when braking
		Chain	7 Speed chain
Charger	100V-230V, 2 amps smart charger,Charge time:4-6 hours	Chain wheel/Brace	Steel
		Stem	AL-Alloy
		Rear rack	/
Performance			
Max.speed	25 km/h(EU)	Saddle	thick keened soft seat (VELO)
Range	About 45-60KMS	Seat post	Al alloy
		Pedal	Plastic Folding
Max load	100KGS	F-wheel hub	Steel/AL-alloy
Weight	N.W:24.0KGS, G.W:28.0KGS	Options	front/rear lights(led)
Dimension	1030x450x760		
1 Container:20pcs			
			



Brand: KIPRÉ - ELECTRIC CITY BIKE		Model: KEV CITY SPACE NEW-26Pro	
Electric system		Main components	
Motor	brushless hub motor 36V250W	Frame	6061 Al alloy
		Tyres	26"x1.95(Kenda)
		Rim	Al alloy
		Front fork	Al alloy Dashpot
		Front brake	Disc Brake
Battery	36V/10Ah Lithium battery, with electric protection circuit	Rear brake	Disc Brake
		Speed gears	SHIMANO 7 speed gears
		Derailleur	SHIMANO RD-TX31 / Revo Shift
PAS	1:1 intelligent pedal assistant system	Handle bar support	Al alloy (PROMAX)
Controller	36V15A intelligent PAS, brushless	Brake lever	Al alloy, cut-off when braking(WUXING)
Charger	100V-230V, 2 amps smart charger, Charge time:4-6 hours	Chain	7 Speed chain
		Chain wheel/Brace	42 Teeth's AL-Alloy cover
		Stem	AL-Alloy
		Rear rack	/
Performance		Saddle	thick keened soft seat
Max. speed	25 km/h(EU) 33km/h(USA)	Seat post	Al-Alloy
Range	About 40-50KMS	Pedal	Al alloy and with reflector
Max load	100KGS	F-wheel hub	Steel
Weight		Options	LCD display
Dimension			
1 Container:20pcs			
