


# Monthly Budget 1

lecture 40, Lecture 41& Lecture 42

Bills	Jan-2016	Feb-2019	Mar-2020	Percentage
Rent ₹	1,000.00 ₹	1,003.00 ₹	1,000.00 ₹	3,003.00 58.96%
Phone	100.00	125.00	100.00	325.00 6.38%
Credit Card	140.00	200.00	175.00	515.00 10.11%
Food	300.00	275.00	350.00	925.00 18.16%
Candy	100.00	100.00	125.00	325.00 6.38%
Total ₹	1,640.00 ₹	1,703.00 ₹	1,750.00 ₹	5,093.00 100.00%

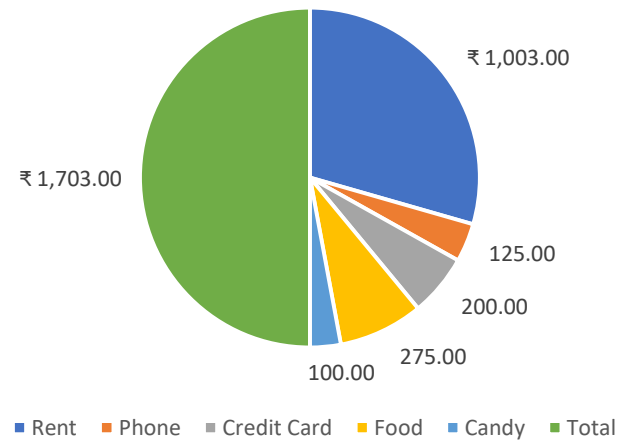
## Monthly Budget

Bills	Jan-2019	Feb-2019	Mar-2019	Total	Percentage
Rent ₹	1,000.00 ₹	1,003.00 ₹	1,000.00 ₹	3,003.00	58.96%
Phone	100.00	125.00	100.00	325.00	6.38%
Credit Card	140.00	200.00	175.00	515.00	10.112%
Food	300.00	275.00	350.00	925.00	18.16%
Candy	100.00	100.00	125.00	325.00	6.38%
Total ₹	1,640.00 ₹	1,703.00 ₹	1,750.00 ₹	5,093.00	100.00%

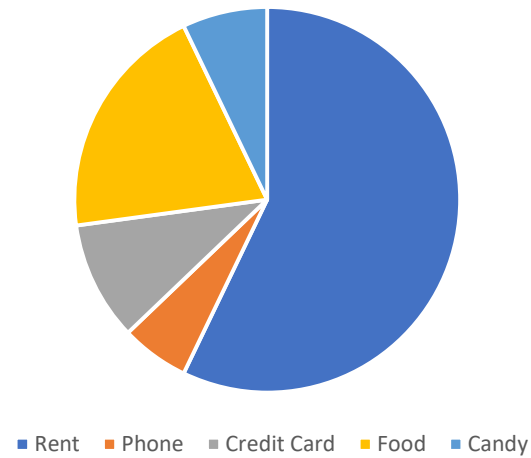


Lecture 47 - In this lecture we have learnt about how to insert image into our worksheet..

Feb-2019



Mar-2019



Lecture 56  
Column Pie chart

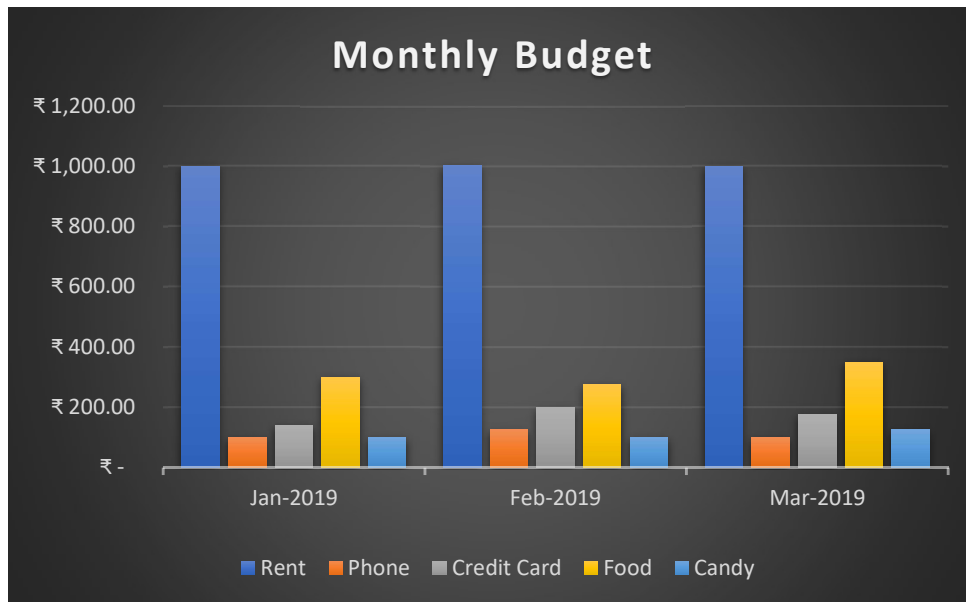
Here we have added a currency symbol to the numbers..

Here we have converted decimal value to the percentage..

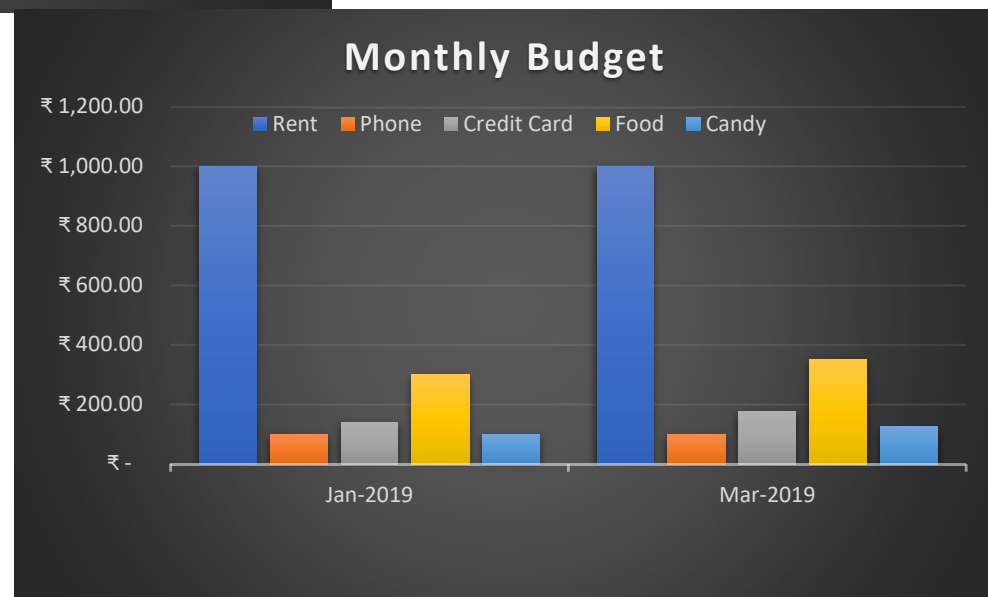
Here we also have applied the Excel's format painter..

lecture 40, Lecture 41& Lecture 42

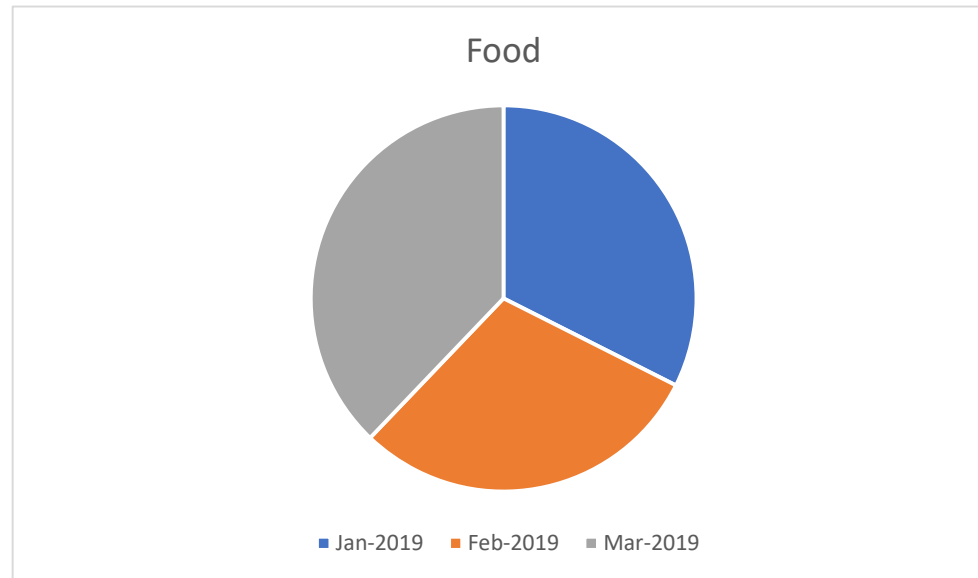
Lecture 43	Here we have learnt how to use cell styles in formatting data..
Lecture 44	Here we have learnt how to use Merge&Center feature of Excel..
Lecture 45	Here we have learnt how to use conditional formatting..
Lecture 46	Here we have learnt how to edit excel conditional formatting..



Lecture 51



Lecture 54



Lecture 56

Row Pie chart

Make money

Online work

Spend money

Blogging

Job

Health

Make Money

- Online Work

Spend Money

- BILLS
- EDUCATION
- HEALTH

Track Money

- I Don't know

Lecture 53.

