

# Credit Card Transaction Report

Total Revenue  
56.5M

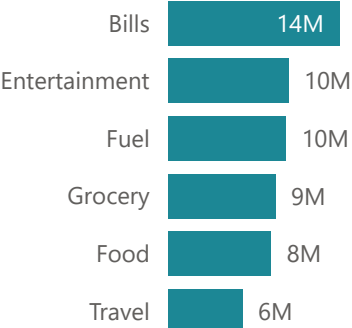
Total Interest  
8.0M

Transaction  
Amount  
45.5M

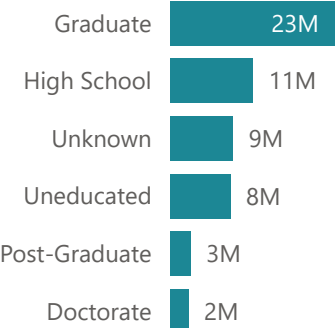
Transaction  
Count  
667.2K

card_category	Sum of Revenue	Sum of total_trans_amt	Sum of interest_earned
Blue	47188612	37840749	6614173
Silver	5659109	4647596	821923
Gold	2533682	2091362	384755
Platinum	1135608	953314	161629
Total	56517011	45533021	7982480

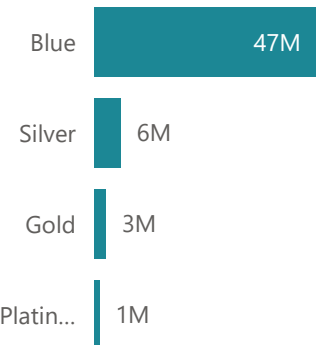
## Revenue by Expenditure Type



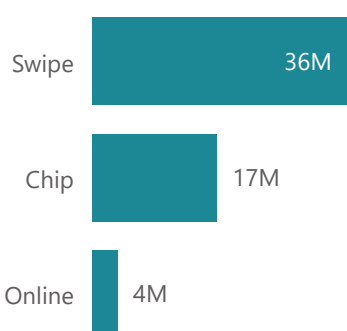
## Revenue by Education Level




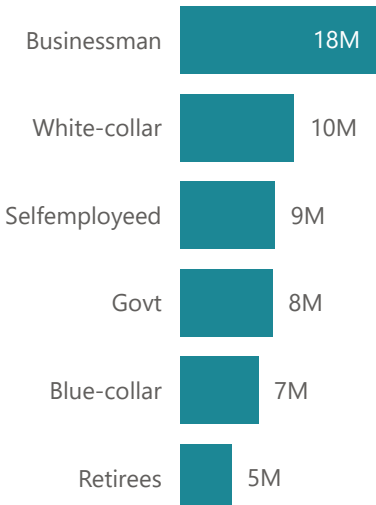
## Revenue by Card Category



## Revenue by Use Chip



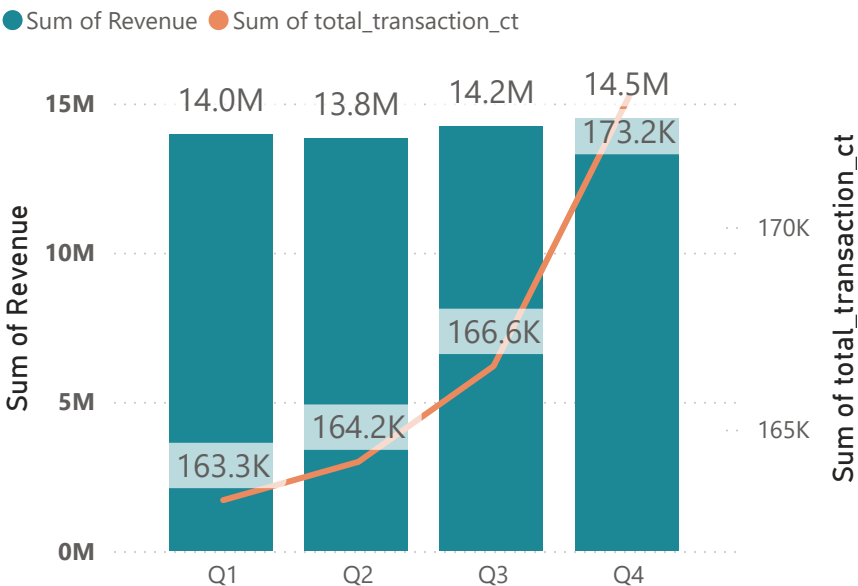
## Revenue by Job Type



## Week Start Date

All

## QTR Revenue and Total Transaction Count



# Credit Card Customer Report

Total Revenue

56.5M

Total Interest

8.0M

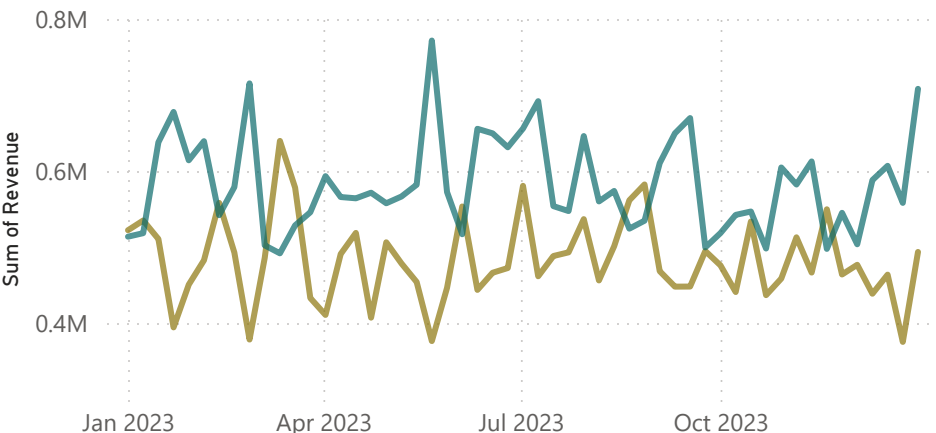
Income

587.6M

CSS

3.19

Revenue by Week



Q4

Q3

Q2

Q1

Week Start Date

All



Gold

Silver

Blue

Platinum

Swipe

Online

Chip

M

31M

F

Revenue by Age Group

40-50

11M

14M

50-60

9M

10M

30-40

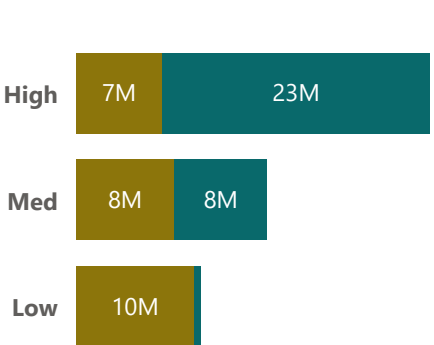
4M

6M

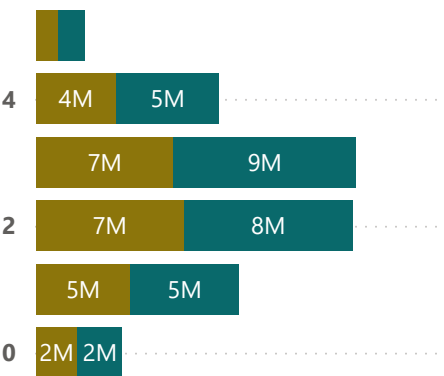
60+

20-30

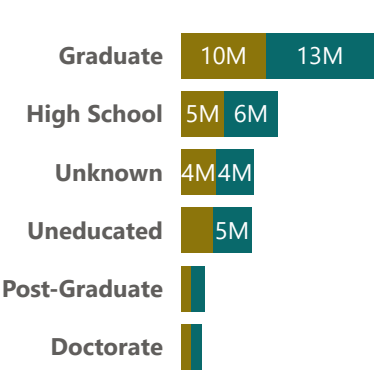
Revenue by Income Group




Revenue by Dependent



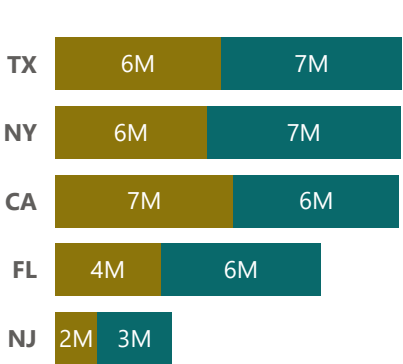
Revenue by Education



Revenue by Marital Status



Top 5 States



customer_job	Sum of Revenue	Sum of interest_earned
Blue-collar	7040606	967751
Businessman	17697472	2584604
Govt	8335534	1182231
Retirees	4617448	641692
Selfemployed	8542826	1141510
Total	56517011	7982480