

Bank Loan Dashboard

Select Measure
Total Loan Applications

Purpose
All

Verification Status
All

Grade
All

Total Loan Applications
38,6K

Total Funded Amount
\$435,8M

Total Amount Received
\$473,1M

Avg. Interest Rate
12,05%


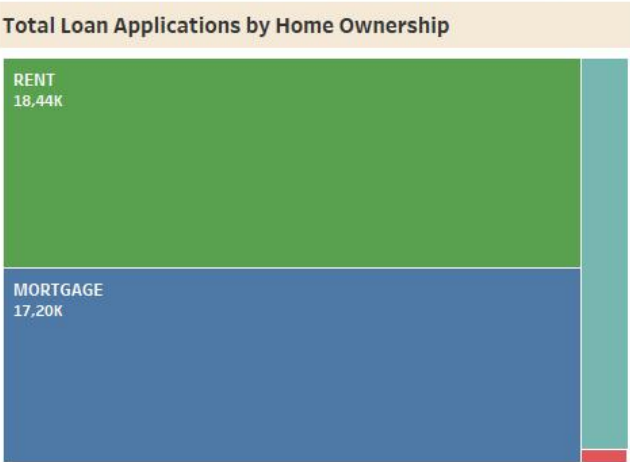
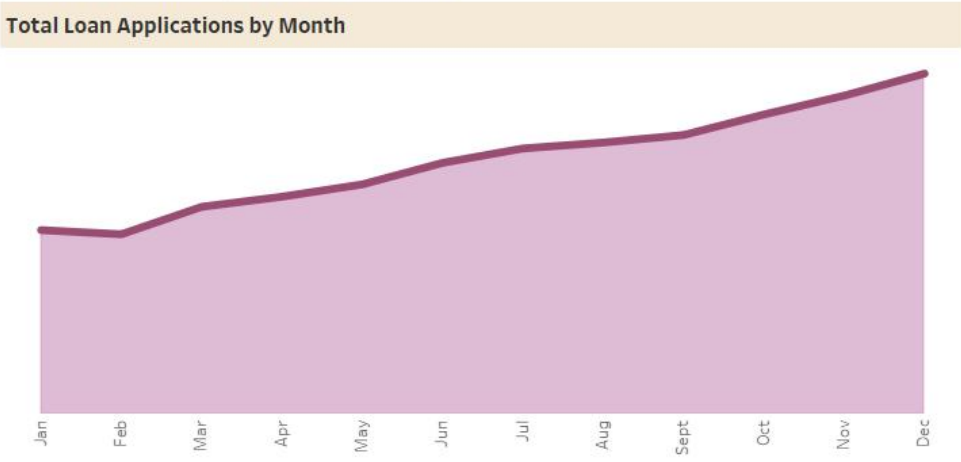
Avg. Debt to Interest
13,33%

Total Loan Applications by Employee Length

10+ years	8,9K
< 1 year	4,6K
2 years	4,4K
3 years	4,1K
4 years	3,4K
5 years	3,3K
1 year	3,2K
6 years	2,2K
7 years	1,8K
8 years	1,5K
9 years	1,3K

Total Loan Applications by State

© 2024 Mapbox © OpenStreetMap



Bank Loan Dashboard

Select Measure
Total Funded Amount

Purpose
All

Verification Status
All

Grade
All

Total Loan Applications
38,6K

Total Funded Amount
\$435,8M

Total Amount Received
\$473,1M

Avg. Interest Rate
12,05%

Avg. Debt to Interest
13,33%

Total Funded Amount by Employee Length

Total Funded Amount by State

10+ years116.116,0K

2 years44.968,0K

< 1 year44.210,6K

3 years43.937,9K

4 years37.600,4K

5 years36.973,6K

1 year32.883,1K

6 years25.612,7K

7 years20.811,7K

8 years17.559,0K

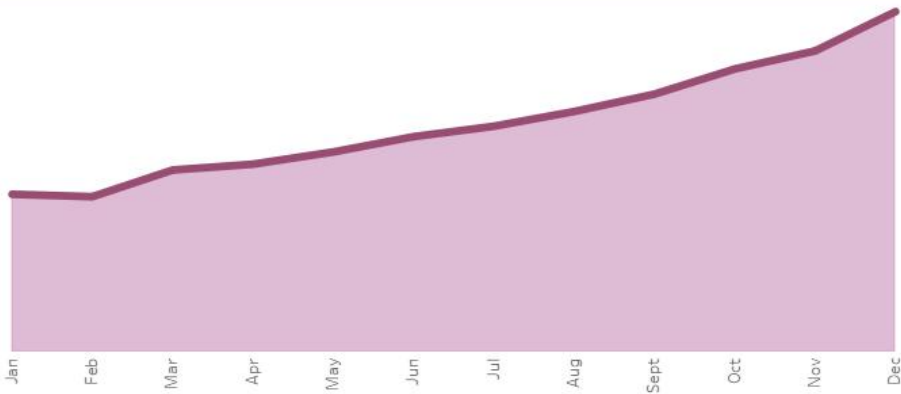
9 years15.084,2K

United States

Mexico

© 2024 Mapbox © OpenStreetMap

Total Funded Amount by Month



Total Funded Amount by Home Ownership



Total Funded Amount by Purpose



Bank Loan Dashboard

Select Measure
Total Amount Received

Purpose
All

Verification Status
All

Grade
All

Total Loan Applications
38,6K

Total Funded Amount
\$435,8M

Total Amount Received
\$473,1M

Avg. Interest Rate
12,05%

Avg. Debt to Interest
13,33%

Total Amount Received by Employee Length

10+ years125.871,6K

2 years49.207,0K

3 years47.551,8K

< 1 year47.545,0K

4 years40.964,9K

5 years40.397,6K

1 year35.498,3K

6 years27.908,7K

7 years22.584,1K

8 years19.025,8K

9 years16.516,2K

Total Amount Received by State

© 2024 Mapbox © OpenStreetMap

Total Amount Received by Month

Month	Amount (M)
Jan	23.8
Feb	23.8
Mar	24.5
Apr	24.5
May	25.0
Jun	25.5
Jul	26.0
Aug	26.5
Sept	26.5
Oct	27.5
Nov	27.5
Dec	28.5

Total Amount Received by Home Ownership

Home Ownership	Amount (K)
MORTGAGE	238.474,44K
RENT	201.823,06K

Total Amount Received by Purpose

Purpose	Amount (K)
Debt consolidation	253.801,9K
credit card	65.214,1K
home improvement	36.380,9K
other	33.289,7K
small business	23.814,8K
major purchase	18.676,9K
car	11.324,9K
wedding	10.266,9K
medical	5.851,4K
house	5.185,5K
moving	3.999,9K
educational	2.248,4K
vacation	2.116,7K
renewable_energy	898,9K