

APPLICATION FOR UNITED STATES LETTERS PATENT

Title: INVENTION TITLE

Attorney

I. M. Sosmart
100 Massachussets Ave. Suite 100
Boston, MA 02125
617-234-5678
MA-123456789

Assignee

Jim Smith
100 Main St.
Boston, MA 02121
617-333-1212

INVENTORS

Inventor	Address	Phone Number
John Adams	123 Mass Ave. Unit 20 Philadelphia, PA 02121	546-222-1212
John Adams Quincy	412 Umbrella Ave., Apt 4 Boston, MA 02123	343-232-3434
Thomas Jefferson	100 Seaport Ave. Seattle, WA 94343	234-434-5454

INVENTION TITLE

Contents

Contents	1
Background	1
Field of the Invention	2
Objects of the Invention	2
Brief Summary of the Invention	3
Brief Description of the Drawings	3
Detailed Description of the Invention	5
Detailed Description of the Preferred Embodiments	5
Claims	7
Abstract	7

BACKGROUND

[0001] Fusce mauris. Vestibulum luctus nibh at lectus. Sed bibendum, nulla a faucibus semper, leo velit ultricies tellus, ac venenatis arcu wisi vel nisl. Vestibulum diam. Aliquam pellentesque, augue quis sagittis posuere, turpis lacus congue quam, in hendrerit risus eros eget felis. Maecenas eget erat in sapien mattis porttitor. Vestibulum porttitor. Nulla facilisi. Sed a turpis eu lacus commodo facilisis. Morbi fringilla, wisi in dignissim interdum, justo lectus sagittis dui, et vehicula libero dui cursus dui. Mauris tempor ligula sed lacus. Duis

cursus enim ut augue. Cras ac magna. Cras nulla. Nulla egestas. Curabitur a leo. Quisque egestas wisi eget nunc. Nam feugiat lacus vel est. Curabitur consectetur.

[0002] Nullam eleifend justo in nisl. In hac habitasse platea dictumst. Morbi nonummy. Aliquam ut felis. In velit leo, dictum vitae, posuere id, vulputate nec, ante. Maecenas vitae pede nec dui dignissim suscipit. Morbi magna. Vestibulum id purus eget velit laoreet laoreet. Praesent sed leo vel nibh convallis blandit. Ut rutrum. Donec nibh. Donec interdum. Fusce sed pede sit amet elit rhoncus ultrices. Nullam at enim vitae pede vehicula iaculis.

FIELD OF THE INVENTION

[0003] Lorem ipsum dolor sit amet, consectetur adipiscing elit. Ut purus elit, vestibulum ut, placerat ac, adipiscing vitae, felis. Curabitur dictum gravida mauris. Nam arcu libero, nonummy eget, consectetur id, vulputate a, magna. Donec vehicula augue eu neque. Pellentesque habitant morbi tristique senectus et netus et malesuada fames ac turpis egestas. Mauris ut leo. Cras viverra metus rhoncus sem. Nulla et lectus vestibulum urna fringilla ultrices. Phasellus eu tellus sit amet tortor gravida placerat. Integer sapien est, iaculis in, pretium quis, viverra ac, nunc. Praesent eget sem vel leo ultrices bibendum. Aenean faucibus. Morbi dolor nulla, malesuada eu, pulvinar at, mollis ac, nulla. Curabitur auctor semper nulla. Donec varius orci eget risus. Duis nibh mi, congue eu, accumsan eleifend, sagittis quis, diam. Duis eget orci sit amet orci dignissim rutrum.

OBJECTS OF THE INVENTION

[0004] It is an object of this invention to ... Note that the objects should match the things that are needed as described in the last section. Do not describe the invention here,

just the problems that will be solved or the utility of the invention.

BRIEF SUMMARY OF THE INVENTION

[0005] The invention accordingly comprises the several steps and the relation of one or more of such steps with respect to each of the others, and the apparatus embodying features of construction, combinations of elements and arrangement of parts that are adapted to affect such steps, all is exemplified in the following detailed disclosure, and the scope of the invention will be indicated in the claims.

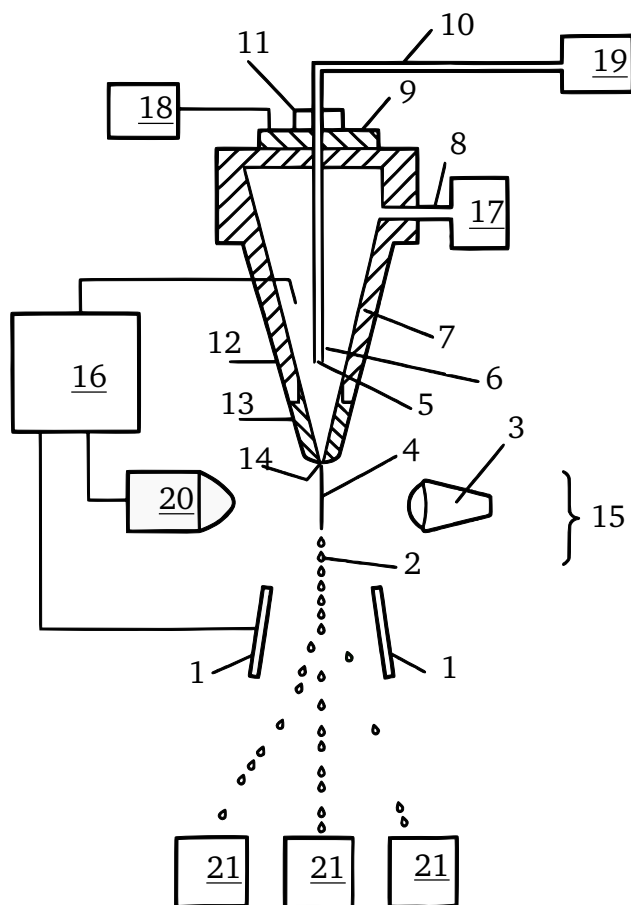
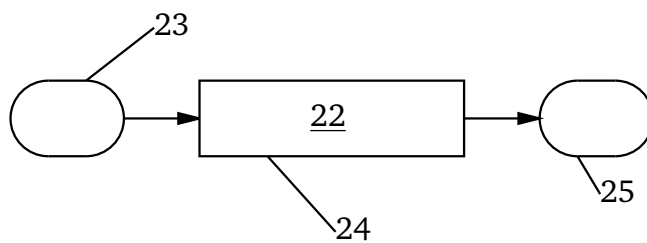
BRIEF DESCRIPTION OF THE DRAWINGS

A clear understanding of the key features of the invention summarized above may be had by reference to the appended drawings, which illustrate the method and system of the invention, although it will be understood that such drawings depict preferred embodiments of the invention and, therefore, are not to be considered as limiting its scope with regard to other embodiments which the invention is capable of contemplating. Accordingly:

FIG. 1 is a two-phase fluid separation funnel according to various embodiments of the invention, which is related to **FIG. 3**

FIG. 2 is a PID flowchart according to various embodiments of the invention.

FIG. 3 is a wall bracket mount according to various embodiments of the invention.

**FIG. 1****FIG. 2**

DETAILED DESCRIPTION OF THE INVENTION

[0006] Morbi luctus, wisi viverra faucibus pretium, nibh est placerat odio, nec commodo wisi enim eget quam. Quisque libero justo, consectetur a, feugiat vitae, porttitor eu, libero. Suspendisse sed mauris vitae elit sollicitudin malesuada. Maecenas ultricies eros sit amet ante. Ut venenatis velit. Maecenas sed mi eget dui varius euismod. Phasellus aliquet volutpat odio. Vestibulum ante ipsum primis in faucibus orci luctus et ultrices posuere cubilia Curae; Pellentesque sit amet pede ac sem eleifend consectetur. Nullam elementum, urna vel imperdiet sodales, elit ipsum pharetra ligula, ac pretium ante justo a nulla. Curabitur tristique arcu eu metus. Vestibulum lectus. Proin mauris. Proin eu nunc eu urna hendrerit faucibus. Aliquam auctor, pede consequat laoreet varius, eros tellus scelerisque quam, pellentesque hendrerit ipsum dolor sed augue. Nulla nec lacus.

[0007] Suspendisse vitae elit. Aliquam arcu neque, ornare in, ullamcorper quis, commodo eu, libero. Fusce sagittis erat at erat tristique mollis. Maecenas sapien libero, molestie et, lobortis in, sodales eget, dui. Morbi ultrices rutrum lorem. Nam elementum ullamcorper leo. Morbi dui. Aliquam sagittis. Nunc placerat. Pellentesque tristique sodales est. Maecenas imperdiet lacinia velit. Cras non urna. Morbi eros pede, suscipit ac, varius vel, egestas non, eros. Praesent malesuada, diam id pretium elementum, eros sem dictum tortor, vel consectetur odio sem sed wisi.

DETAILED DESCRIPTION OF THE PREFERRED EMBODIMENTS

[0008] The details of the invention go here. I will use this area to make reference to the drawings so you can see how it's done.

[0009] The arrangement in **FIG. 1** shows an exemplary arrangement of a preferred embodiment. Here we have **1 2 3 4** through **21**.

[0010] Finally, the arrangement in **FIG. 2** shows another preferred embodiment. In this figure are **22 23** through **25**.

[0011] The arrangement in **FIG. 3** shows an exemplary arrangement of a preferred embodiment. Here we have **26 27 28 29 30** through **34**.

[0012] I can put things in the margin of the application in draft mode like this:

What is claimed is:

1. This is an independent claim.
2. The method of claim 1 further comprising. . .
3. There is much more to say.

ABSTRACT

This is the abstract.

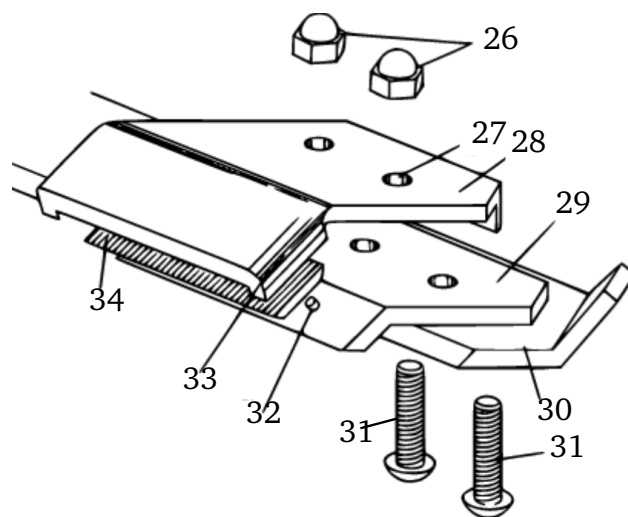


FIG. 3