


# Cost-Effectiveness Analysis of Employee Payroll Scheme



Total Employees

177

Lowest Salary

5,000,000

Highest Salary

14,500,000

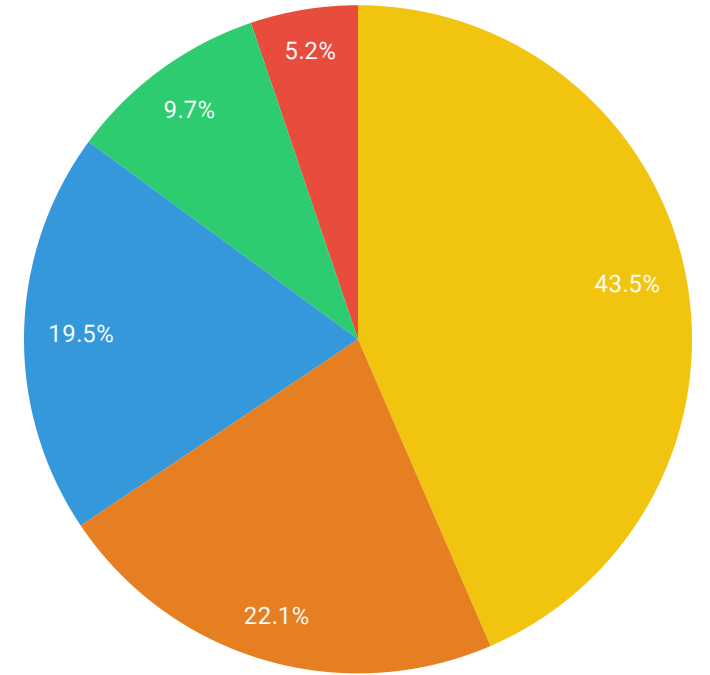
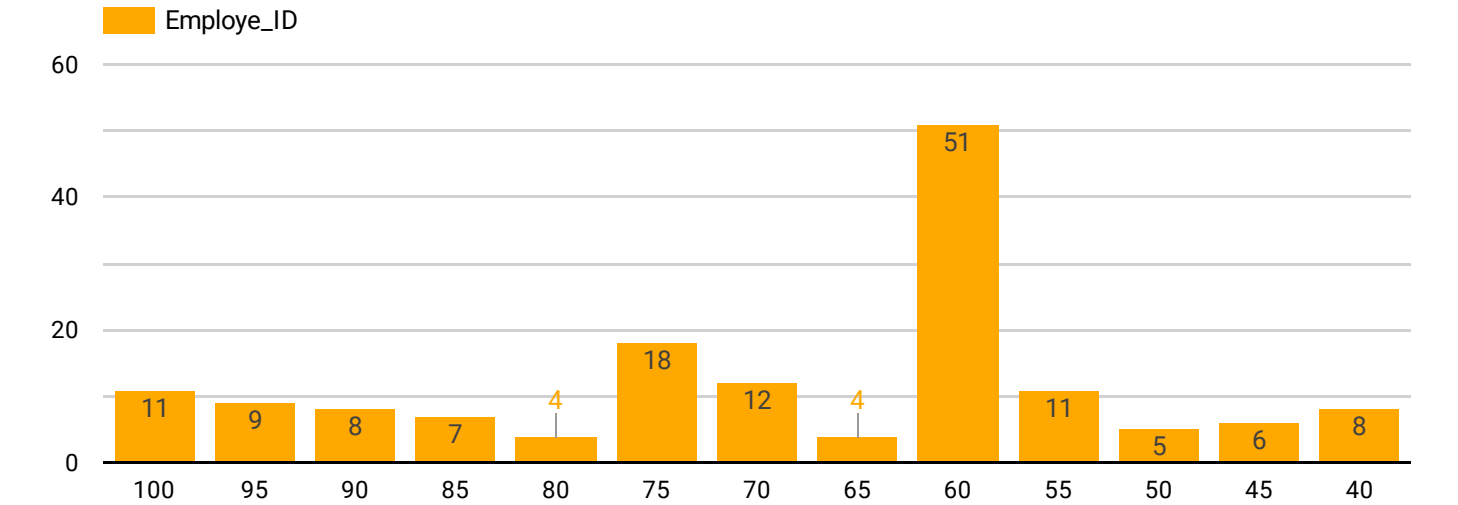
## Active Employee by Effectiveness Score

## Score Control

Effectiveness\_Score

▼

## Score Description



## Active Employee List

	Employee_ID ▲	Salary_per_Ho...	Salary_per_Month	Total_Hours_Worked	Effectiveness_Score
1.	1	59524	7500000	375	60
2.	8	103175	13000000	155	55
3.	9	107143	13500000	1674	50
4.	10	71429	9000000	2089	70
5.	13	75397	9500000	2627	75
6.	14	47619	6000000	2152	60
7.	15	47619	6000000	1521	60
8.	17	111111	14000000	289	45