

Computer Hardware Company Sales Data Analytics



46.73%

Average Profit Margin

23.34%

Average Pre-Invoice Discount

\$1.03bn

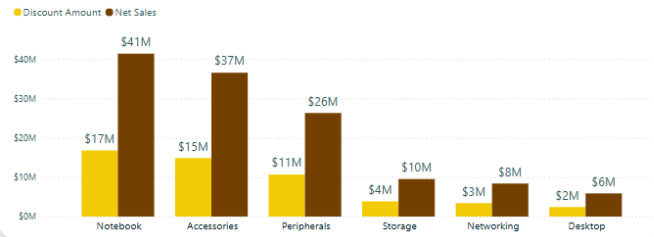
Gross Profit

\$517.20M

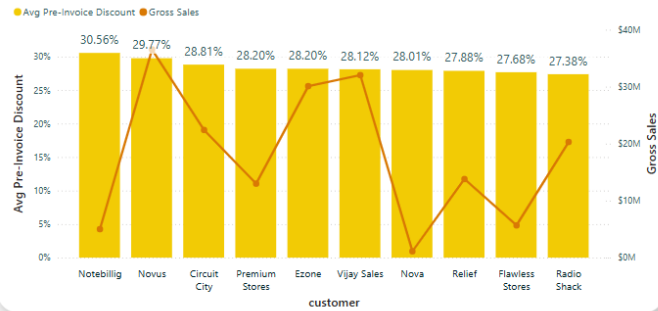
Discounts Given

product	Gross Profit	Avg Profit Margin
AQ BZ Compact	\$31.55M	46.76%
AQ BZ Allin1	\$31.46M	46.39%
AQ BZ Gen Y	\$30.33M	46.57%
AQ BZ Gen Z	\$29.44M	46.67%
AQ Maxima	\$28.84M	46.73%
AQ Lite	\$28.72M	46.27%
AQ Wi Power Dx2	\$27.34M	47.01%
AQ Electron 5 3600 Desktop Processor	\$26.82M	47.24%
Total	\$1,025.31M	46.73%

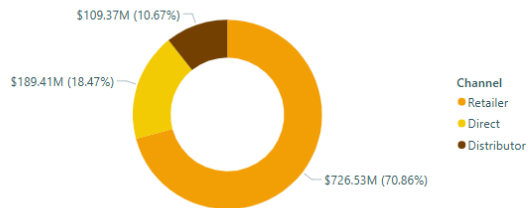
Net Sales and Discount by Product Segment



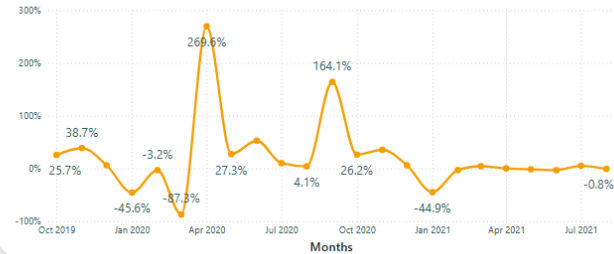
Top Customers receiving high average discount



Gross Profit by Channels



Sales Month-over-Month Change %



Gross Profit over Months



Sales Volume and Quarterly Change %

