



Credit Card Transaction Report



Week_Start_Date

All

Revenue

55M

Total Interest

7.84...

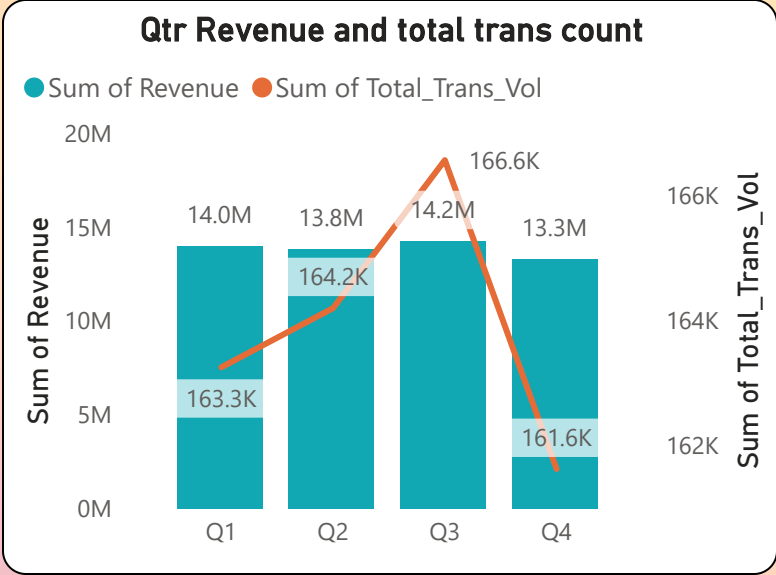
Amount

45M

Revenue

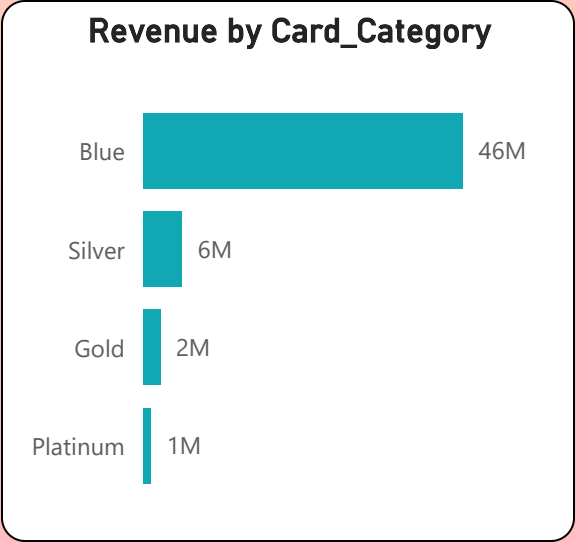
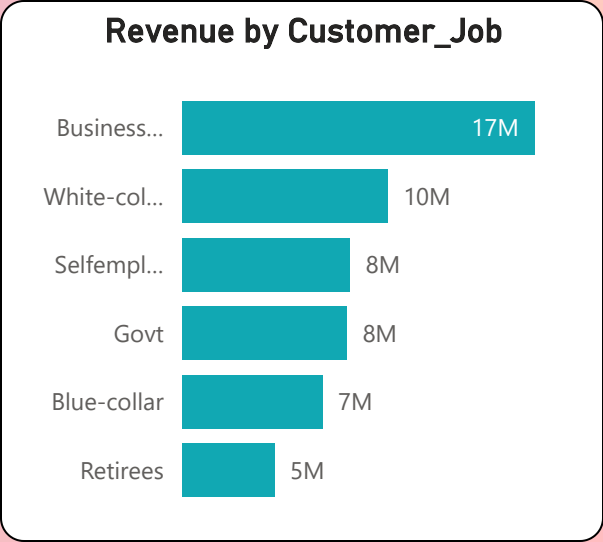
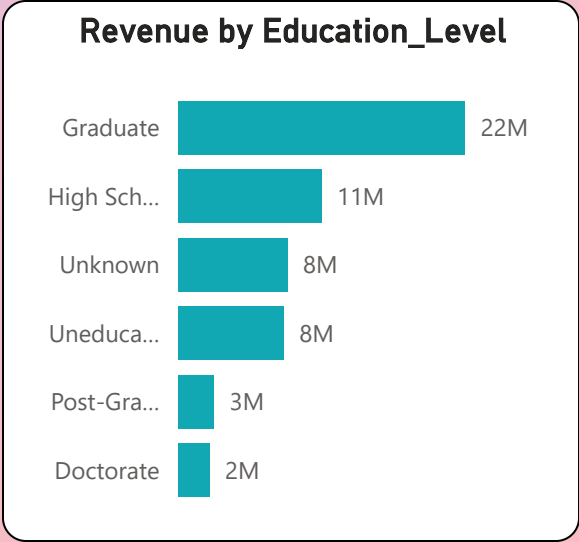
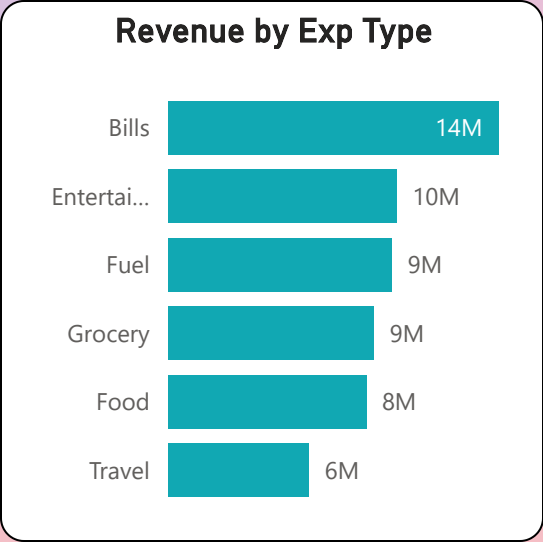
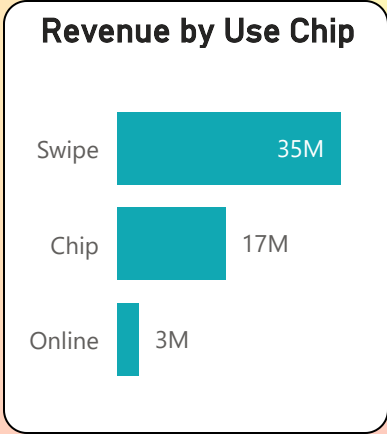
656K

Card_Category	Sum of Revenue	Sum of Total_Trans_Amt	Sum of Interest_Earned
Blue	4,61,39,397.74	36957875	64,95,887.74
Silver	55,86,332.28	4586746	8,12,081.28
Gold	24,54,072.16	2024078	3,73,784.16
Platinum	11,35,608.05	953314	1,61,629.05
Total	5,53,15,410.23	44522013	78,43,382.23



F M

Low Med High



Credit Card Customer Report

Q4

Q3

Q2

Q1

Week_Start_Date

All

Revenue

55M

Total Interest

8M

Income

576M

CSS

3.19

M

30.22M

F

25.09M

Silver

Blue

Gold

Platinum

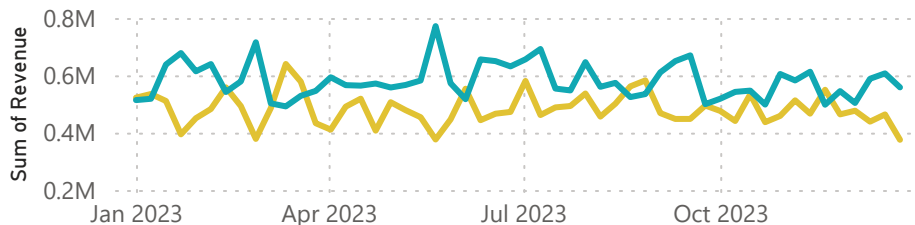
Swipe

Online

Chip

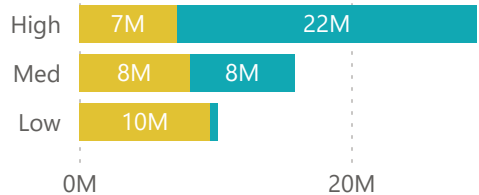
Sum of Revenue by Year, Month, Day and Gender

Gender ● F ● M



Revenue by Incomegroup

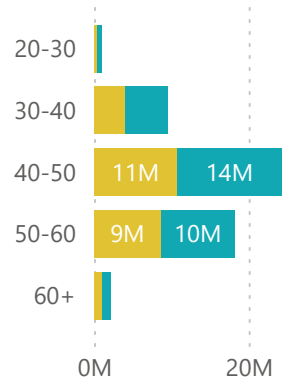
Gender ● F ● M



Customer_Job	Sum of Revenue	Sum of Income	Sum of Interest_Earr
Blue-collar	69,04,278.57	72262158	9,52,800
Businessman	1,73,87,832.31	186959919	25,39,390
Govt	81,11,701.37	88773989	11,60,016
Retirees	45,35,184.24	48675030	6,30,359
Total	5,53,15,410.23	575914439	78,43,382.

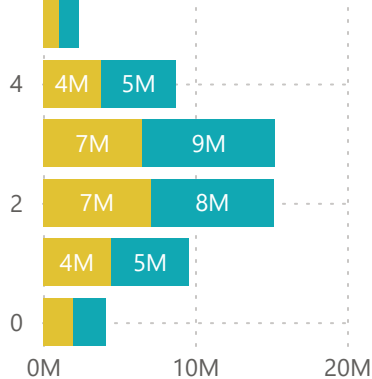
Revenue by Agegroup

Ge... ● F ● M



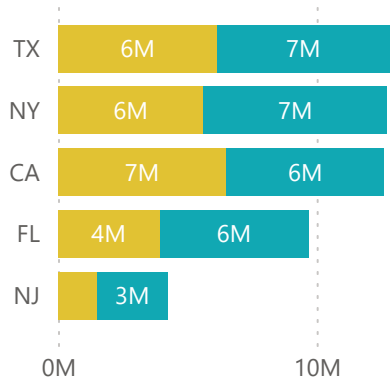
Revenue by Dependant

Ge... ● F ● M



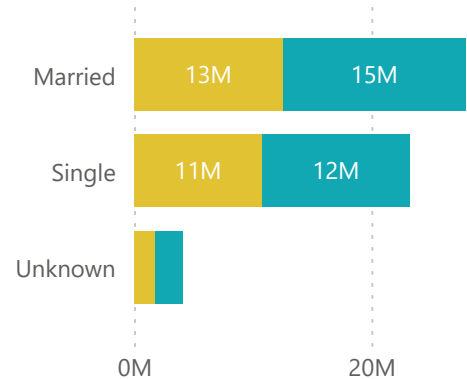
Top 5 States

Gender ● F ● M



Revenue by Exp Type

Gender ● F ● M



Revenue by Education

Gender ● F ● M

