

Revenue Forecasting Dashboard: Unlocking Business Potential

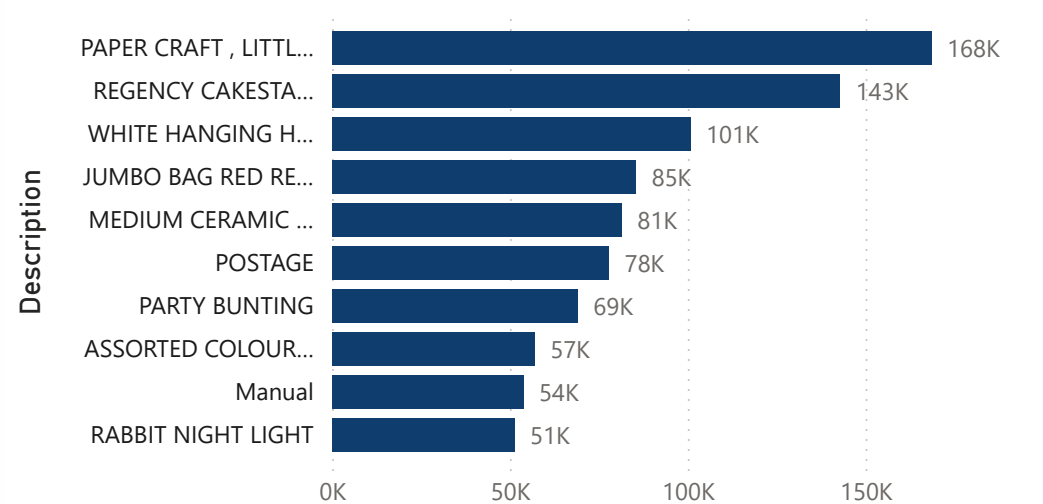
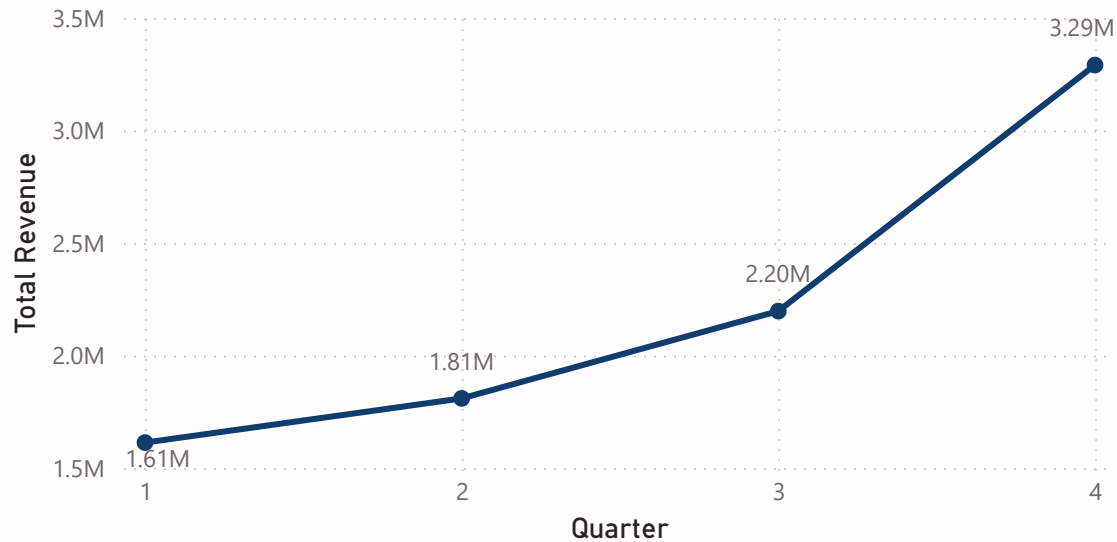
Total Revenue

Quarter Revenue Trends

Top 10 Products by Revenue

\$8.91M

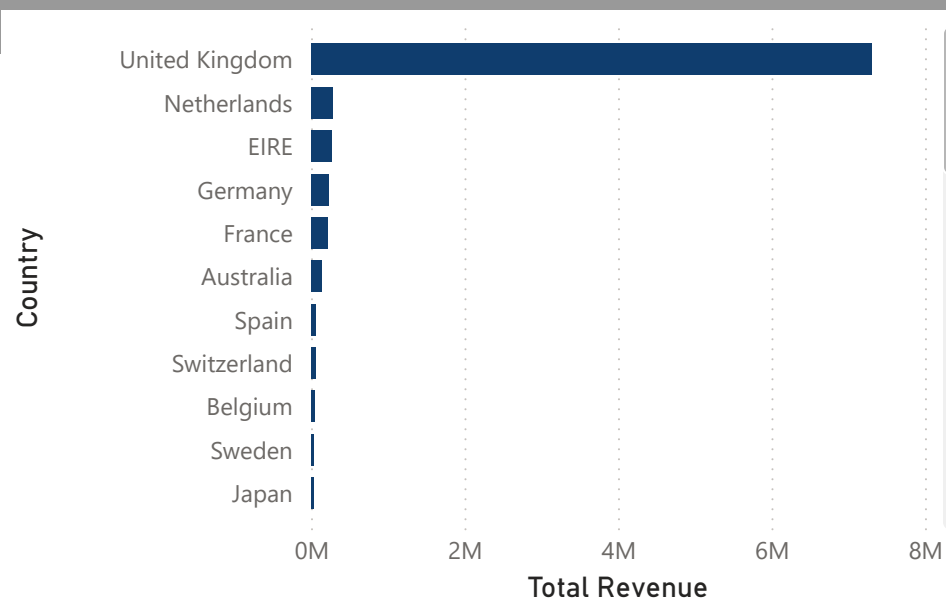
Sum of Revenue



Top 10 Stock Performance

StockCode	Description	Sum of Quantity	Sum of Revenue
POST	POSTAGE	\$3,120	\$77,804
M	Manual	\$7,179	\$53,774
22423	REGENCY CAKESTAND 3 TIER	\$12,412	\$142,777
47566	PARTY BUNTING	\$15,295	\$69,057
23084	RABBIT NIGHT LIGHT	\$27,202	\$51,240
84879	ASSORTED COLOUR BIRD ORNAMENT	\$35,362	\$56,902
85123A	WHITE HANGING HEART T-LIGHT HOLDER	\$36,725	\$100,721
85099B	JUMBO BAG RED RETROSPOT	\$46,181	\$85,398
23166	MEDIUM CERAMIC TOP STORAGE JAR	\$77,916	\$81,413
23843	PAPER CRAFT , LITTLE BIRDIE	\$80,995	\$168,470
Total		\$342,387	\$887,556

Revenue by Country



Total Revenue

Select Year

2010

2011

Select Country

Aust...

Aust...

Bah...

Belg...

Brazil

Can...

Cha...

Cyp...

Cze...

Select Quarter

1

2

3

4